



TOWN COLLECTION





Introducing the Grand View and Mountain View Collections

Surrounded by nature in the premier location of Milton, Panorama's Grand View and Mountain View Townhome Collections boast stunning views of the Niagara Escarpment.

The Grand View Collection consists of 3-storey towns with an added private rooftop deck, providing beautiful panoramic views of the escarpment. The Mountain View Collection offers 2-storey rear lane towns facing the escarpment to appreciate the picturesque and iconic landmark.

Enjoy Milton's Panoramic backyard and experience this magnificent landscape from your door.



Contemporary living in the heart of nature



A community designed for families.

As a builder, we at Royalpark understand the difficult challenges buyers face in today's market. Too often, families need to make the trade-off between square footage and the quality of their community.

We knew with Panorama, we wanted to make a product that really spoke to our owners; and as a result, we designed the terra series with two goals in mind; We wanted to create a family-friendly community with beautiful curb appeal, and we wanted to maximize the square footage and lifestyle that our families could get out of each of their homes.

As a result of our insistence on achieving our goal, we designed the townhomes in the Terra Series with a Rear Lane planning concept. Rear lane refers to the townhome's garage and is accessible from the back of the house (through a rear lane) rather than the front.

What's the result of choosing the Rear Lane design? With no driveways or garages visible from the front of the home, the visual flow of the architecture remains unbroken! As a result, streetscapes are uncluttered, and the community is more pleasant to live, walk, and live in. Additionally, with rear lane designs, families enjoy excellent floor plan layouts, best-in-the-market square footage and the most "home for-their-dollar.".





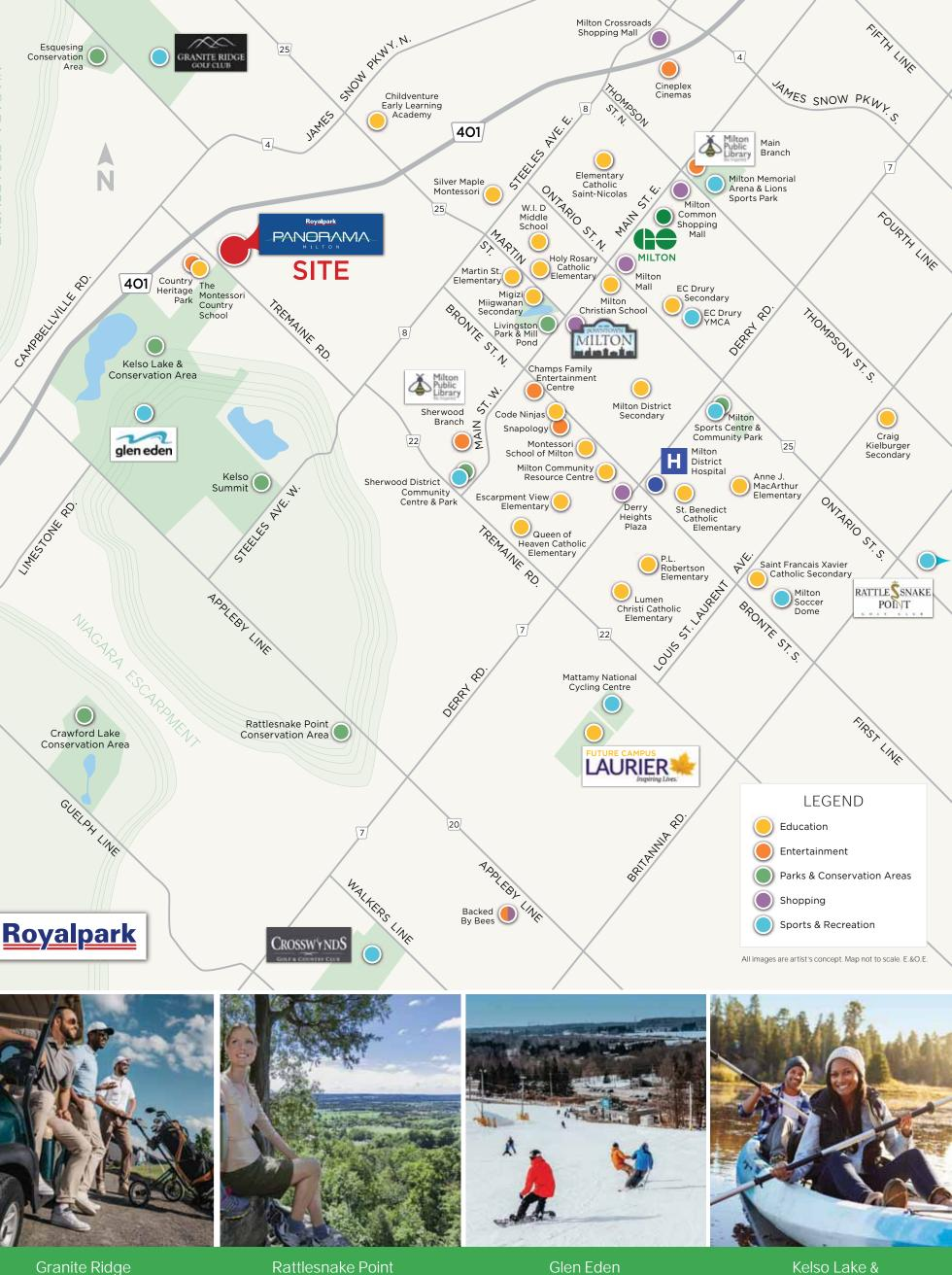


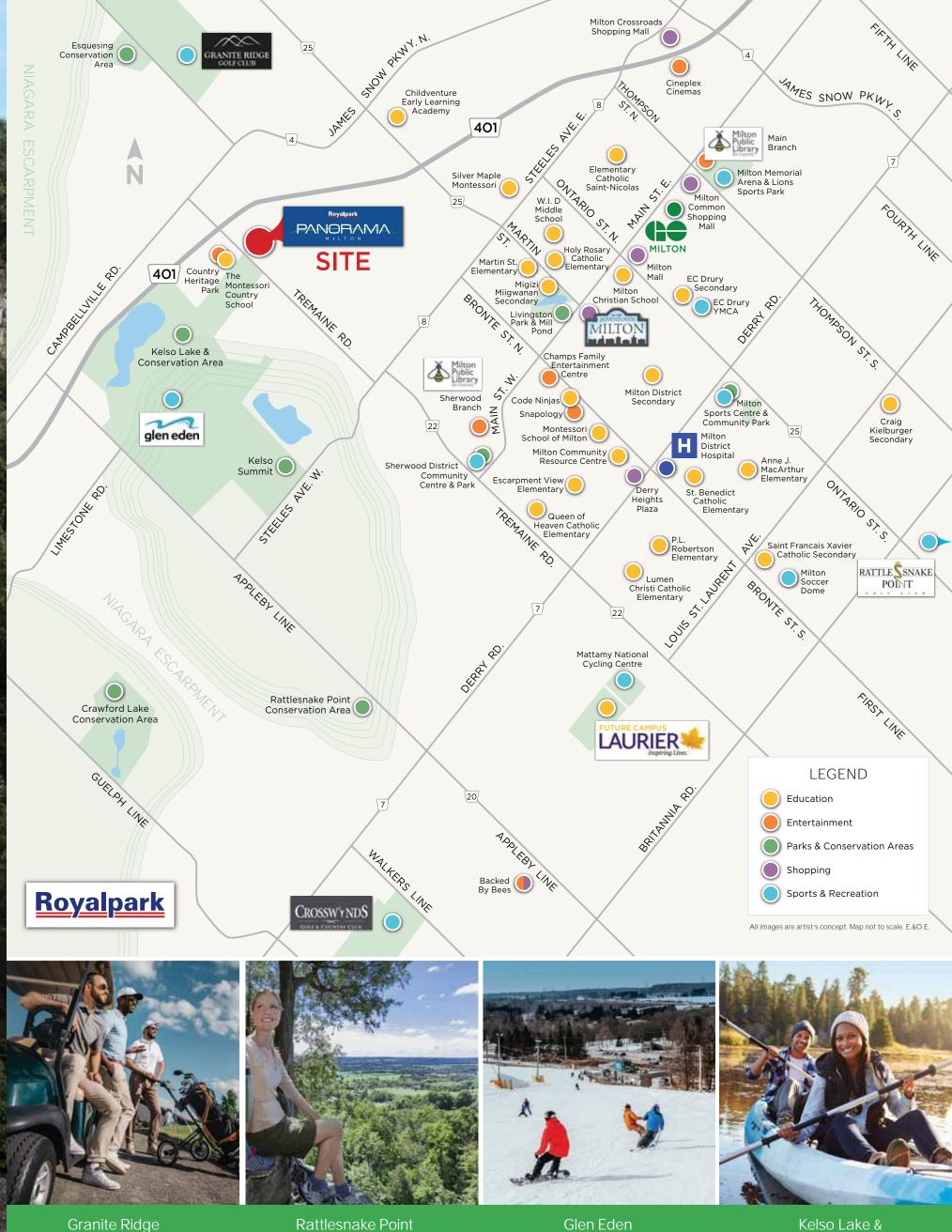
Explore it all in your backyard.

A perfect environment for performance in all areas of life. Whether it's work-life with convenient commuting, education in various schools, or your active lifestyle, Panorama Milton allows you to perform at your best at all levels.

Experience the panoramic background of Milton with the escarpment as your backdrop and Kelso Lake minutes from your home.







Golf Club

Conservation Area

Ski Resort

Conservation Area



The Grand View Collection

PANORAMIC NATURE VIEWS

PRIVATE ROOFTOP PATIO

SECOND FLOOR BALCONIES

UP TO 4-BEDROOMS

FLOOR PLAN LAYOUT OPTIONS

The Grand View Collection offers a diverse range of layouts choices to tailor your home to your lifestyle. Choose from two, three, and four bedroom layouts, as well as dual entry options to meet all of your needs. Each of our Grand View homes offers a private rooftop patio and second floor balcony so that you can enjoy panoramic nature views.





The MountainView Collection

ESCARPMENT VIEWS

OPTIONAL DUAL-ENTRY

TANDEM & TWO CAR GARAGES

2 STOREY TOWNS

OPTIONAL CHEF'S KITCHEN


The Mountain View Collection is tailor-made to fit your lifestyle, with optional dual entry, a choice between tandem and two-car garages, interior floorplan designs of up to 5 bedrooms and an optional chef-inspired kitchen. Take in the escarpment views from the front of these two-storey towns.

The Mountain View Collection


MR

Main Kitchen





H-







TERRA SERIES





BLOCK 11 & 17

Image: Constrained state stat









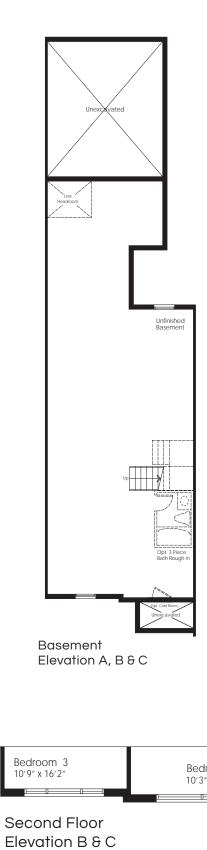
Royalpark

Mountain View 1 2,805 sq. ft.





Mountain View 1 2,805 SQ. FT.



Living / Dining 14'2" (11'1") x 22'6"
Main Floor Elevation B & C





Elevation A

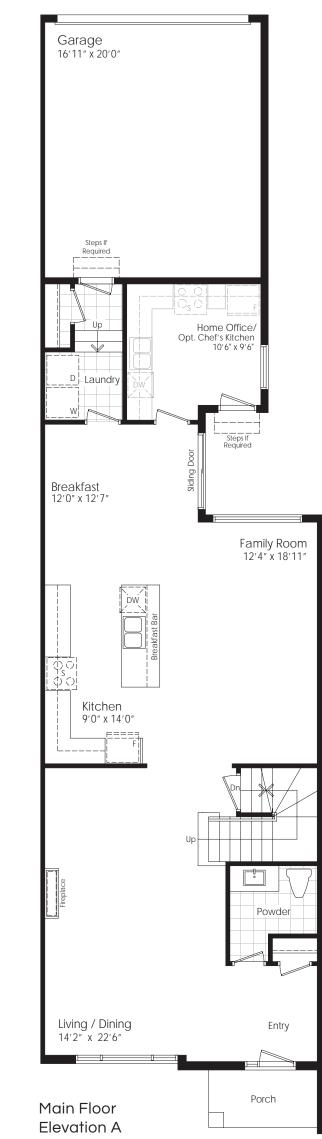
Royalpark

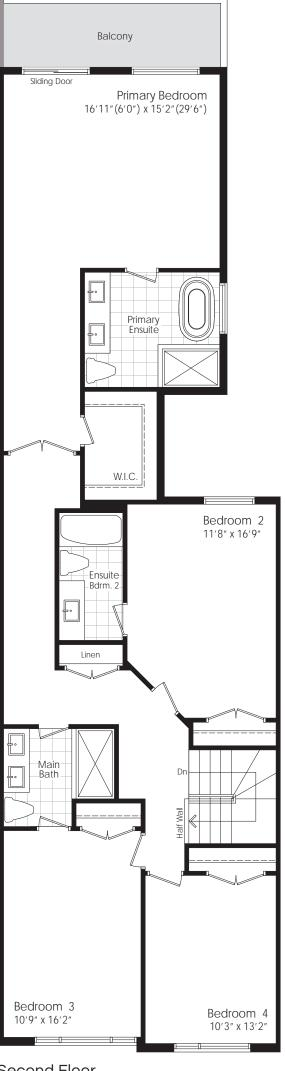
TERRA SERIES

Ξ









Second Floor Elevation A



tion process. The measurements adhere to the rules and regulations of the TARION Warranty Corporation's official method for the calcula floor area. Materials, specifications and floor plans are subject to change without notice. All house renderings are artist's concept only. Actual usable floor space may vary from the stated floor area. All options shown are upgrades. E.&O.E. Sept 2022 MV-1

Mountain View 2 2,820 sq. ft.

2 22 Elevation A

TERRA SERIES

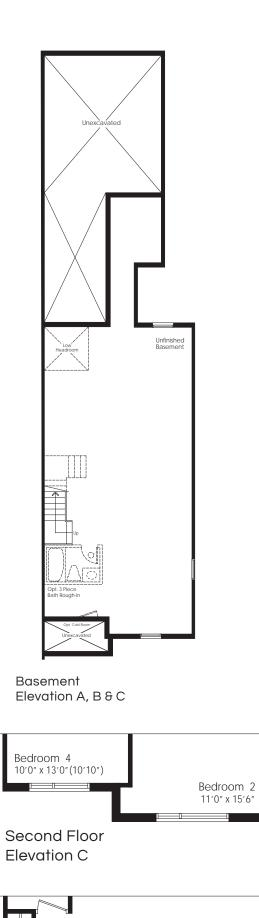


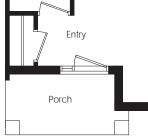
Royalpark



Elevation C

Mountain View 2 2,820 SQ. FT.





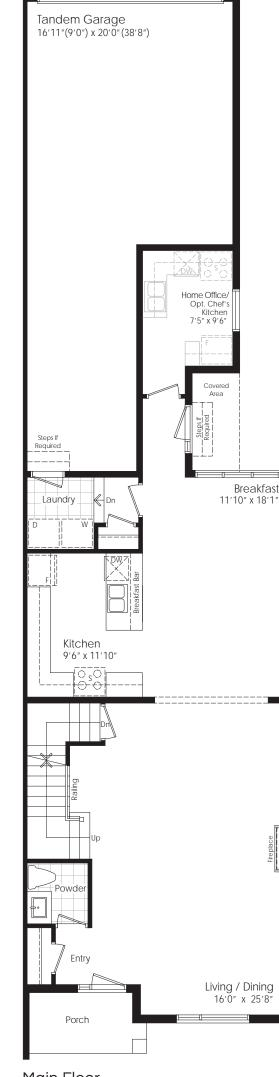
Living / Dining 16'0" x 25'8"

Main Floor Elevation C

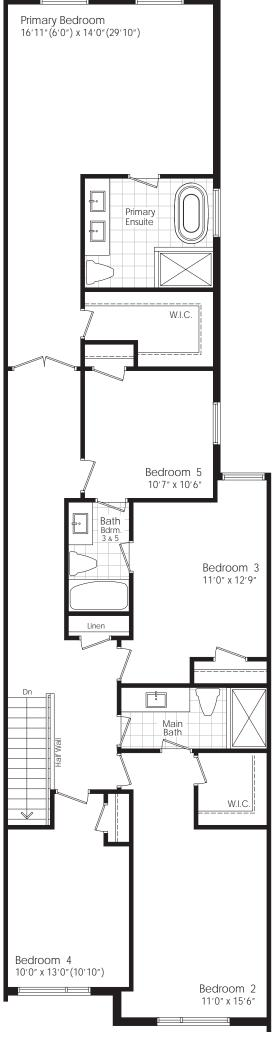
TERRA SERIES

Ξ





Main Floor Elevation A & B



Second Floor Elevation A & B



construction process. The measurements adhere to the rules and regulations of the TARION Warranty Corporation's official method for the calculation of floor area. Materials, specifications and floor plans are subject to change without notice. All house renderings are artist's concept only. Actual usable floor space may vary from the stated floor area. All options shown are upgrades. E.&O.E. Sept 2022 MV-2

Mountain View 3 2,910 sq. ft.

TERRA SERIES







2,910 SQ. FT.



Bedroom 2 11′0"(12′0″) x 18′7"

Second Floor Elevation B

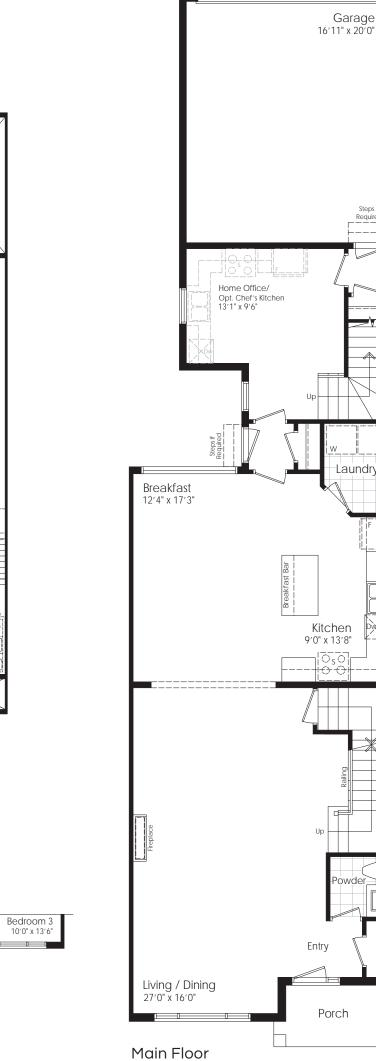


TERRA SERIES

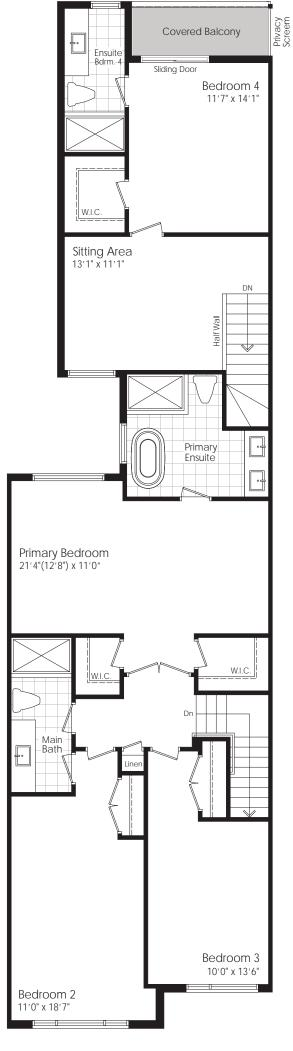
laundr

Mountain View 3





Elevation A & B



Second Floor Elevation A



ion process. The measurements adhere to the rules and regulations of the TARION Warranty Corporation's official method for the calcula floor area. Materials, specifications and floor plans are subject to change without notice. All house renderings are artist's concept only. Actual usable floor space may vary from the stated floor area. All options shown are upgrades. E.&O.E. Sept 2022 MV-3

Mountain View 4 3,030 sq. ft.



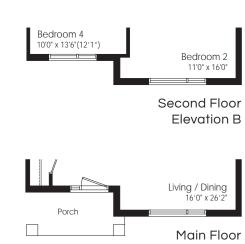


3,030 SQ. FT.





Basement



Bedroom 2 11'0" x 16'0"

Elevation B

Living / Dining 16'0" x 26'2"

Main Floor Elevation B



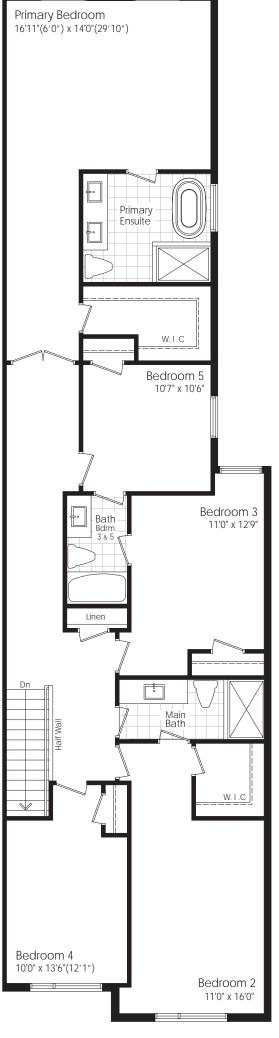
TERRA SERIES

Mountain View 4





Main Floor Elevation A



Second Floor Elevation A



process. The measurements adhere to the rules and regulations of the TARION Warranty Corporation's official method for the calcu por area. Materials, specifications and floor plans are subject to change without notice. All house renderings are artist's concept only. Actual usable floor bace may vary from the stated floor area. All options shown are upgrades. E.80.E. Sept 2022 MV-4

Mountain View 5 3,060 sq. ft.



TERRA SERIES



Royalpark

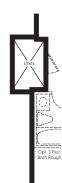
3,060 SQ. FT.

PANORAMA

MILTON



Basement Elevation A

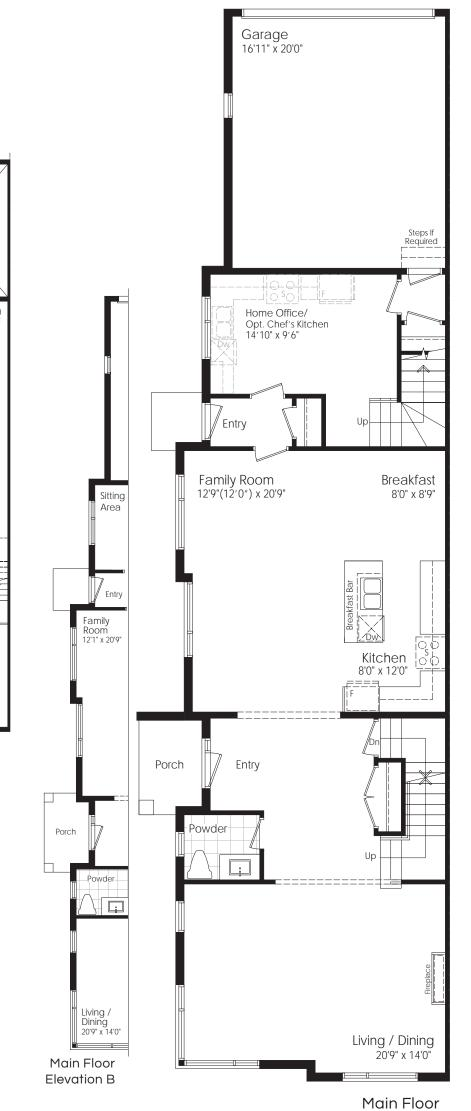


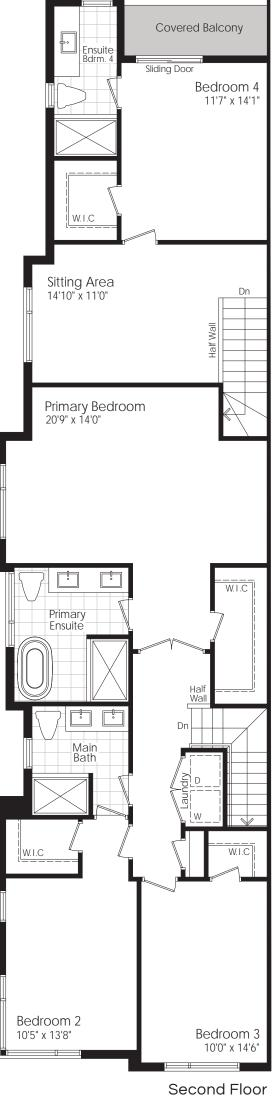
Basement Elevation B

TERRA SERIES

Mountain View 5







Elevation A & B



on process. The measurements adhere to the rules and regulations of the TARION Warranty Corporation's official method for the calculati floor area. Materials, specifications and floor plans are subject to change without notice. All house renderings are artist's concept only. Actual usable floor space may vary from the stated floor area. All options shown are upgrades. E.&O.E. Sept 2022 MV-5

Elevation A

Mountain View 6 3,110 sq. ft.

<image>

TERRA SERIES



Royalpark

Mountain View 6 3,110 sq. ft.

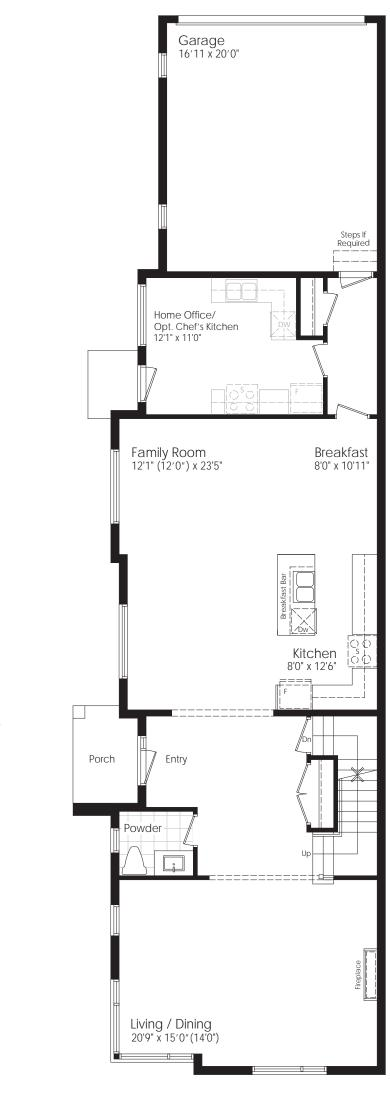


Basement

house renderings are artist's concept only.

TERRA SERIES

Ξ



Main Floor



PANORAMA

MILTON

Second Floor



The floor plans and elevations shown are pre-construction plans and may be revised or improved as necessitated by architectural controls and the construction process. The measurements adhere to the rules and regulations of the TARION Warranty Corporation's official method for the calculation of floor area. Materials, specifications and floor plans are subject to change without notice. All house renderings are artist's concept only. Actual usable floor space may vary from the stated floor area. All options shown are upgrades. E.&O.E. Sept 2022 MV-6

Mountain View 7 2,910 sq. ft.

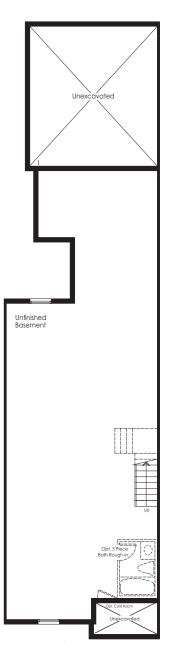




Mountain View 7 2,910 SQ. FT.







Basement Elevation A & B

Bedroom 2 11'0"(12'0") x 18'7"

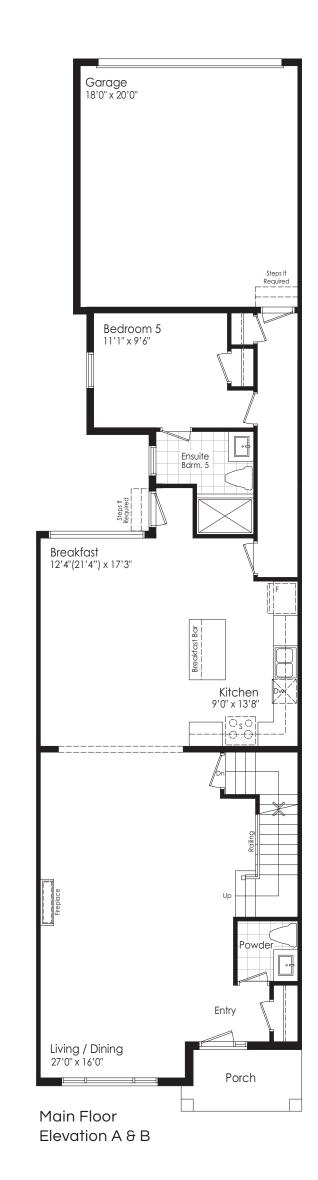
Bedroom 3 10'0" x 13'6"

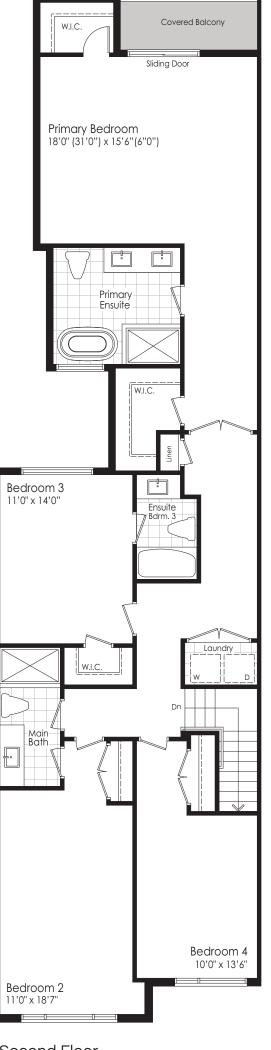
Second Floor Elevation B



TERRA SERIES

PANORAMA MILTON





Second Floor Elevation A



on process. The measurements adhere to the rules and regulations of the TARION Warranty Corporation's official method for the calculo floor area. Materials, specifications and floor plans are subject to change without notice. All house renderings are artist's concept only. Actual usable floor space may vary from the stated floor area. All options shown are upgrades. E.GO.E. May 2023 MV-7

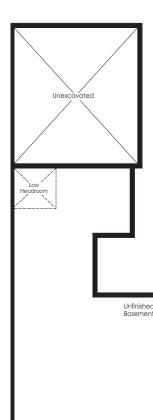
Mountain View 8 3,030 sq. ft.




TERRA SERIES



Mountain View 8 3,030 sq. ft.





Basement



The floor plans and elevations shown are pre-construction plans and may be revised or improved as necessitated by architectural controls and the construction process. The measurements adhere to the rules and regulations of the TARION Warranty Corporation's official method for the calculation of floor area. Materials, specifications and floor plans are subject to change without notice. All house renderings are artist's concept only. Actual usable floor space may vary from the stated floor area. All options shown are upgrades. E.&O.E. May 2023 MV-8



PANORAMA

MILTON

TERRA SERIES

Ξ











TERRA SERIES



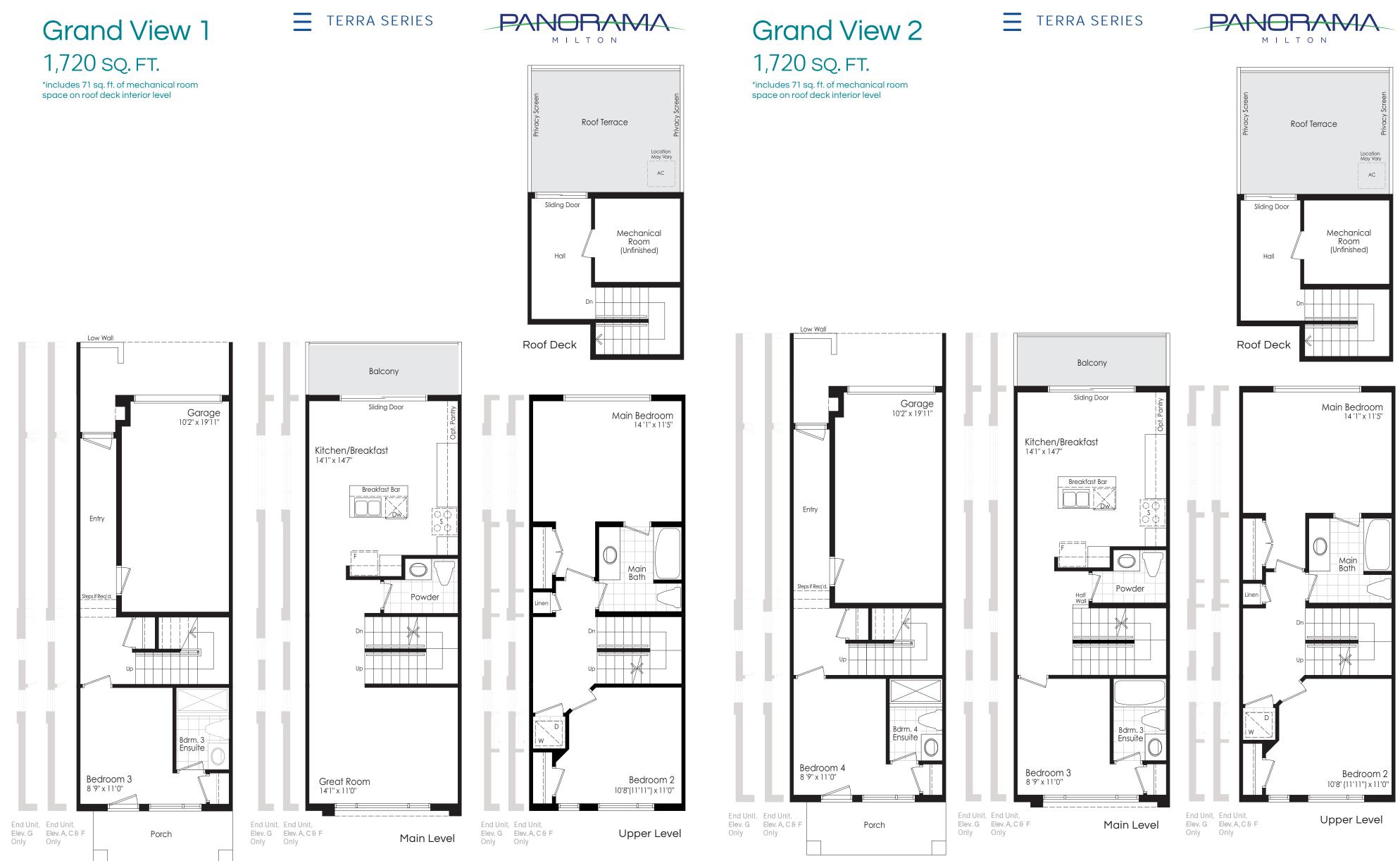












The floor plans and elevations shown are pre-construction plans and may be revised or improved as necessitated by architectural controls and the construction process. The measurements adhere to the rules and regulations of the TARION Warranty Corporation's official method for the calculation of floor area. Materials, specifications and floor plans are subject to change without notice. All house renderings are artist's concept only. Actual usable floor space may vary from the stated floor area. All options shown are upgrades. E.&O.E. Sept 2022 GV-1

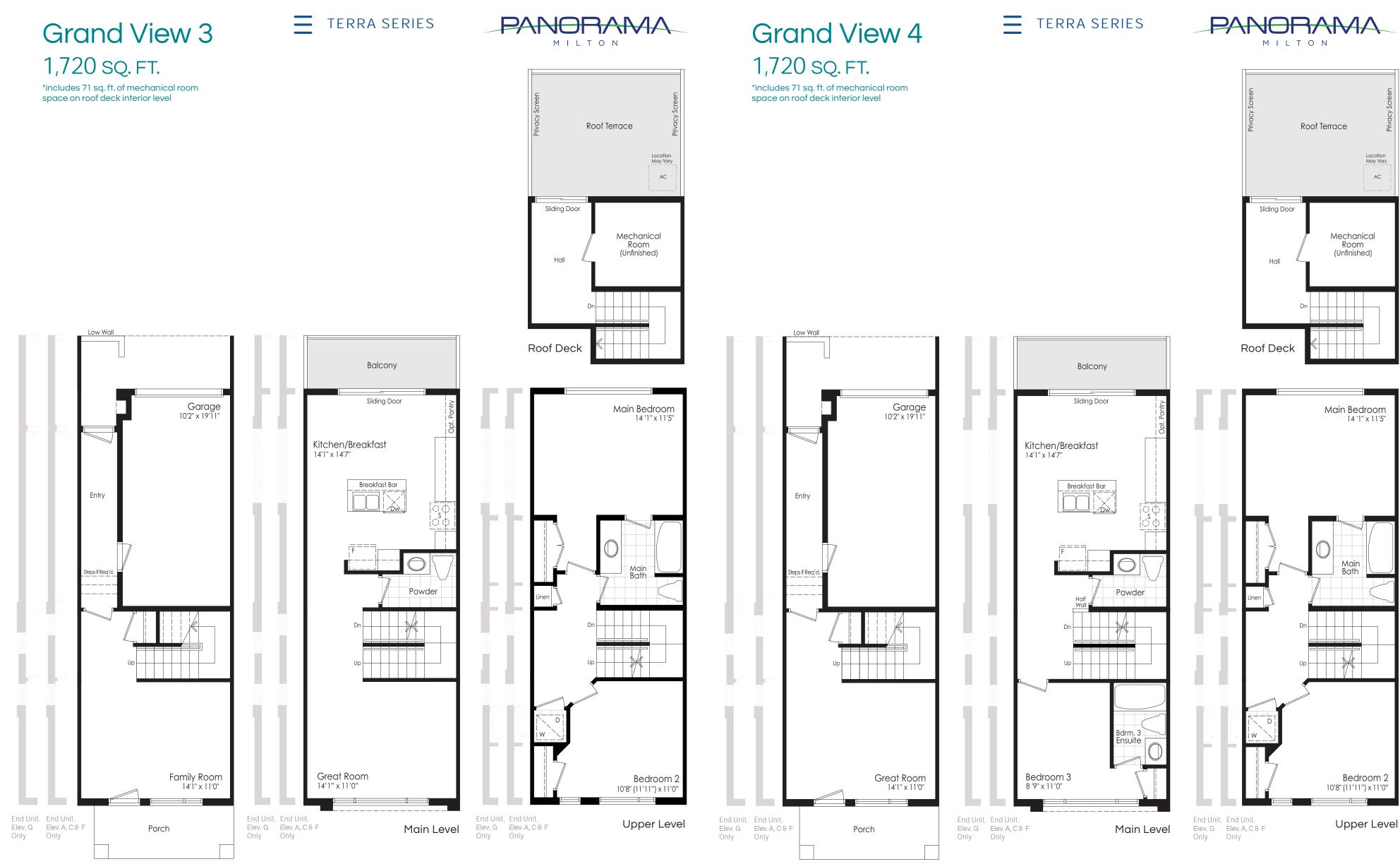
Ground Level



The floor plans and elevations shown are pre-construction plans and may be revised or improved as necessitated by architectural controls and the construction process. The measurements adhere to the rules and regulations of the TARION Warranty Corporation's official method for the calculation of floor area. Materials, specifications and floor plans are subject to change without notice. All house renderings are artist's concept only. Actual usable floor space may vary from the stated floor area. All options shown are upgrades. E.&O.E. Sept 2022 GV-2

Ground Level





Ground Level

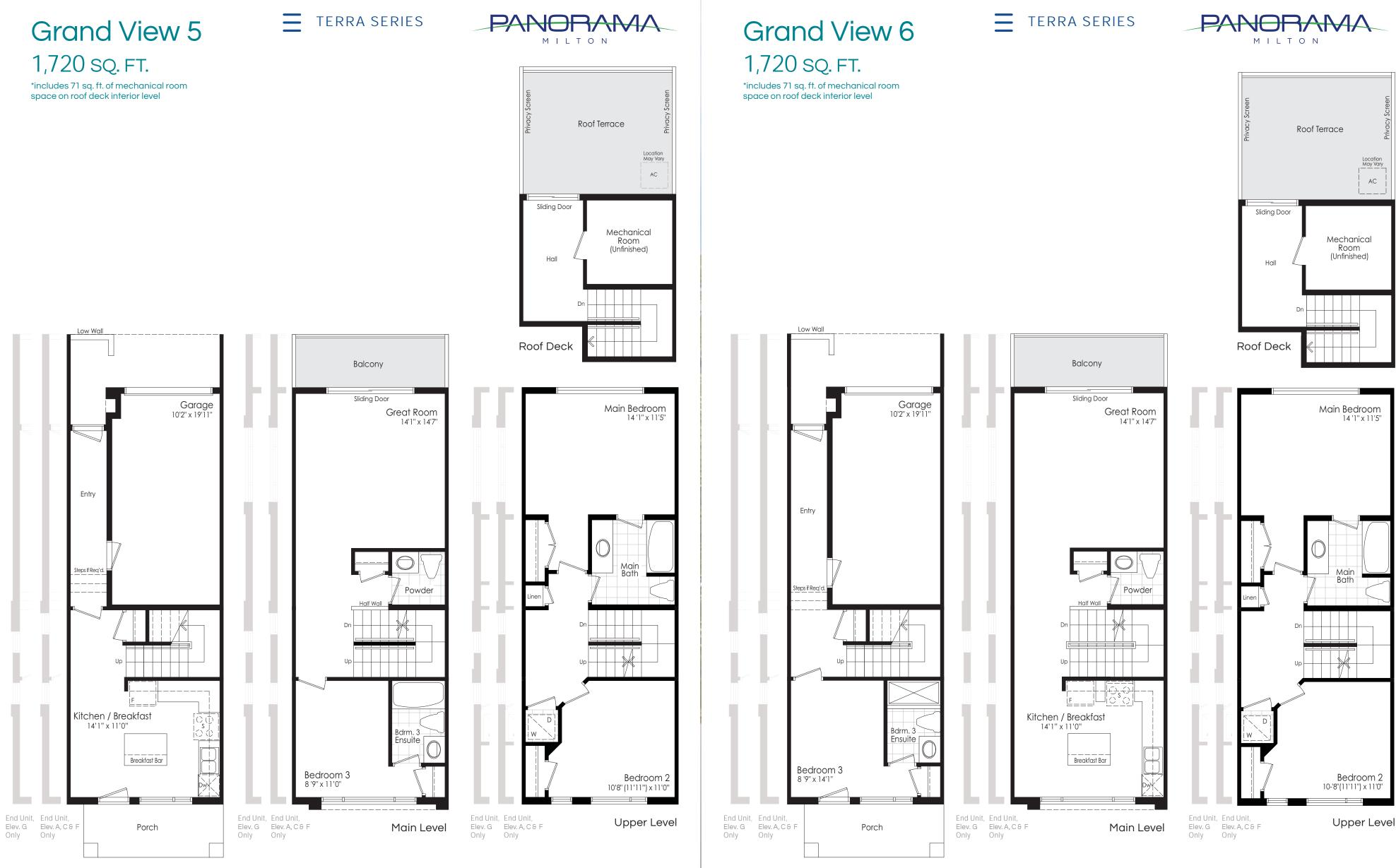
The floor plans and elevations shown are pre-construction plans and may be revised or improved as necessitated by architectural controls and the construction process. The measurements adhere to the rules and regulations of the TARION Warranty Corporation's official method for the calculation of floor area. Materials, specifications and floor plans are subject to change without notice. All house renderings are artist's concept only. Actual usable floor space may vary from the stated floor area. All options shown are upgrades. E.&O.E. Sept 2022 GV-3



The floor plans and elevations shown are pre-construction plans and may be revised or improved as necessitated by architectural controls and the construction process. The measurements adhere to the rules and regulations of the TARION Warranty Corporation's official method for the calculation of floor area. Materials, specifications and floor plans are subject to change without notice. All house renderings are artist's concept only. Actual usable floor space may vary from the stated floor area. All options shown are upgrades. E.GO.E. Sept 2022 GV-4

Ground Level





Ground Level

The floor plans and elevations shown are pre-construction plans and may be revised or improved as necessitated by architectural controls and the construction process. The measurements adhere to the rules and regulations of the TARION Warranty Corporation's official method for the calculation of floor area. Materials, specifications and floor plans are subject to change without notice. All house renderings are artist's concept only. Actual usable floor space may vary from the stated floor area. All options shown are upgrades. E.&O.E. Sept 2022 GV-5



Ground Level

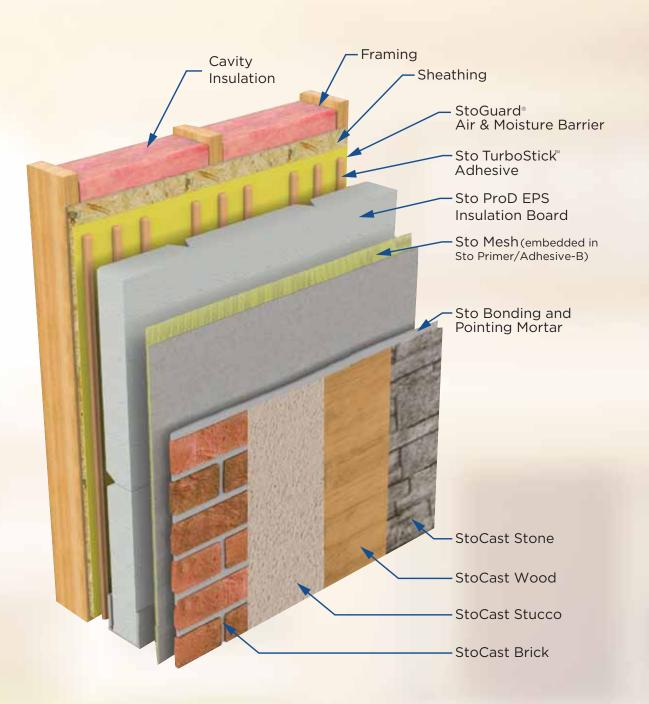
The floor plans and elevations shown are pre-construction plans and may be revised or improved as necessitated by architectural controls and the construction process. The measurements adhere to the rules and regulations of the TARION Warranty Corporation's official method for the calculation of floor area. Materials, specifications and floor plans are subject to change without notice. All house renderings are artist's concept only. Actual usable floor space may vary from the stated floor area. All options shown are upgrades. E.&O.E. May 2023 GV-6



ROYALPARK PANORAMA MILTON

NEXT-GEN HOME BUILDING SOLUTION

AN INTEGRATED MULTI- LAYERED WALL SYSTEM WITH CONTINUOUS INSULATION



A new generational building solution, field-tested around the world for over 35 years. The revolutionary Sto Wall Systems reduces your energy costs by 15%! This pre-fabricated building envelope delivers superior fire, acoustic and thermal performance; better moisture protection with improved durability, increased energy efficiency. It's fully code compliant and can take on any exterior brick, stucco, stone, or siding - for incredible curb appeal.

KEY BENEFITS TO YOU AS A HOMEOWNER:



15% LESS ENERGY COSTS Reduce your bills with superior energy performance



SUPERIOR VALUE COMPARISON R-Rating over 30 means more energy savings



3x LESS CO₂ EMISSIONS Less energy usage reduces your carbon footprint



EYE CATCHING AESTHETICS A wide range of 342 different brick selections



THERMAL PERFORMANCE Products meet or exceed energy & code requirements

IMPROVED AIR QUALITY

Verified low-emission materials means a healtheir home



AIR WEATHER PERFORMANCE Barrier helps seal the building from air & heat leakage





Shaping Today's World for a Better Tomorrow

Royalpark Homes has over 30 years of experience in building unparalleled homes while being an active member of The Building Industry and Land Development Association (BILD) since 1986. Founded by the late Davide De Simone in the mid 1980's, Royalpark Homes continues its legacy as a family-owned business that has grown from a builder into an integrated development and construction company that has pioneered the path towards high-energy performance homes throughout the G.T.A.

Awarded as one of Ontario's most energy-efficient home builders and the recipients of the CRESNET President's Award in 2021, Royalpark Homes is recognized for use of the HERS index; an industry standard that presents a common language by which U.S. and Canadian Home Performance can be measured. Achieving a score of 42, this is considerably below the threshold for Zero Ready Homes among all builders in Canada.

With that award-winning dedication comes Royalpark's commitment to building greener communities that work towards bettering the environment from their Powerhaus technology at Simcoe Shores, Geothermal integration at 8Haus in Toronto, NEXTGEN Smart Homes at Westfield in Brampton and now incorporating Better than Code and STO Wall Systems into the Panorama community.

Royalpark's experience in building greener communities has gained respect from the industry and several awards and achievements acknowledging their commitment to shaping the world today, for tomorrow.

Royalpark Homes Awards & Acknowledgments

PRESIDENT'S AWARD

Awarded by Canadian Residential Services Network ACHIEVING THE LOWEST HOME ENERGY RATING SYSTEM INDEX SCORE



2 Time Winner Cresnet/Resnet Cross Border Challenge 2019 & 2021 Lowest Home Energy Rating System Index Score

Clean50 TOP PROJECT

Honourary Award to Canada's Sustainability Leaders



First Builder to Recieve LEED Silver Certification MARKHAM ONTARIO

SIMCOE SHORES BARRIE

First Home Development In Ontario to Implement Residential Solar Power Battery Storage System as a Standard

Barrie Urban Design

Honourary Award for Incorporating an Innovative Sustainable Water Storage / Pond Feature In Simcoe Shares



Panorama Milton is inspired by the natural elements

With Milton's escarpment and surrounding landscape as inspiration, the Terra Series was created.

The O2 Series is an open space that has been influenced by the future park and the adjacent escarpment.

H2O Series was inspired by the nearby ravines, the road to Lake Kelso, and the upcoming channel system that protects the natural environment..



panoramamilton.com