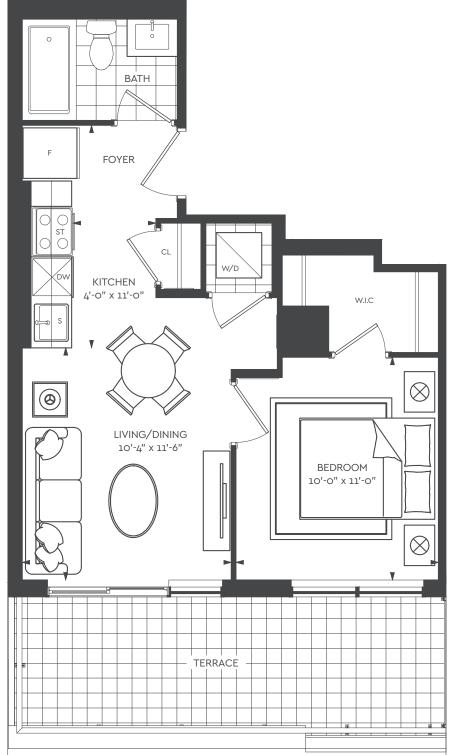
1A

UNIT TYPE: SUITE AREA: OUTDOOR AREA: TOTAL AREA: 1 BEDROOM 492 sq.ft. 135 sq.ft. 627 sq.ft.







N

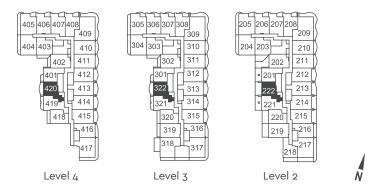


1B

UNIT TYPE: SUITE AREA: OUTDOOR AREA: TOTAL AREA: 1 BEDROOM 556 sq.ft. 105-192 sq.ft. 661-748 sq.ft.





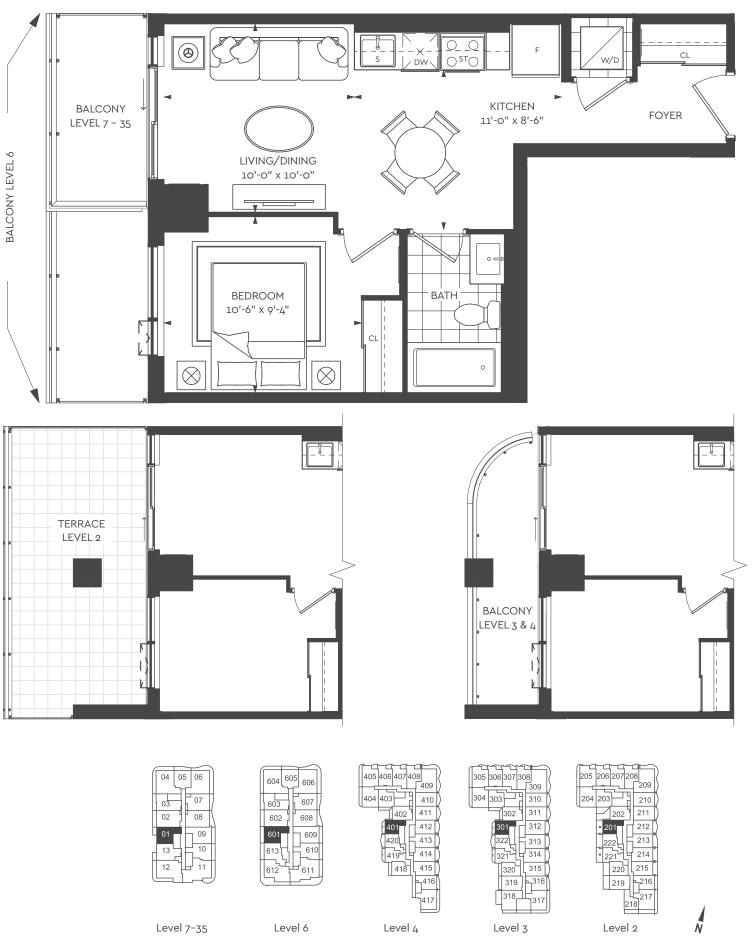




Without limiting the generality of the terms and conditions of the agreement of purchase and sale, Purchasers are advised that all prices, figures, sizes, plans, specifications and information, including without limitation the size, location, design and layout of windows, doors, walls, fixtures, closets, structures, appliances (if any), and the balcony are subject to change without notice to the Purchaser in order to comply with site conditions, municipal or governmental, structural, or architectural requirements, or for any reason at the sole, unfettered and absolute discretion of the Vendor. Units on lower floors may have less floor space. Bulkhees structural members, mechanical rooms, etc., while units on higher floors may have less floor space. Bulkhees the structural members, mechanical arcounts, etc., while units on higher floors may have less and subte discretion of the venting and mechanical systems. All areas and stated dimensions are approximate. Actual usable floor space, living area and square footage may vary from stated floor area. All illustrations are artist's concept only. Furniture is depicted for illustration purposes only & are not included. The unit shown may be the reverse of the unit purchased. The exact location of any balcony (if applicable) in relation to the unit layout may differ from that shown. The locations of the building and units shown are approximate only and are subject to change without notice to the Purchaser. E. & O.E. OCTOBER 2022

UNIT TYPE: SUITE AREA: OUTDOOR AREA: TOTAL AREA: 1 BEDROOM 517 sq.ft. 49-193 sq.ft. 566-710 sq.ft.





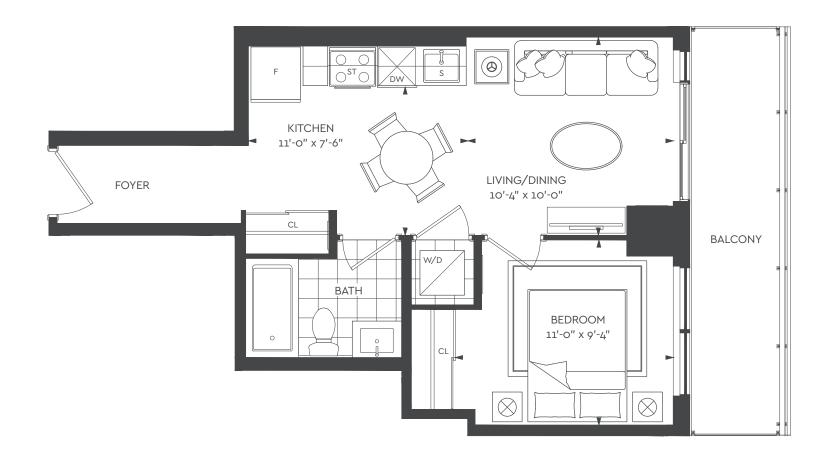


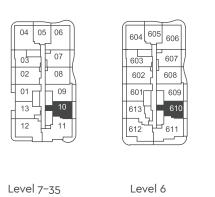
Without limiting the generality of the terms and conditions of the agreement of purchase and sale, Purchasers are advised that all prices, figures, sizes, plans, specifications and information, including without limitation the size, location, design and layout of windows, doors, walls, fixtures, closets, structures, appliances (if any), and the balcony are subject to change without notice to the Purchaser in order to comply with site conditions, municipal or governmental, structural, or architectural requirements, or for any reason at the sole, unfettered and absolute discretion of the Verdor. Units on lower floors may have less floor space. Bulkhees structural members, mechanical rooms, etc., while units on higher floors may have less floor space. Bulkhees the structural members, mechanical rooms, etc., while units on higher floors may have less floor space. Bulkhees structural and mechanical systems. All areas and stated dimensions are approximate. Actual usable floor space, living area and square footage may vary from stated floor area. All illustrations are artist's concept only. Furniture is depicted for illustration purposes only & are not included. The unit shown may be the reverse of the unit purchased. The exact location of any balcony (if applicable) in relation to the unit layout may differ from that shown. The locations of the building and units shown are approximate only and are subject to change without notice to the Purchaser. E. & O.E. OCTOBER 2022

1D

UNIT TYPE: SUITE AREA: OUTDOOR AREA: TOTAL AREA: 1 BEDROOM 516 sq.ft. 94 sq.ft. 610 sq.ft.







N



1E

UNIT TYPE: SUITE AREA: OUTDOOR AREA: TOTAL AREA: 1 BEDROOM 539 sq.ft. 101 sq.ft. 640 sq.ft.







Level 6

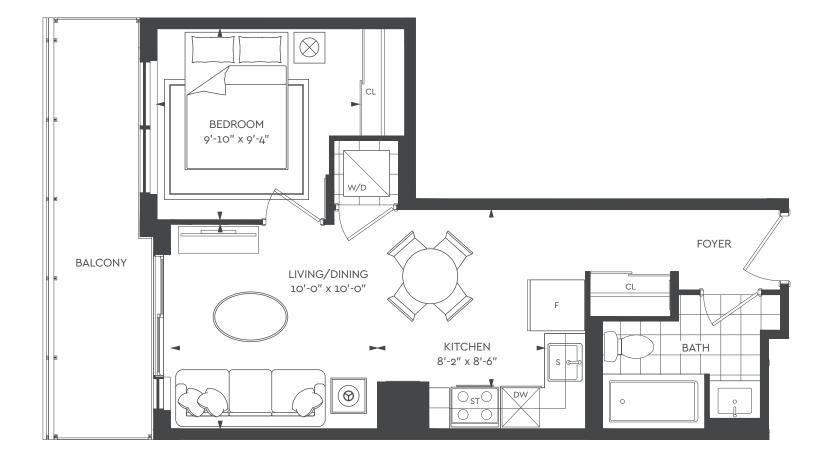
N

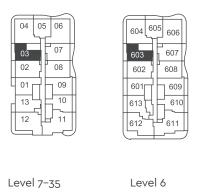


1F

UNIT TYPE: SUITE AREA: OUTDOOR AREA: TOTAL AREA: 1 BEDROOM 502 sq.ft. 94 sq.ft. 596 sq.ft.







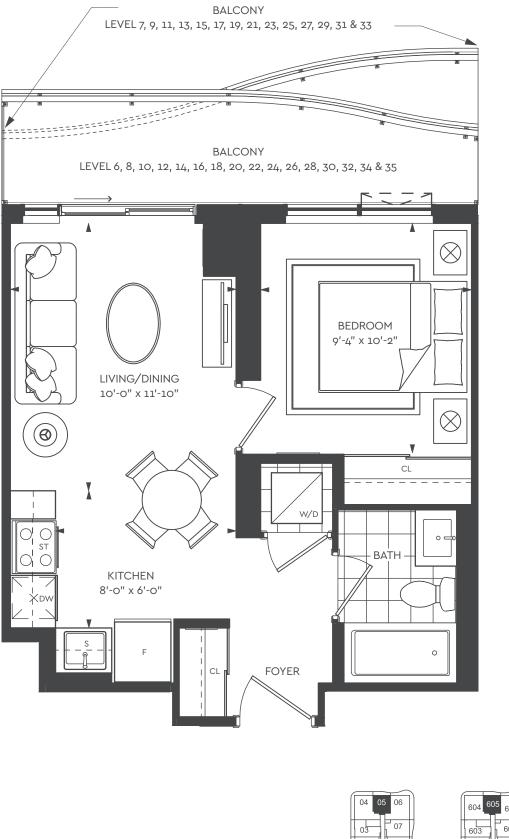
N

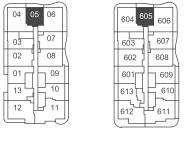


1G

UNIT TYPE: SUITE AREA: OUTDOOR AREA: TOTAL AREA: 1 BEDROOM 469 sq.ft. 89–100 sq.ft. 558–569 sq.ft.







Level 7–35

Level 6

N

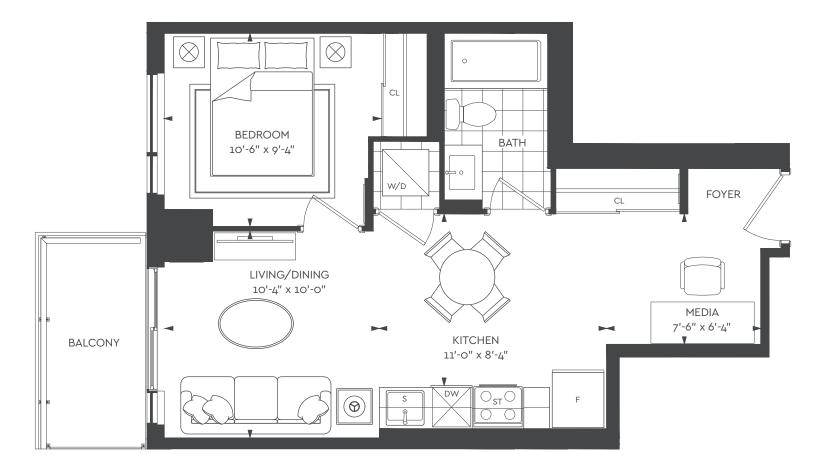


Without limiting the generality of the terms and conditions of the agreement of purchase and sale, Purchasers are advised that all prices, figures, sizes, plans, specifications and information, including without limitation the size, location, design and layout of windows, doors, walls, fixtures, closets, structures, appliances (if any), and the balcony are subject to change without notice to the Purchaser in order to comply with site conditions, municipal or governmental, structural, or architectural requirements, or for any reason at the sole, unfettered and absolute discretion of the Vendor. Units on lower floors may have less floor space due to thicker structural members, mechanical rooms, etc. while units on higher floors may have more floorspace. Bulkheads may not be shown on this plan and may be located in areas of the Unit as required for venting and mechanical systems. All areas and stated dimensions are approximate. Actual usable floor space, living area and square footage may vary from stated floor area. All illustrations are artist's concept only. Furniture is depicted for illustration purposes only & are not included. The unit shown may be the reverse of the unit purchased. The exact location of any balcony (if applicable) in relation to the unit layout may differ from that shown. The locations of the building and units shown are approximate only and are subject to change without notice to the Purchaser. E. & O.E. OCTOBER 2022

1H

UNIT TYPE: SUITE AREA: OUTDOOR AREA: TOTAL AREA: 1 BEDROOM 546 sq.ft. 49 sq.ft. 595 sq.ft.





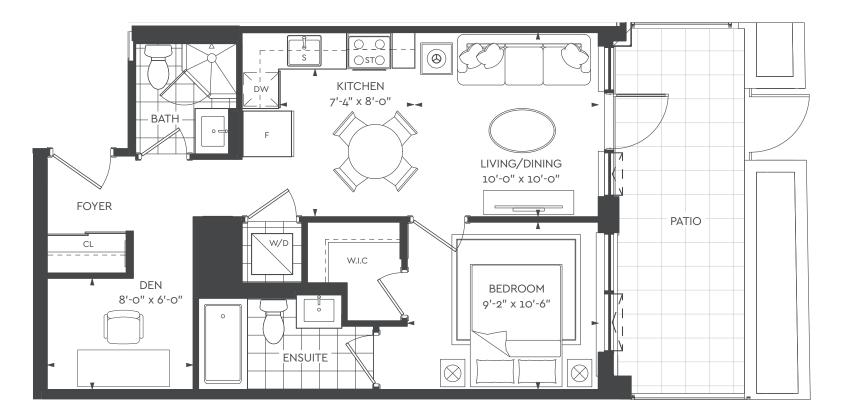


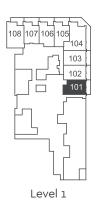
Level 7-35



CHESTNUT HILL DEVELOPMENTS BUILDING COMMUNITIES SING FIGHT UNIT TYPE: SUITE AREA: OUTDOOR AREA: TOTAL AREA: 1 BEDROOM + DEN 638 sq.ft. 144 sq.ft. 782 sq.ft.







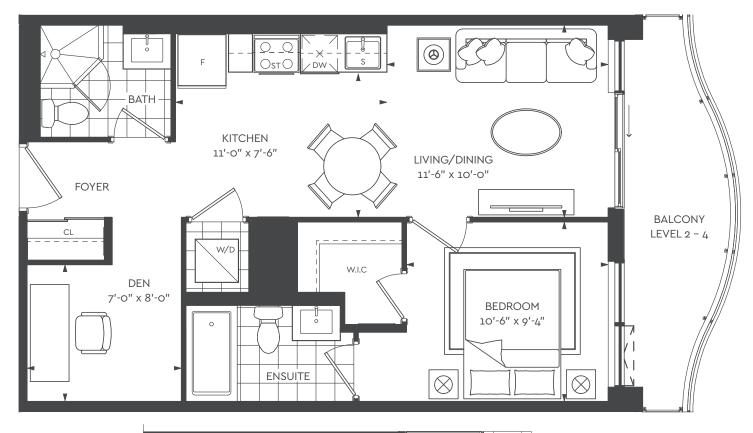
N

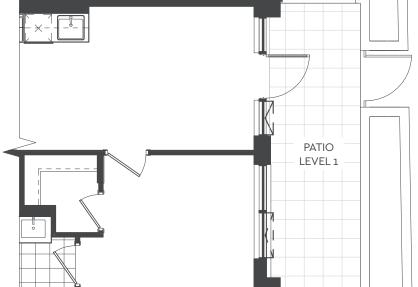


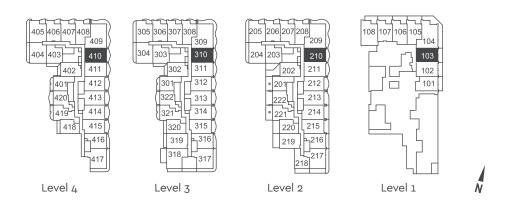
1B+D

UNIT TYPE: SUITE AREA: OUTDOOR AREA: TOTAL AREA: 1 BEDROOM + DEN 661 sq.ft. 87–131 sq.ft. 748–792 sq.ft.









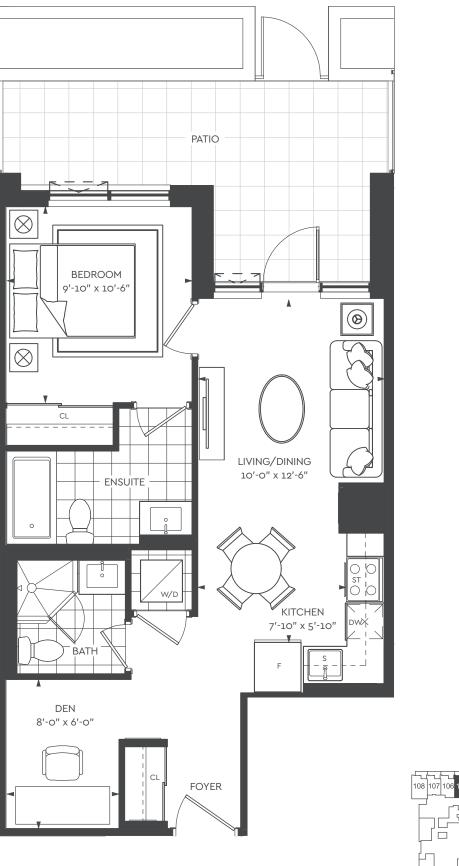
CHESTNUT HILL DEVELOPMENTS BUILDING COMMUNITIES SING FIGHT

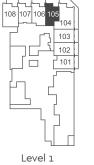
1C+D

UNIT TYPE: SUITE AREA: OUTDOOR AREA: TOTAL AREA:

1 BEDROOM + DEN 650 sq.ft. 163 sq.ft. 813 sq.ft.







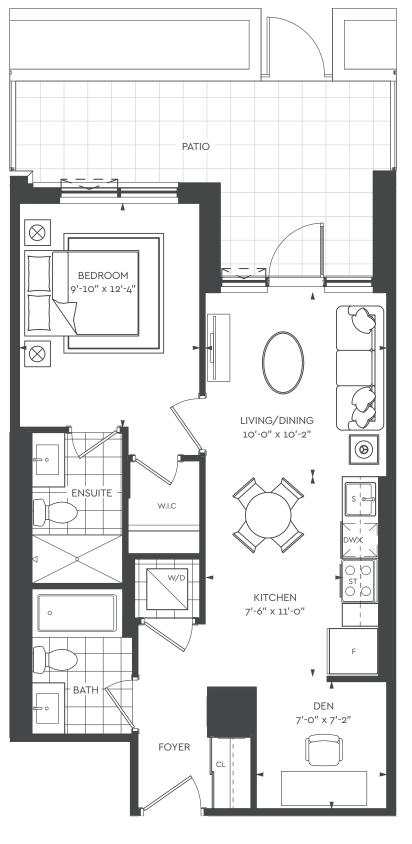
N

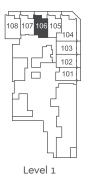


1D+D

UNIT TYPE: SUITE AREA: OUTDOOR AREA: TOTAL AREA: 1 BEDROOM + DEN 681 sq.ft. 163 sq.ft. 844 sq.ft.







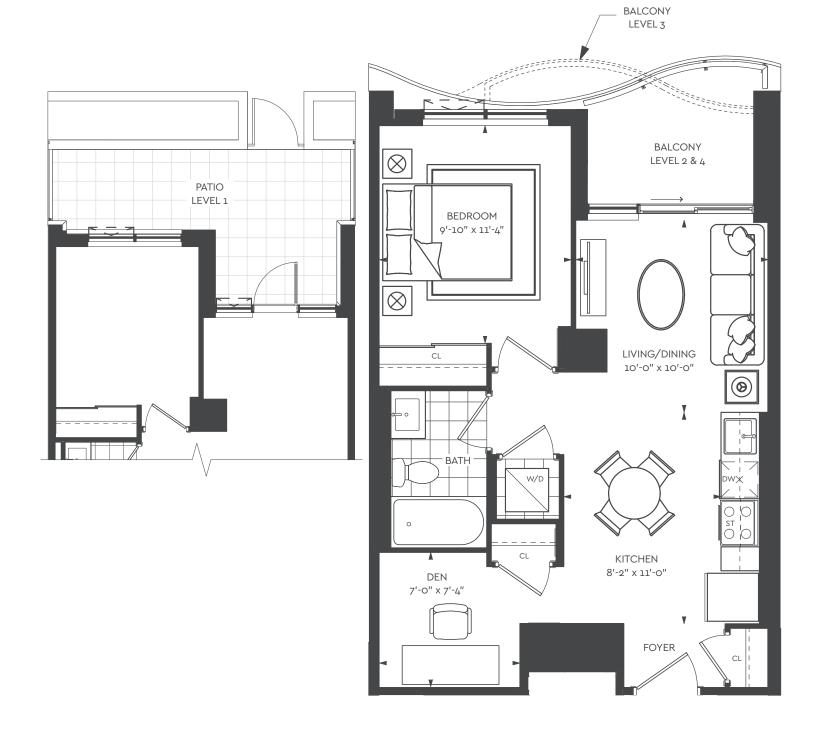
N

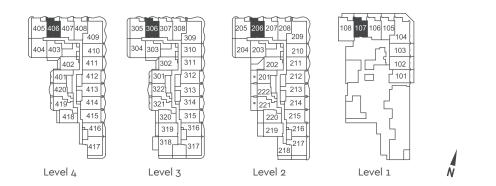


1E+D

UNIT TYPE: SUITE AREA: OUTDOOR AREA: TOTAL AREA: 1 BEDROOM + DEN 615 sq.ft. 57–163 sq.ft. 672–778 sq.ft.







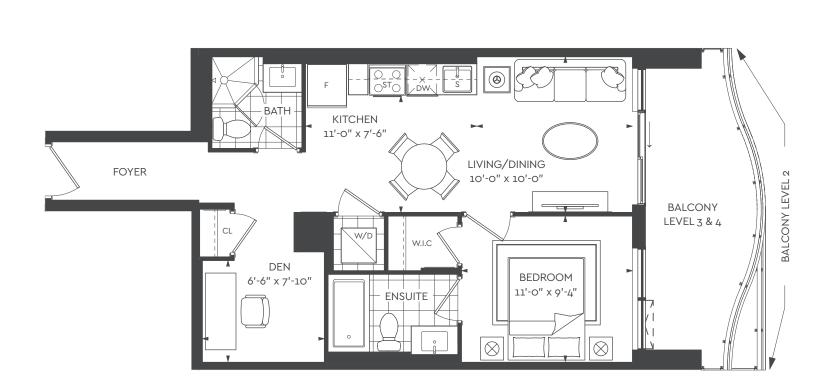
Without limiting the generality of the terms and conditions of the agreement of purchase and sale, Purchasers are advised that all prices, figures, sizes, plans, specifications and information, including without limitation the size, location, design and layout of windows, doors, walls, fixtures, closets, structures, appliances (if any), and the balcony are subject to change without notice to the Purchaser in order to comply with site conditions, municipal or governmental, structural, or architectural requirements, or for any reason at the sole, unfettered and absolute discretion of the Vendor. Units on lower floors may have less floor space. Bulkhees structural members, mechanical rooms, etc., while units on higher floors may have less floor space. Bulkhees the structural members, mechanical arcounts, etc., while units on higher floors may have less and subte discretion of the venting and mechanical systems. All areas and stated dimensions are approximate. Actual usable floor space, living area and square footage may vary from stated floor area. All illustrations are artist's concept only. Furniture is depicted for illustration purposes only & are not included. The unit shown may be the reverse of the unit purchased. The exact location of any balcony (if applicable) in relation to the unit layout may differ from that shown. The locations of the building and units shown are approximate only and are subject to change without notice to the Purchaser. E. & O.E. OCTOBER 2022

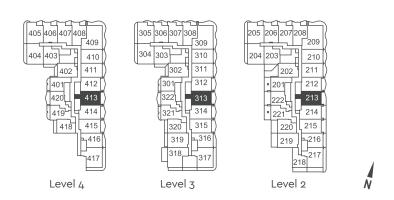


1F+D

UNIT TYPE: SUITE AREA: OUTDOOR AREA: TOTAL AREA: 1 BEDROOM + DEN 686 sq.ft. 115-126 sq.ft. 801-812 sq.ft.





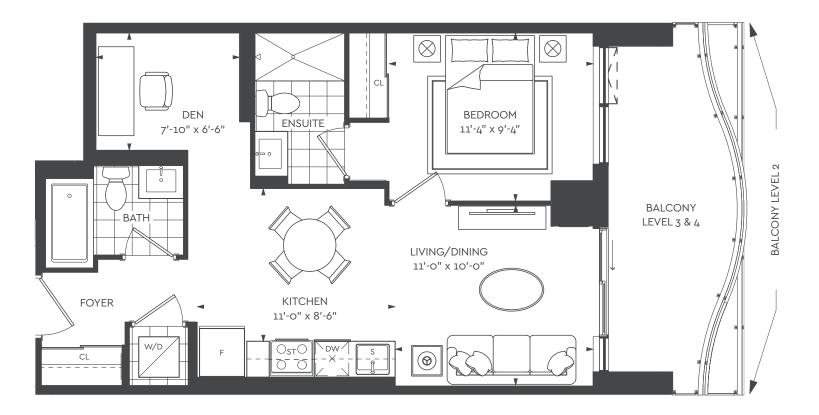


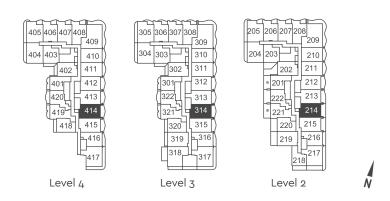


1G+D

UNIT TYPE: SUITE AREA: OUTDOOR AREA: TOTAL AREA: 1 BEDROOM + DEN 661 sq.ft. 115-138 sq.ft. 776-799 sq.ft.





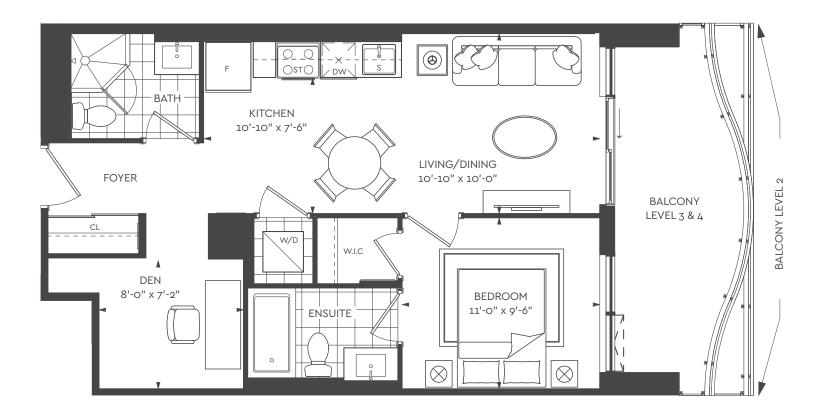


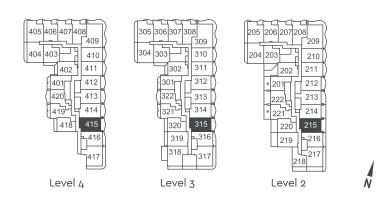
CHESTNUT HILL DVELOPMENTS BUILDING COMMUNITIES SINCE 1981

1H+D

UNIT TYPE: SUITE AREA: OUTDOOR AREA: TOTAL AREA: 1 BEDROOM + DEN 662 sq.ft. 115–138 sq.ft. 777–800 sq.ft.







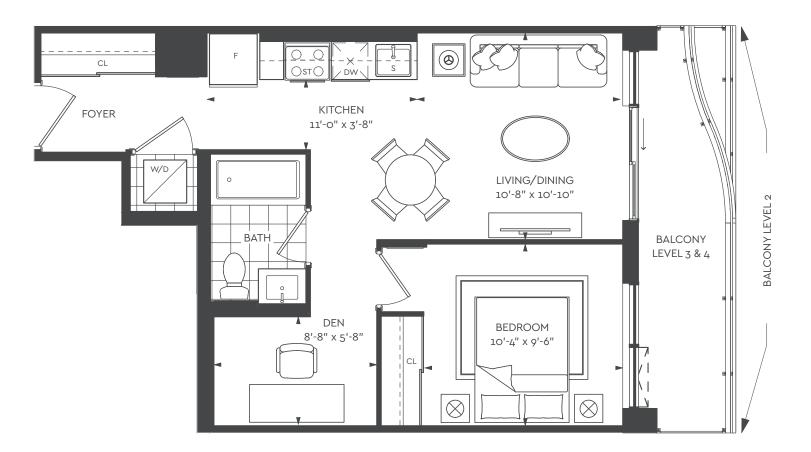


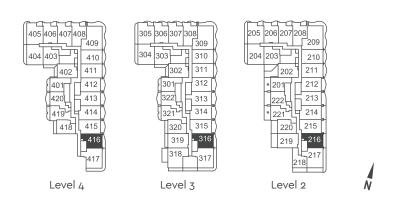
Without limiting the generality of the terms and conditions of the agreement of purchase and sale, Purchasers are advised that all prices, figures, sizes, plans, specifications and information, including without limitation the size, location, design and layout of windows, doors, walls, fixtures, closets, structures, appliances (if any), and the balcony are subject to change without notice to the Purchaser in order to comply with site conditions, municipal or governmental, structural, or architectural requirements, or for any reason at the sole, unfettered and absolute discretion of the Verdor. Units on lower floors may have less floor space. Bulkhees structural members, mechanical rooms, etc., while units on higher floors may have less floor space. Bulkhees the structural members, mechanical rooms, etc., while units on higher floors may have less floor space. Bulkhees structural and mechanical systems. All areas and stated dimensions are approximate. Actual usable floor space, living area and square footage may vary from stated floor area. All illustrations are artist's concept only. Furniture is depicted for illustration purposes only & are not included. The unit shown may be the reverse of the unit purchased. The exact location of any balcony (if applicable) in relation to the unit layout may differ from that shown. The locations of the building and units shown are approximate only and are subject to change without notice to the Purchaser. E. & O.E. OCTOBER 2022

1J+D

UNIT TYPE: SUITE AREA: OUTDOOR AREA: TOTAL AREA: 1 BEDROOM + DEN 579 sq.ft. 83-94 sq.ft. 662-673 sq.ft.







CHESTNUT HILL DEVELOPMENTS BUILDING COMMUNITIES SING 1981

1K+D

UNIT TYPE: SUITE AREA: OUTDOOR AREA: TOTAL AREA: 1 BEDROOM + DEN 655 sq.ft. 92–195 sq.ft. 747–850 sq.ft.





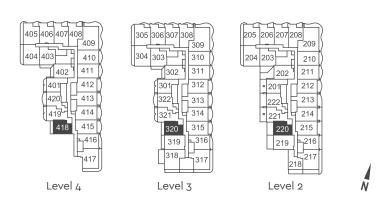


1L+D

UNIT TYPE: SUITE AREA: OUTDOOR AREA: TOTAL AREA: 1 BEDROOM + DEN 535 sq.ft. 88–183 sq.ft. 623–718 sq.ft.







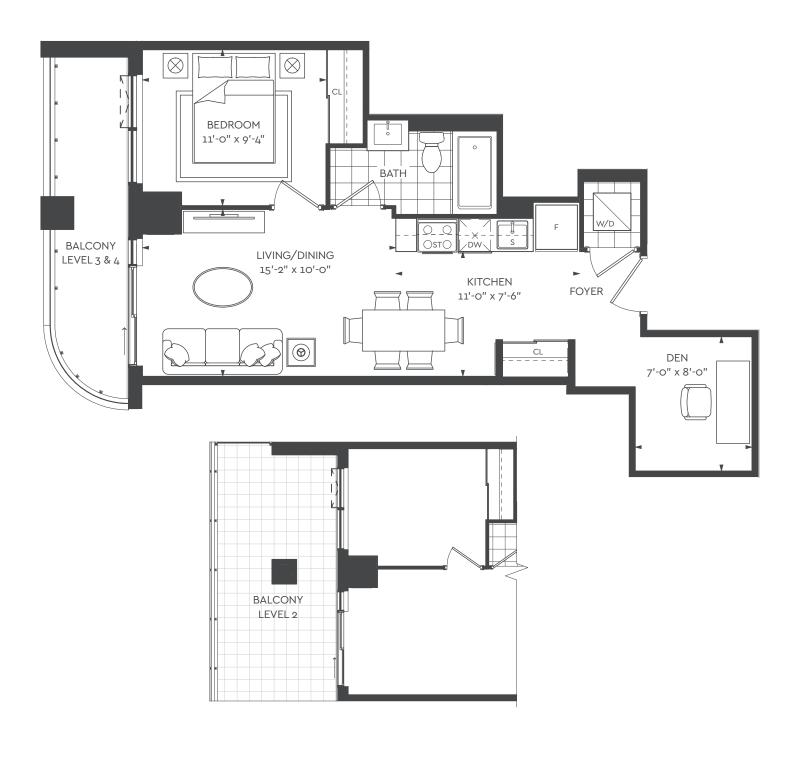


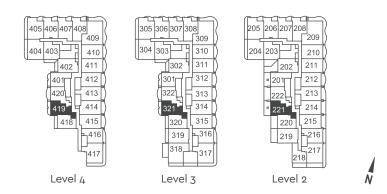
Without limiting the generality of the terms and conditions of the agreement of purchase and sale, Purchasers are advised that all prices, figures, sizes, plans, specifications and information, including without limitation the size, location, design and layout of windows, doors, walls, fixtures, closets, structures, appliances (if any), and the balcony are subject to change without notice to the Purchaser in order to comply with site conditions, municipal or governmental, structural, or architectural requirements, or for any reason at the sole, unfettered and absolute discretion of the Vendor. Units on lower floors may have less floor space due to thicker structural members, mechanical rooms, etc. while units on higher floors may have more floorspace. Bulkheads may not be shown on this plan and may be located in areas of the Unit as required for venting and mechanical systems. All areas and stated dimensions are approximate. Actual usable floor space, living area and square footage may vary from stated floor area. All illustrations are artist's concept only. Furniture is depicted for illustration purposes only & are not included. The unit shown may be the reverse of the unit purchased. The exact location of any balcony (if applicable) in relation to the unit layout may differ from that shown. The locations of the building and units shown are approximate only and are subject to change without notice to the Purchaser. E. & O.E. OCTOBER 2022

1M+D

UNIT TYPE: SUITE AREA: OUTDOOR AREA: TOTAL AREA: 1 BEDROOM + DEN 621 sq.ft. 87-203 sq.ft. 708-824 sq.ft.







CHESTNUT HILL DVELOPMENTS BUICHIC COMMUNITIES SINCE 1981

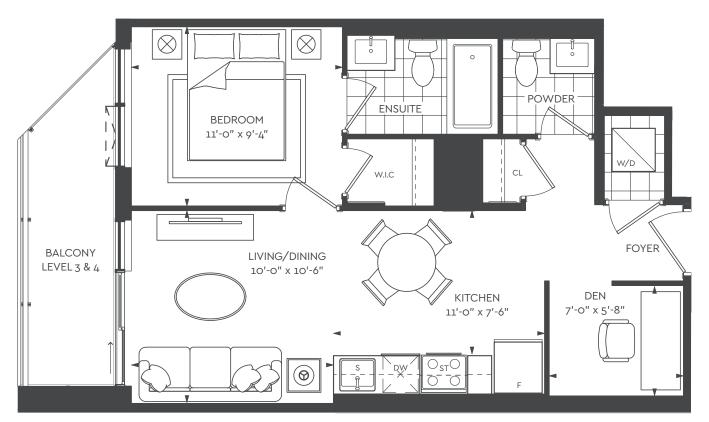
1N+D

UNIT TYPE: SUITE AREA: OUTDOOR AREA: TOTAL AREA:

1 BEDROOM + DEN 601 sq.ft. 71-229 sq.ft. 672-830 sq.ft.



Ñ





Level 4



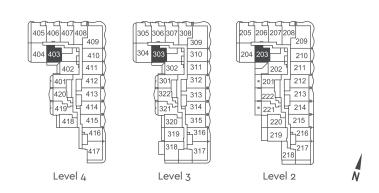
Without limiting the generality of the terms and conditions of the agreement of purchase and sale, Purchasers are advised that all prices, figures, sizes, plans, specifications and information, including without limitation the size, location, design and layout of windows, doors, walls, fixtures, closets, structures, appliances (if any), and the balcony are subject to change without notice to the Purchaser in order to comply with site conditions, municipal or governmental, structural, or architectural requirements, or for any reason at the sole, unfettered and absolute discretion of the Verdor. Units on lower floors may have less floor space. Bulkhees structural members, mechanical rooms, etc., while units on higher floors may have less floor space. Bulkhees the structural members, mechanical rooms, etc., while units on higher floors may have less floor space. Bulkhees structural and mechanical systems. All areas and stated dimensions are approximate. Actual usable floor space, living area and square footage may vary from stated floor area. All illustrations are artist's concept only. Furniture is depicted for illustration purposes only & are not included. The unit shown may be the reverse of the unit purchased. The exact location of any balcony (if applicable) in relation to the unit layout may differ from that shown. The locations of the building and units shown are approximate only and are subject to change without notice to the Purchaser. E. & O.E. OCTOBER 2022

1P+D

UNIT TYPE: SUITE AREA: OUTDOOR AREA: TOTAL AREA: 1 BEDROOM + DEN 585 sq.ft. 83-155 sq.ft. 668-740 sq.ft.





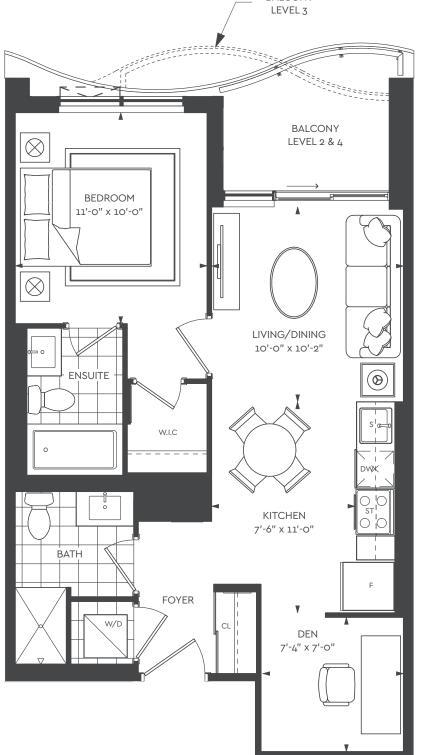




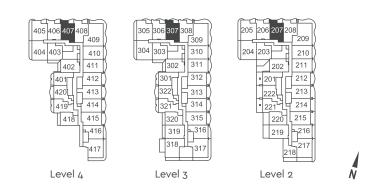
1Q+D

UNIT TYPE: SUITE AREA: OUTDOOR AREA: TOTAL AREA: 1 BEDROOM + DEN 651 sq.ft. 57-61 sq.ft. 708-712 sq.ft.





BALCONY



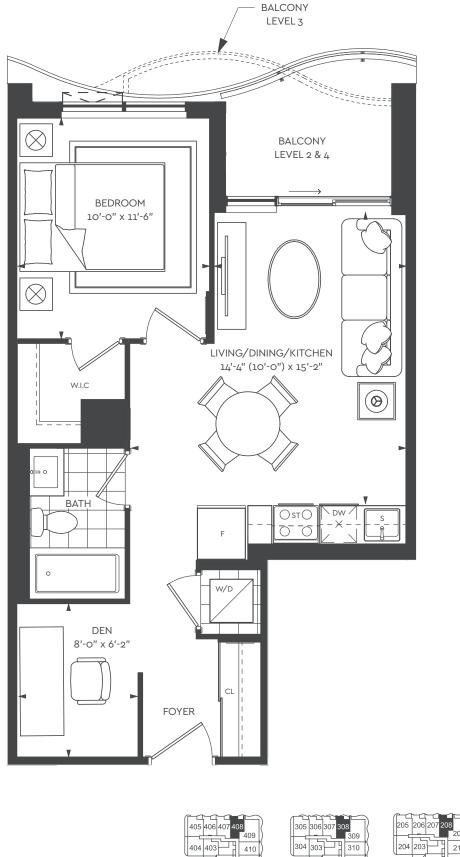


Without limiting the generality of the terms and conditions of the agreement of purchase and sale, Purchasers are advised that all prices, figures, sizes, plans, specifications and information, including without limitation the size, location, design and layout of windows, doors, walls, fixtures, closets, structures, appliances (if any), and the balcony are subject to change without notice to the Purchaser in order to comply with site conditions, municipal or governmental, structural, or architectural requirements, or for any reason at the sole, unfettered and absolute discretion of the Verdor. Units on lower floors may have less floor space. Bulkhees structural members, mechanical rooms, etc., while units on higher floors may have less floor space. Bulkhees the structural members, mechanical rooms, etc., while units on higher floors may have less floor space. Bulkhees structural and mechanical systems. All areas and stated dimensions are approximate. Actual usable floor space, living area and square footage may vary from stated floor area. All illustrations are artist's concept only. Furniture is depicted for illustration purposes only & are not included. The unit shown may be the reverse of the unit purchased. The exact location of any balcony (if applicable) in relation to the unit layout may differ from that shown. The locations of the building and units shown are approximate only and are subject to change without notice to the Purchaser. E. & O.E. OCTOBER 2022

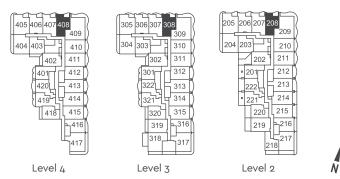
1R+D

UNIT TYPE: SUITE AREA: OUTDOOR AREA: TOTAL AREA: 1 BEDROOM + DEN 629 sq.ft. 57-61 sq.ft. 686- 690 sq.ft.





THE GRAND AT UNIVERSAL CITY



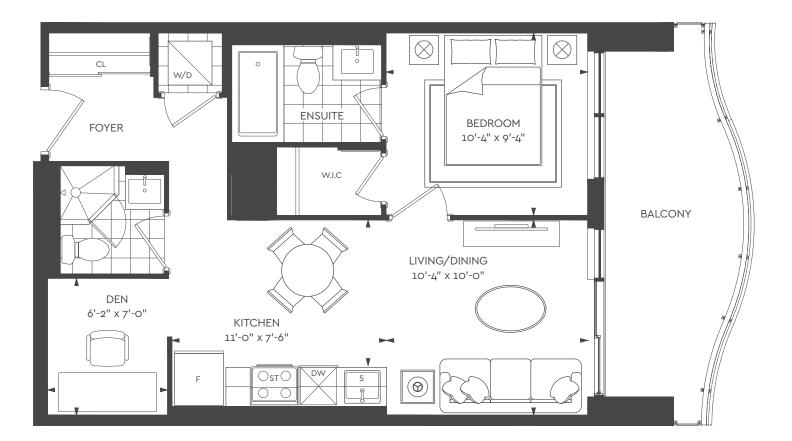


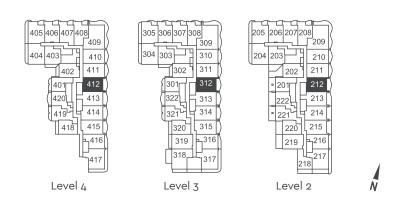
Without limiting the generality of the terms and conditions of the agreement of purchase and sale, Purchasers are advised that all prices, figures, sizes, plans, specifications and information, including without limitation the size, location, design and layout of windows, doors, walls, fixtures, closets, structures, appliances (if any), and the balcony are subject to change without notice to the Purchaser in order to comply with site conditions, municipal or governmental, structural, or architectural requirements, or for any reason at the sole, unfettered and absolute discretion of the Vendor. Units on lower floors may have less floor space due to thicker structural members, mechanical rooms, etc. while units on higher floors may have more floorspace. Bulkheads may not be shown on this plan and may be located in areas of the Unit as required for venting and mechanical systems. All areas and stated dimensions are approximate. Actual usable floor space, living area and square footage may vary from stated floor area. All illustrations are artist's concept only. Furniture is depicted for illustration purposes only & are not included. The unit shown may be the reverse of the unit purchased. The exact location of any balcony (if applicable) in relation to the unit layout may differ from that shown. The locations of the building and units shown are approximate only and are subject to change without notice to the Purchaser. E. & O.E. OCTOBER 2022

1S+D

UNIT TYPE: SUITE AREA: OUTDOOR AREA: TOTAL AREA: 1 BEDROOM + DEN 625 sq.ft. 115 sq.ft. 740 sq.ft.





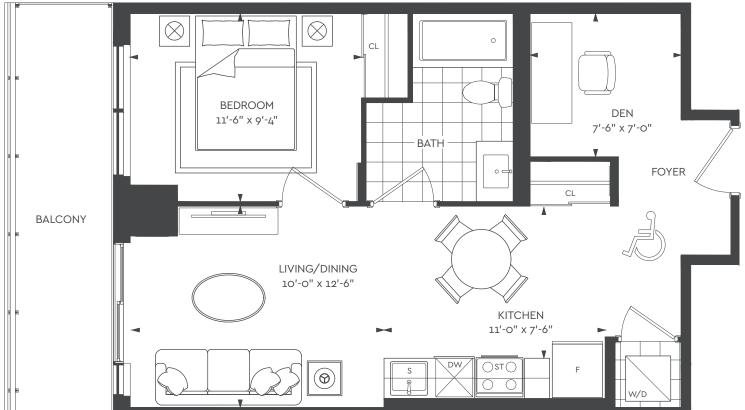


CHESTNUT HILL DEVELOPMENTS BUICHIC COMMUNITIES SINCE 1981

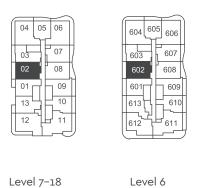
1T+D

UNIT TYPE: SUITE AREA: OUTDOOR AREA: TOTAL AREA: 1 BEDROOM + DEN 623 sq.ft. 101 sq.ft. 724 sq.ft.









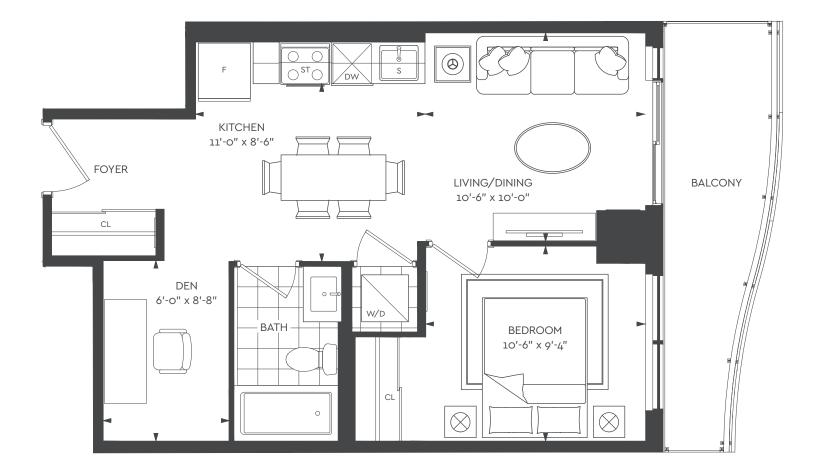
N

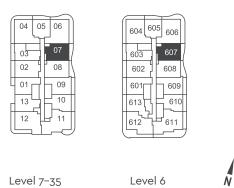


1U+D

UNIT TYPE: SUITE AREA: OUTDOOR AREA: TOTAL AREA: 1 BEDROOM + DEN 576 sq.ft. 89 sq.ft. 665 sq.ft.







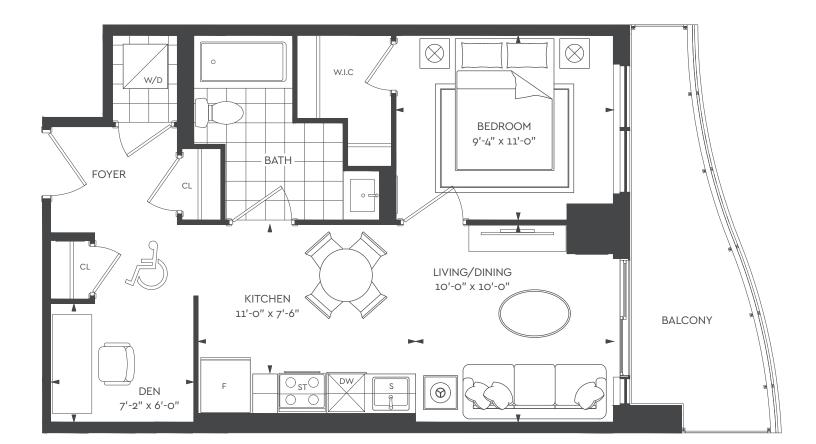


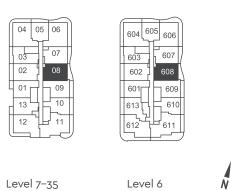
Without limiting the generality of the terms and conditions of the agreement of purchase and sale, Purchasers are advised that all prices, figures, sizes, plans, specifications and information, including without limitation the size, location, design and layout of windows, doors, walls, fixtures, closets, structures, appliances (if any), and the balcony are subject to change without notice to the Purchaser in order to comply with site conditions, municipal or governmental, structural, or architectural requirements, or for any reason at the sole, unfettered and absolute discretion of the Vendor. Units on lower floors may have less floor space and te to thicker structural members, mechanical rooms, etc. while units on higher floors may have less floor space. Builkheads may not be shown on this plan and may be located in areas of the Unit as required for venting and mechanical systems. All areas and stated dimensions are approximate. Actual usable floor space, living area and square footage may vary from stated floor area. All illustrations are artist's concept only. Furniture is depicted for illustration purposes only & are not included. The unit shown may be the reverse of the unit layout may differ from that shown. The locations of the building and units shown are approximate only and are subject to change without notice to the Purchaser. E. & O.E. OCTOBER 2022

1V+D

UNIT TYPE: SUITE AREA: OUTDOOR AREA: TOTAL AREA: 1 BEDROOM + DEN 608 sq.ft. 97 sq.ft. 705 sq.ft.





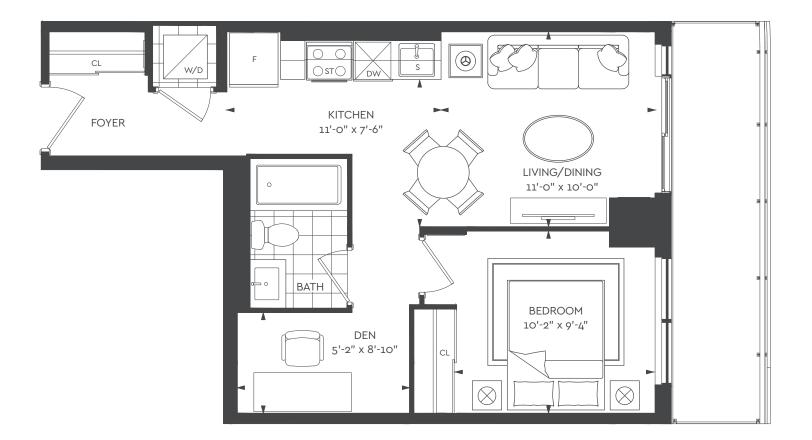


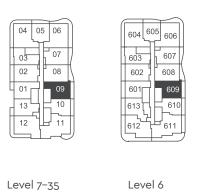
CHESTNUT HILL DVELOPMENTS DUCING COMUNITIES SINCE 781 Without limiting the generality of the terms and conditions of the agreement of purchase and sale, Purchasers are advised that all prices, figures, sizes, plans, specifications and information, including without limitation the size, location, design and layout of windows, doors, walls, fixtures, closets, structures, appliances (if any), and the balcony are subject to change without notice to the Purchaser in order to comply with site conditions, municipal or governmental, structural, or architectural requirements, or for any reason at the sole, unfettered and absolute discretion of the Vendor. Units on lower floors may have less floor space due to thicker structural members, mechanical rooms, etc. while units on higher floors may have more floorspace. Bulkheads may not be shown on this plan and may be located in areas of the Unit as required for venting and mechanical systems. All areas and stated dimensions are approximate. Actual usable floor space, living area and square footage may vary from stated floor area. All illustrations are artist's concept only. Furniture is depicted for illustration purposes only & are not included. The unit shown may be the reverse of the unit purchased. The exact location of any balcony (if applicable) in relation to the unit layout may differ from that shown. The locations of the building and units shown are approximate only and are subject to change without notice to the Purchaser. E. & O.E. OCTOBER 2022

1W+D

UNIT TYPE: SUITE AREA: OUTDOOR AREA: TOTAL AREA: 1 BEDROOM + DEN 567 sq.ft. 94 sq.ft. 661 sq.ft.







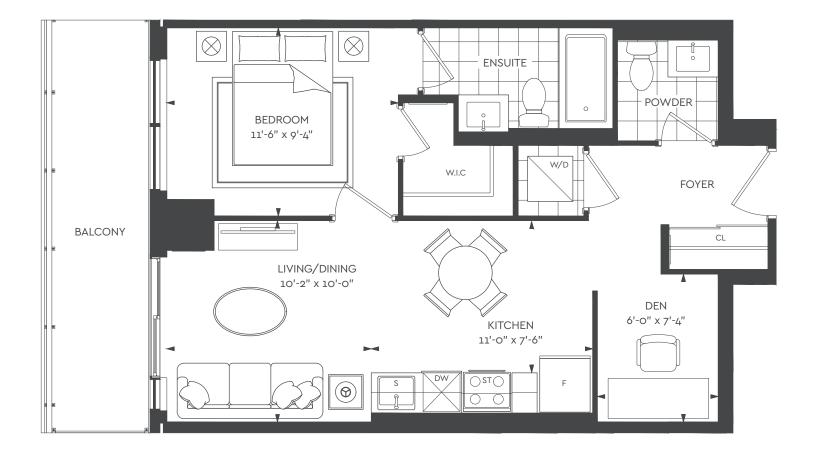
N



1X+D

UNIT TYPE: SUITE AREA: OUTDOOR AREA: TOTAL AREA: 1 BEDROOM + DEN 623 sq.ft. 101 sq.ft. 724 sq.ft.







Level 19-35

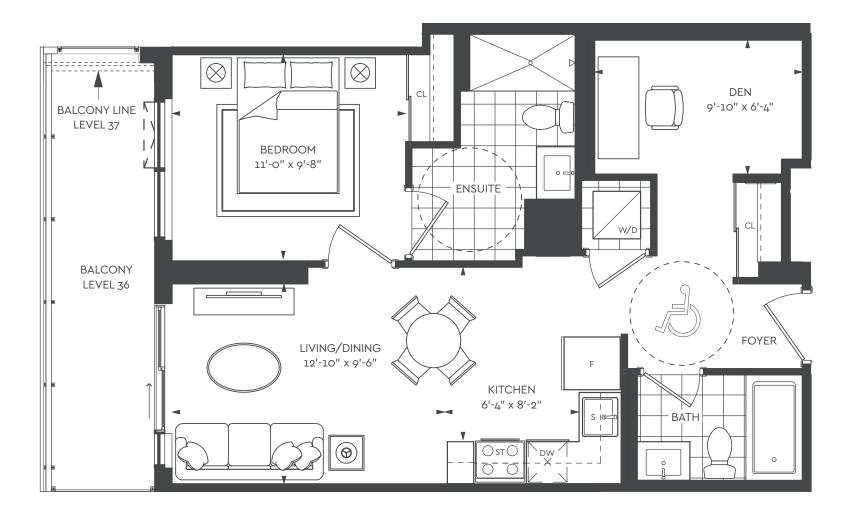
N

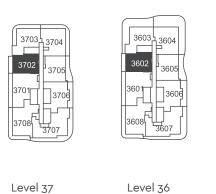


1Y+D

UNIT TYPE: SUITE AREA: OUTDOOR AREA: TOTAL AREA: 1 BEDROOM + DEN 694 sq.ft. 97–103 sq.ft. 791–797 sq.ft.







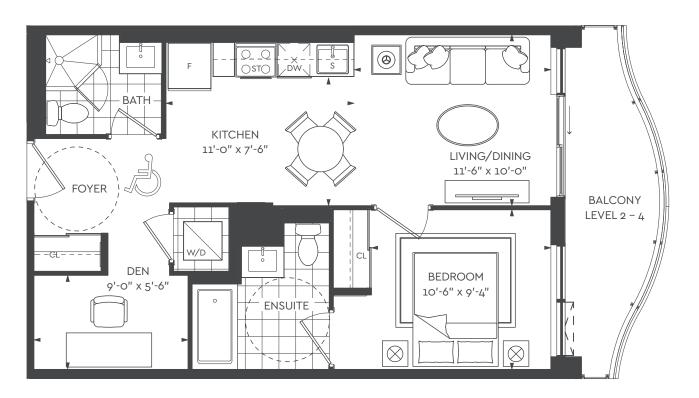
N

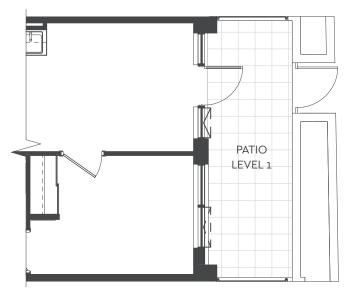
CHESTNUT HILL DVELOPMENTS DUCING COMUNITIES SINCE 780

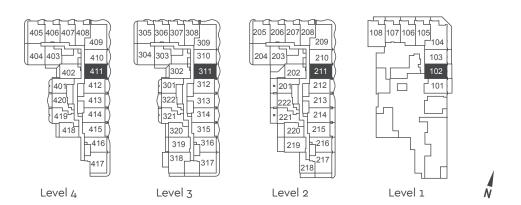
1Z+D

UNIT TYPE: SUITE AREA: OUTDOOR AREA: TOTAL AREA: 1 BEDROOM + DEN 661 sq.ft. 85–138 sq.ft. 746–799 sq.ft.







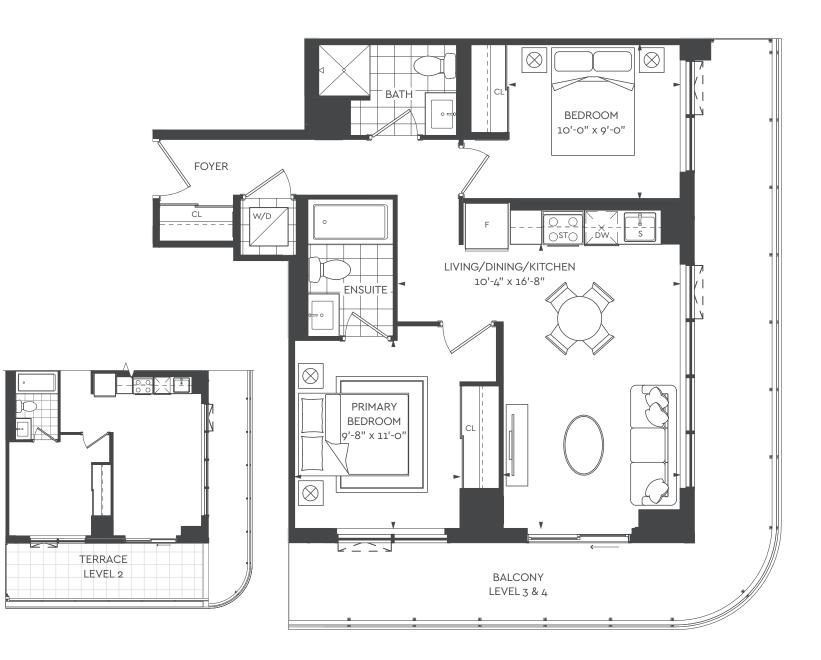


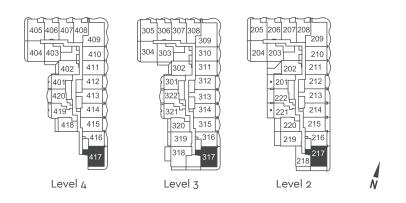
Without limiting the generality of the terms and conditions of the agreement of purchase and sale, Purchasers are advised that all prices, figures, sizes, plans, specifications and information, including without limitation the size, location, design and layout of windows, doors, walls, fixtures, closets, structures, appliances (if any), and the balcony are subject to change without notice to the Purchaser in order to comply with site conditions, municipal or governmental, structural, or architectural requirements, or for any reason at the sole, unfettered and absolute discretion of the Vendor. Units on lower floors may have less floor space due to thicker structural members, mechanical rooms, etc. while units on higher floors may have more floorspace. Bulkheads may not be shown on this plan and may be located in areas of the Unit as required for venting and mechanical systems. All areas and stated dimensions are approximate. Actual usable floor space, living area and square footage may vary from stated floor area. All illustrations are artist's concept only. Furniture is depicted for illustration purposes only & are not included. The unit shown may be the reverse of the unit purchased. The exact location of any balcony (if applicable) in relation to the unit layout may differ from that shown. The locations of the building and units shown are approximate only and are subject to change without notice to the Purchaser. E. & O.E. OCTOBER 2022



UNIT TYPE: SUITE AREA: OUTDOOR AREA: TOTAL AREA: 2 BEDROOM 768 sq.ft. 154-255 sq.ft. 922-1,023 sq.ft.









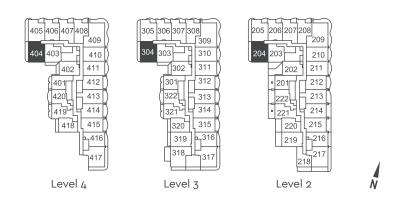
Without limiting the generality of the terms and conditions of the agreement of purchase and sale, Purchasers are advised that all prices, figures, sizes, plans, specifications and information, including without limitation the size, location, design and layout of windows, doors, walls, fixtures, closets, structures, appliances (if any), and the balcony are subject to change without notice to the Purchaser in order to comply with site conditions, municipal or governmental, structural, or architectural requirements, or for any reason at the sole, unfettered and absolute discretion of the Vendor. Units on lower floors may have less floor space due to thicker structural members, mechanical aroms, etc. while units on higher floors may have more floorspace. Bulkheads may not be shown on this plan and may be located in areas of the Unit as required for venting and mechanical systems. All areas and stated dimensions are approximate. Actual usable floor space, living area and square footage may vary from stated floor area. All illustrations are artist's concept only. Furniture is depicted for illustration purposes only & are not included. The unit shown may be the reverse of the unit purchased. The exact location of any balcony (if applicable) in relation to the unit layout may differ from that shown. The locations of the building and units shown are approximate only and are subject to change without notice to the Purchaser. E. & O.E. OCTOBER 2022

2B

UNIT TYPE: SUITE AREA: OUTDOOR AREA: TOTAL AREA: 2 BEDROOM 719 sq.ft. 131 sq.ft. 850 sq.ft.









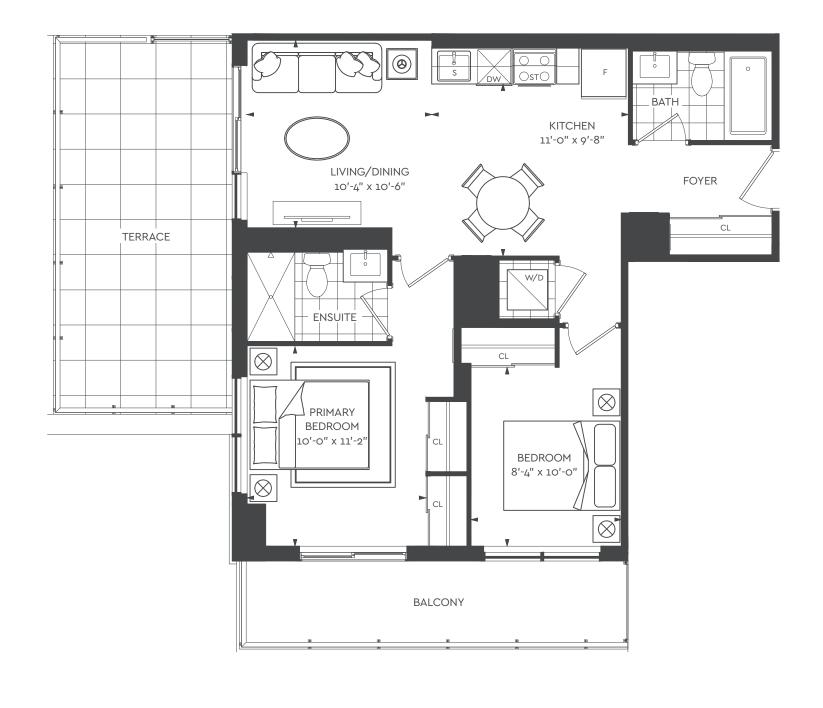
Without limiting the generality of the terms and conditions of the agreement of purchase and sale, Purchasers are advised that all prices, figures, sizes, plans, specifications and information, including without limitation the size, location, design and layout of windows, doors, walls, fixtures, closets, structures, appliances (if any), and the balcony are subject to change without notice to the Purchaser in order to comply with site conditions, municipal or governmental, structural, or architectural requirements, or for any reason at the sole, unfettered and absolute discretion of the Vendor. Units on lower floors may have less floor space due to thicker structural members, mechanical rooms, etc. while units on higher floors may have more floorspace. Bulkheads may not be shown on this plan and may be located in areas of the Unit as required for venting and mechanical systems. All areas and stated dimensions are approximate. Actual usable floor space, living area and square footage may vary from stated floor area. All illustrations are artist's concept only. Furniture is depicted for illustration purposes only & are not included. The unit shown may be the reverse of the unit layout may differ from that shown. The locations of the building and units shown are approximate only and are subject to change without notice to the Purchaser. E. & O.E. OCTOBER 2022

2C

UNIT TYPE: SUITE AREA: OUTDOOR AREA: TOTAL AREA:

2 BEDROOM 770 sq.ft. 278 sq.ft. 1,048 sq.ft.





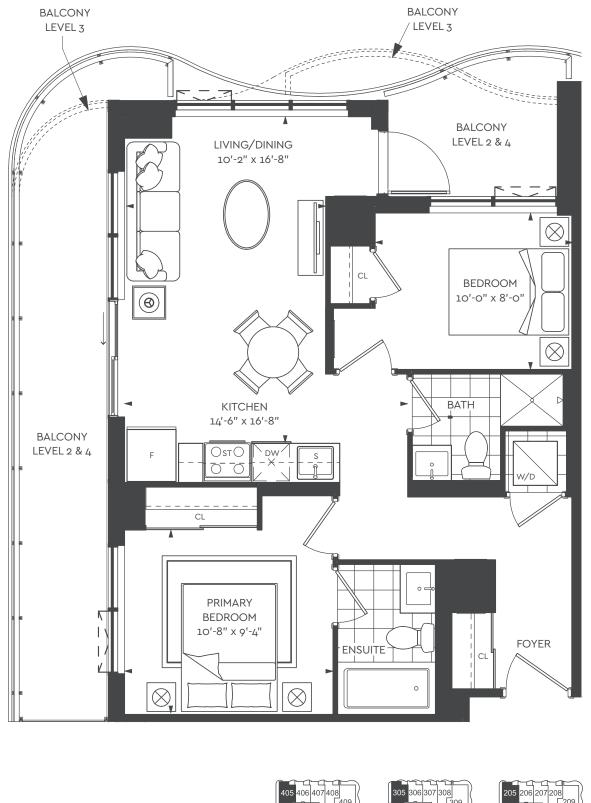


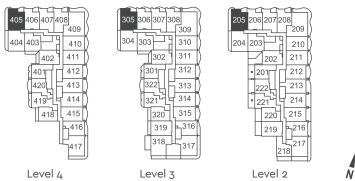
Ñ



UNIT TYPE: SUITE AREA: OUTDOOR AREA: TOTAL AREA: 2 BEDROOM 721 sq.ft. 198-211 sq.ft. 919-832 sq.ft.







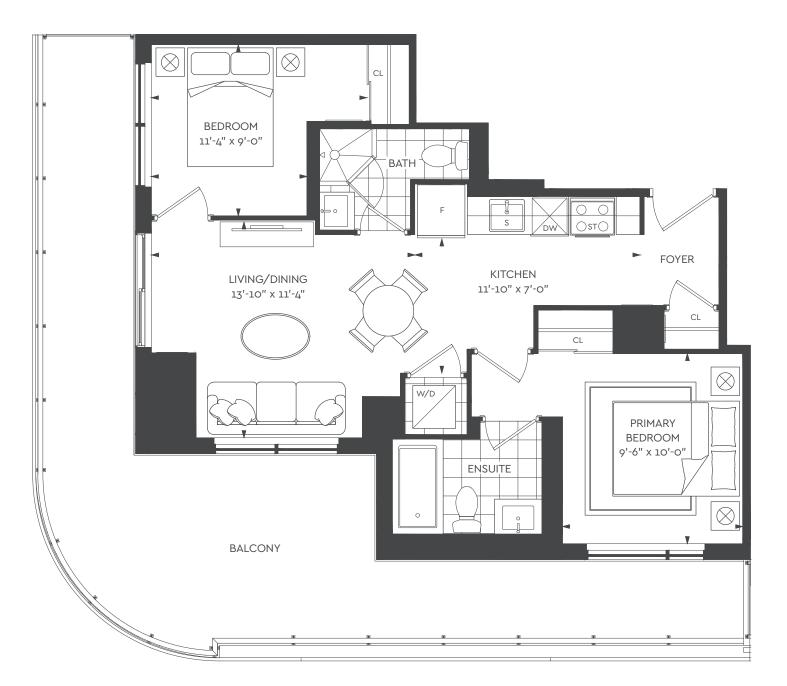


Without limiting the generality of the terms and conditions of the agreement of purchase and sale, Purchasers are advised that all prices, figures, sizes, plans, specifications and information, including without limitation the size, location, design and layout of windows, doors, walls, fixtures, closets, structures, appliances (if any), and the balcony are subject to change without notice to the Purchaser in order to comply with site conditions, municipal or governmental, structural, or architectural requirements, or for any reason at the sole, unfettered and absolute discretion of the Vendor. Units on lower floors may have less floor space due to thicker structural members, mechanical rooms, etc. while units on higher floors may have more floorspace. Bulkheads may not be shown on this plan and may be located in areas of the Unit as required for venting and mechanical systems. All areas and stated dimensions are approximate. Actual usable floor space, living area and square footage may vary from stated floor area. All illustrations are artist's concept only. Furniture is depicted for illustration purposes only & are not included. The unit shown may be the reverse of the unit purchased. The exact location of any balcony (if applicable) in relation to the unit layout may differ from that shown. The locations of the building and units shown are approximate only and are subject to change without notice to the Purchaser. E. & O.E. OCTOBER 2022

2E

UNIT TYPE: SUITE AREA: OUTDOOR AREA: TOTAL AREA: 2 BEDROOM 692 sq.ft. 347 sq.ft. 1,039 sq.ft.







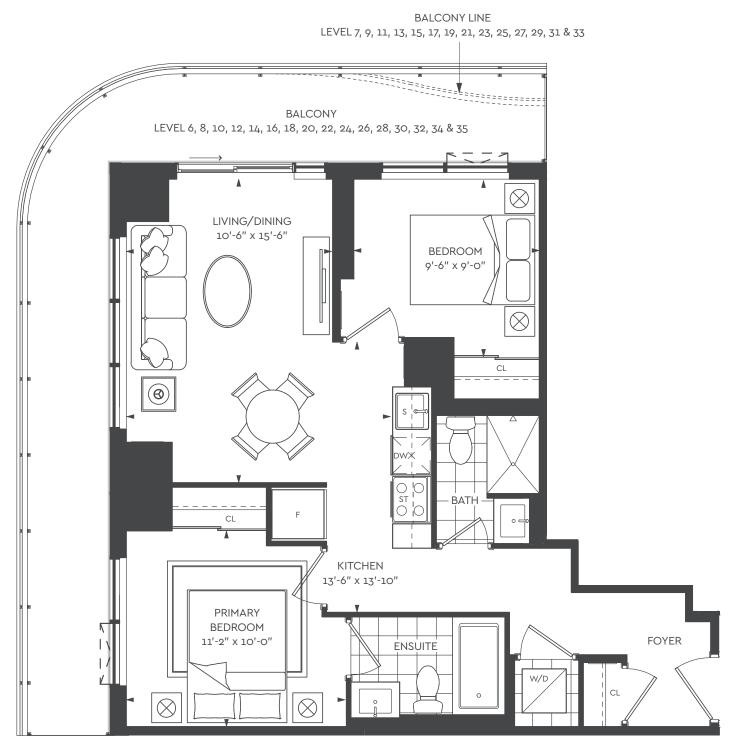
Level 6

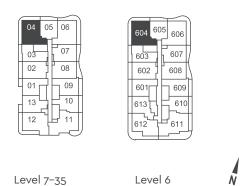
N



2 BEDROOM 733 sq.ft. 220-231 sq.ft. 953-964 sq.ft.







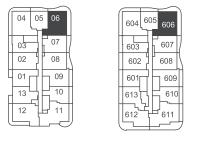


2G

UNIT TYPE: SUITE AREA: OUTDOOR AREA: TOTAL AREA: 2 BEDROOM 733 sq.ft. 271-313 sq.ft. 1,004-1,046 sq.ft.







Level 7-35

Level 6

N



2H

UNIT TYPE: SUITE AREA: OUTDOOR AREA: TOTAL AREA: 2 BEDROOM 756 sq.ft. 218 sq.ft. 974 sq.ft.







Level 7–28

N

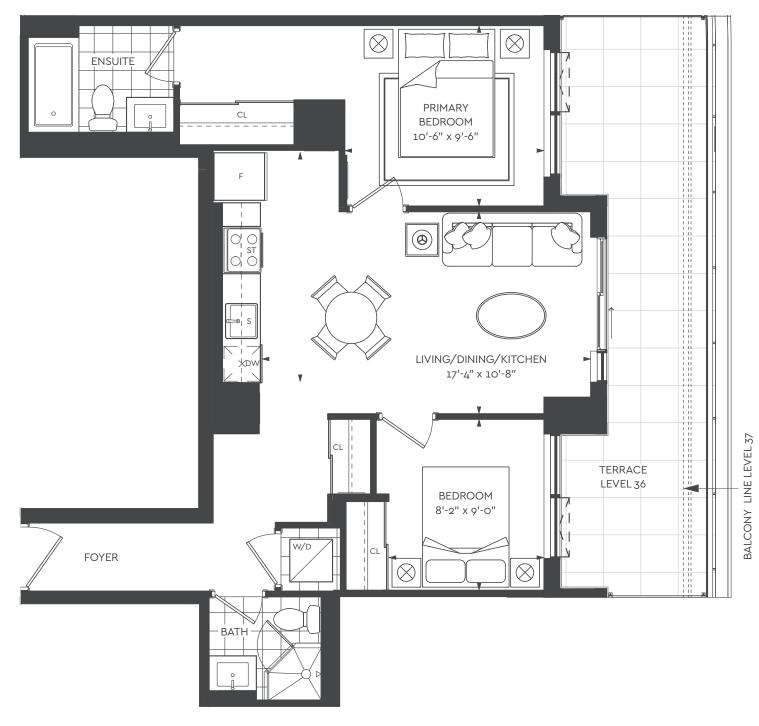


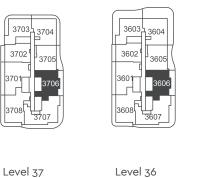
Without limiting the generality of the terms and conditions of the agreement of purchase and sale, Purchasers are advised that all prices, figures, sizes, plans, specifications and information, including without limitation the size, location, design and layout of windows, doors, walls, fixtures, closets, structures, appliances (if any), and the balcony are subject to change without notice to the Purchaser in order to comply with site conditions, municipal or governmental, structural, or architectural requirements, or for any reason at the sole, unfettered and absolute discretion of the Vendor. Units plan and layout of vindows, doors, walls, fixtures, closets, structures, appliances (if any), and the balcony are subject to change without notice to the Purchaser in order to comply with site conditions, municipal or governmental, structural, or architectural requirements, or for any reason at the sole, unfettered and absolute discretion of the Vendor. Units on lower floors may have less floor space. Bulkheads may not be shown on this plan and may be located in areas of the Unit as required for venting and mechanical systems. All areas and stated dimensions are approximate. Actual usable floor space, living area and square footage may vary from stated floor area. All illustrations are artist's concept only. Furniture is depicted for illustration purposes only & are not included. The unit shown may be the reverse of the unit purchased. The exact location of any balcony (if applicable) in relation to the unit alyout may differ from that shown. The locations of the building and units shown are approximate only and are subject to change without notice to the Purchaser. E. & O.E. OCTOBER 2022

2J

UNIT TYPE: SUITE AREA: OUTDOOR AREA: TOTAL AREA: 2 BEDROOM 812 sq.ft. 169-204 sq.ft. 981-1,016 sq.ft.







N

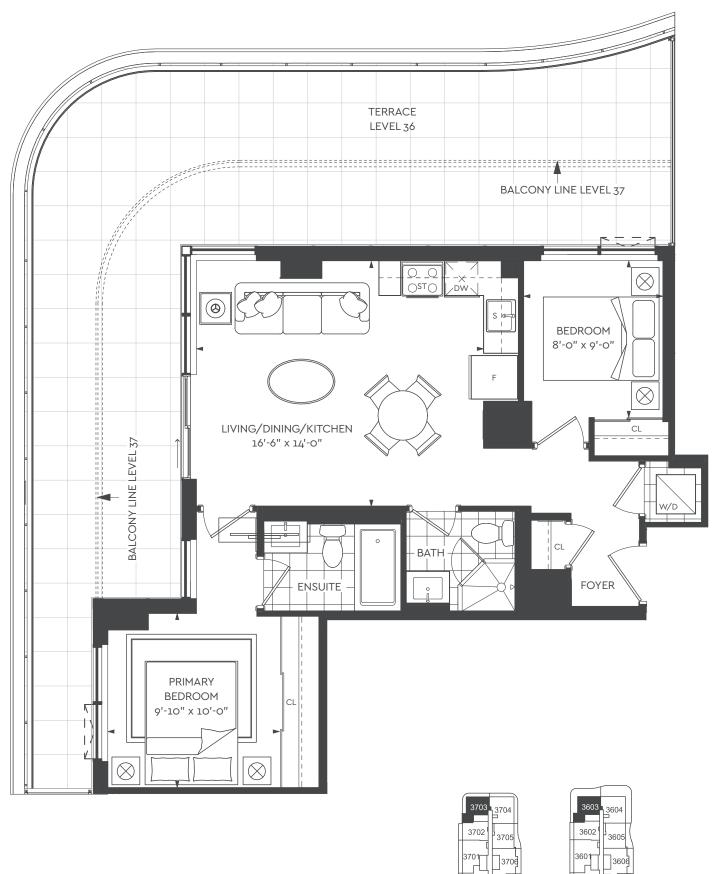
CHESTNUT HILL DVELOPMENTS DUCING COMMUNITIES SINCE 2001

2K

UNIT TYPE: SUITE AREA: OUTDOOR AREA: 228–572 sq.ft. TOTAL AREA:

2 BEDROOM 768 sq.ft. 996-1,340 sq.ft.





Level 37

3706

Level 36

3606

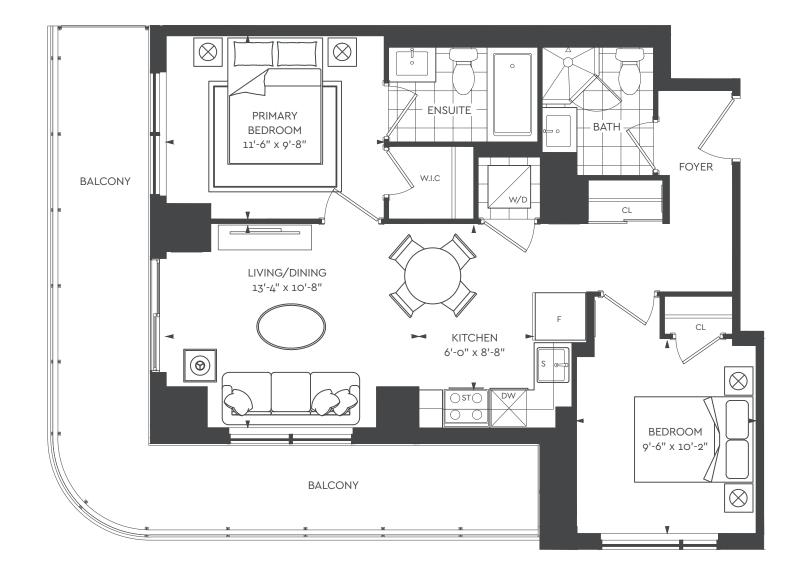
N



2L

UNIT TYPE: SUITE AREA: OUTDOOR AREA: TOTAL AREA: 2 BEDROOM 756 sq.ft. 218 sq.ft. 974 sq.ft.







Level 29–35

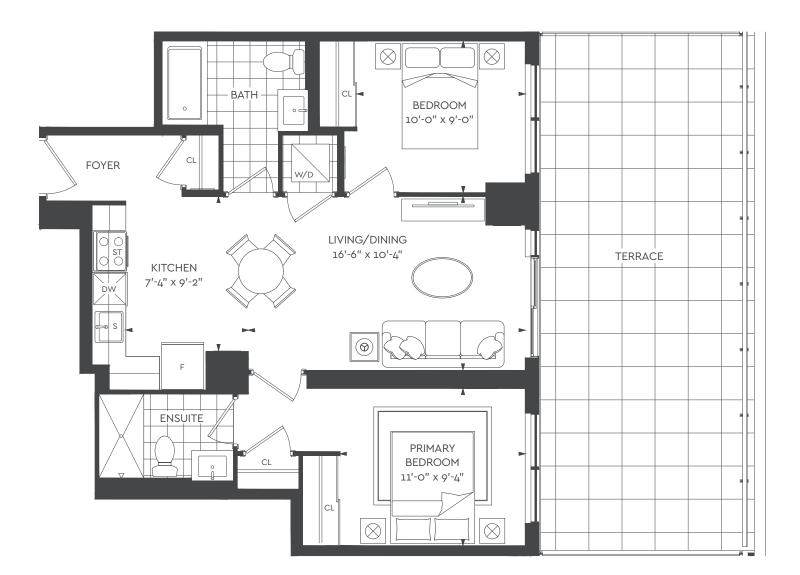
N

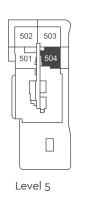


2M

UNIT TYPE: SUITE AREA: OUTDOOR AREA: TOTAL AREA: 2 BEDROOM 811 sq.ft. 377 sq.ft. 1,188 sq.ft.







N

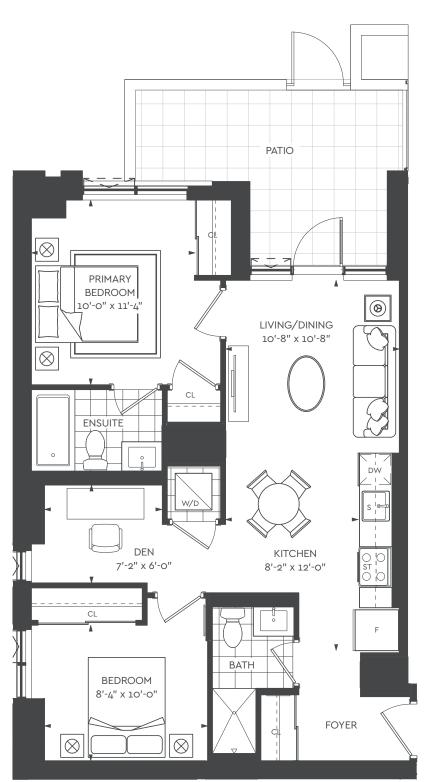


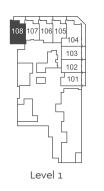
2A+D

UNIT TYPE: SUITE AREA: OUTDOOR AREA: TOTAL AREA:

2 BEDROOM + DEN 851 sq.ft. 138 sq.ft. 989 sq.ft.







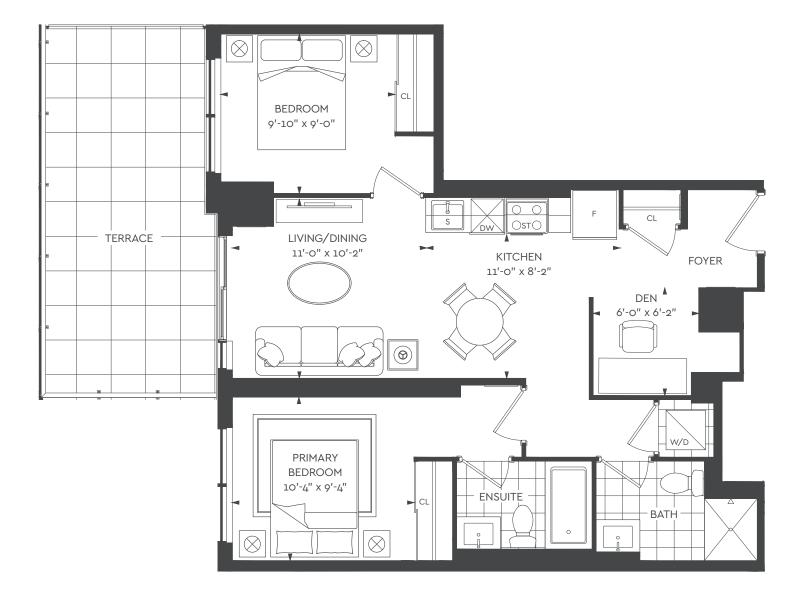
N

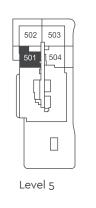


2B+D

UNIT TYPE: SUITE AREA: OUTDOOR AREA: TOTAL AREA: 2 BEDROOM + DEN 821 sq.ft. 195 sq.ft. 1,016 sq.ft.







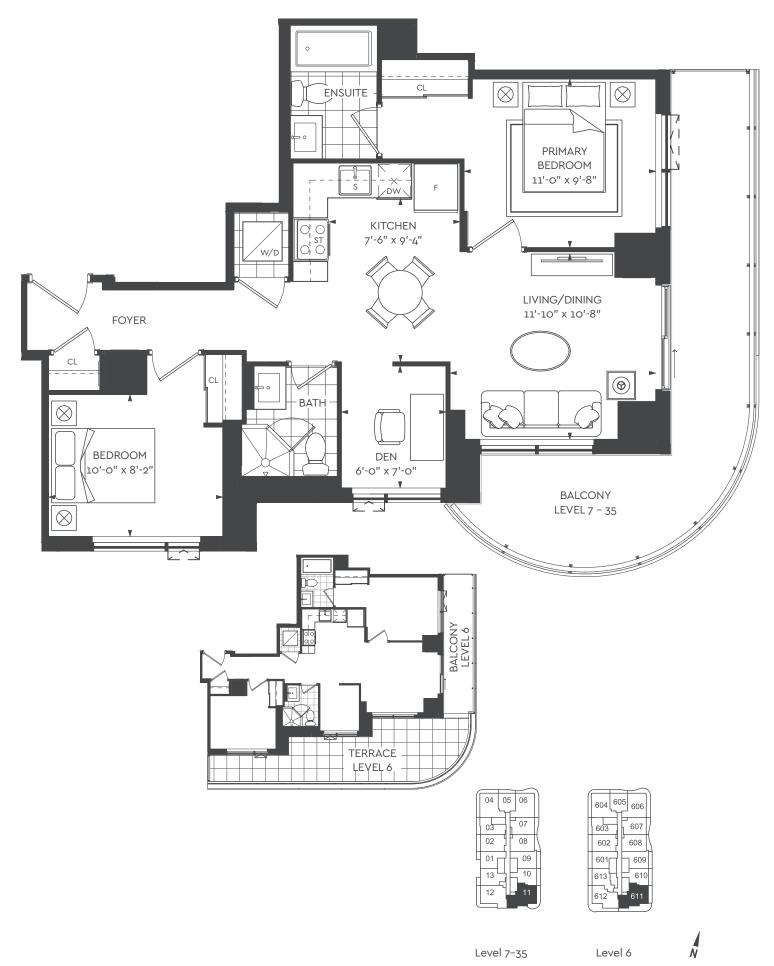
N



2D+D

UNIT TYPE: SUITE AREA: OUTDOOR AREA: TOTAL AREA: 2 BEDROOM + DEN 805 sq.ft. 179-367 sq.ft. 984-1,172 sq.ft.



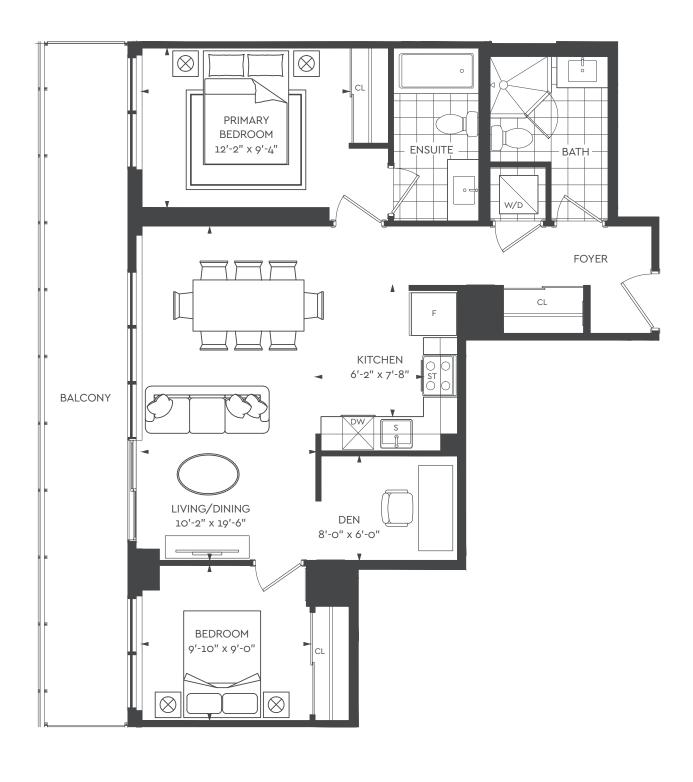


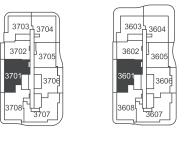


2E+D

UNIT TYPE: SUITE AREA: OUTDOOR AREA: TOTAL AREA: 2 BEDROOM + DEN 944 sq.ft. 196 sq.ft. 1,140 sq.ft.







Level 37

Level 36

N



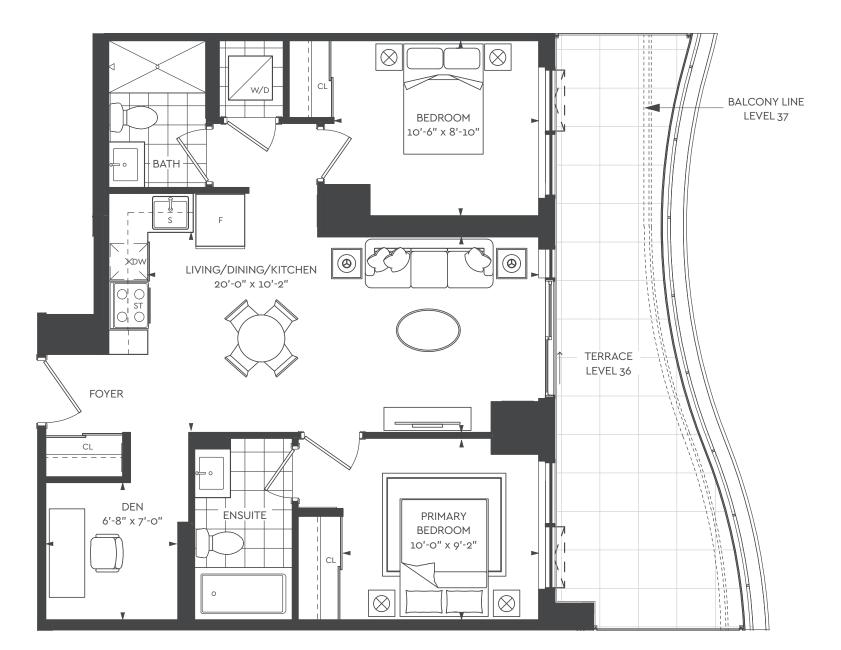
CHESTNUT HILL DEVELOPMENTS BUILDING COMMUNITIES SINCE 1981

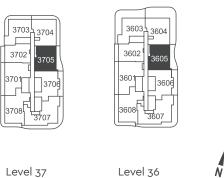
2G+D

UNIT TYPE: SUITE AREA: OUTDOOR AREA: TOTAL AREA:

2 BEDROOM + DEN 785 sq.ft. 176-207 sq.ft. 961-992 sq.ft.







Level 37

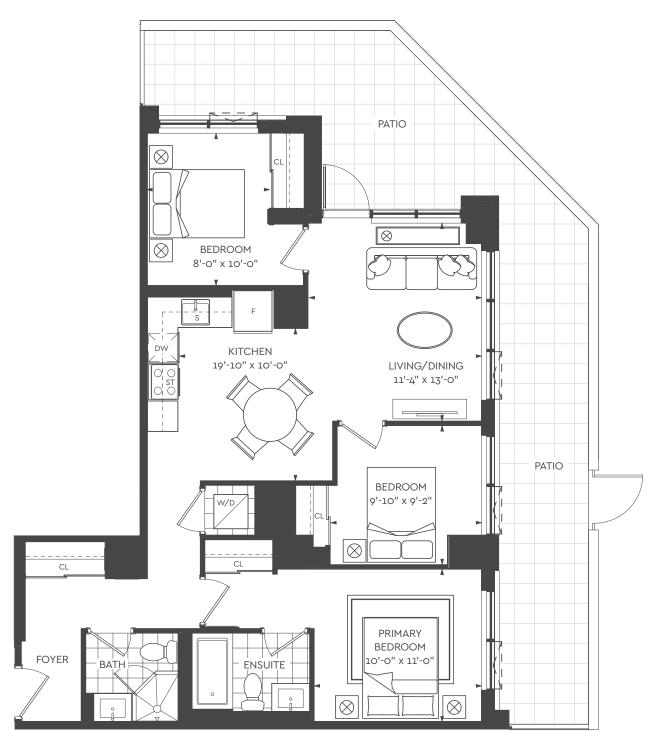
Level 36

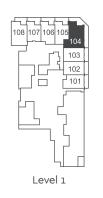
Without limiting the generality of the terms and conditions of the agreement of purchase and sale, Purchasers are advised that all prices, figures, sizes, plans, specifications and information, including without limitation the size, location, design and layout of windows, doors, walls, fixtures, closets, structures, appliances (if any), and the balcony are subject to change without notice to the Purchaser in order to comply with site conditions, municipal or governmental, structural, or architectural requirements, or for any reason at the sole, unfettered and absolute discretion of the Vendor. Unisplan and lower floors may have less floor space. Bulkheads may not be shown on the shan conditions and stated dimensions are approximate. Actual usable floor space, Bulkheads may not be shown on the shown on the stated floor area. All illustrations are artist's concept only. Furniture is depicted for illustration purposes only & are not included. The unit shown may be the reverse of the unit purchased. The exact location of any balcong (if applicable) in relation to the unit layout may differ from that shown. The locations of the building and units shown are approximate only and are subject to change without notice to the Purchaser. E. & O.E. OCTOBER 2022

CHESTNUT HILL DEVELOPMENTS BUILDING COMMUNITIES SINCE 1981

3 BEDROOM 994 sq.ft. 396 sq.ft. 1,390 sq.ft.





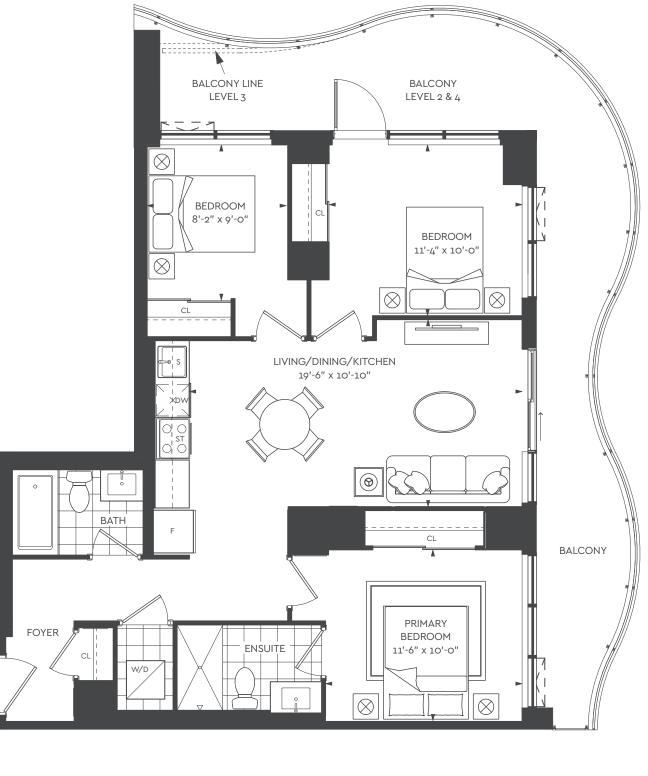


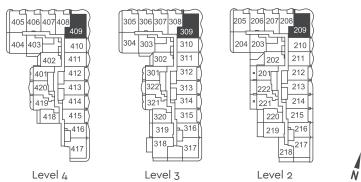
N



3 BEDROOM 967 sq.ft. 291-296 sq.ft. 1,258-1,263 sq.ft.






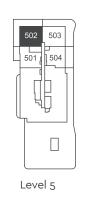


CHESTNUT HILL DEVELOPMENTS BUILDING COMPUNITIES SING ED BUI

3 BEDROOM 978 sq.ft. 701 sq.ft. 1,679 sq.ft.







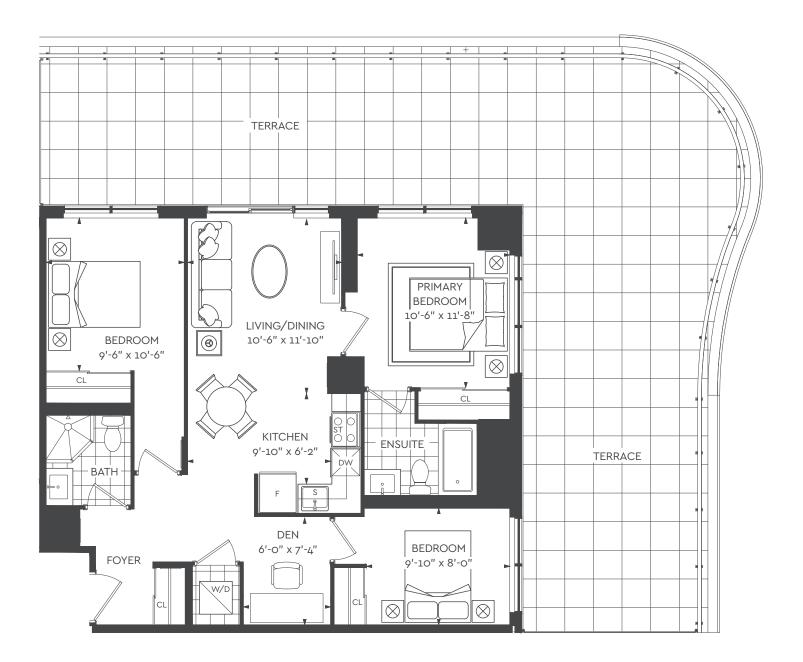
N

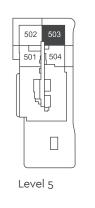


3D

UNIT TYPE: SUITE AREA: OUTDOOR AREA: TOTAL AREA: 3 BEDROOM 965 sq.ft. 844 sq.ft. 1,809 sq.ft.





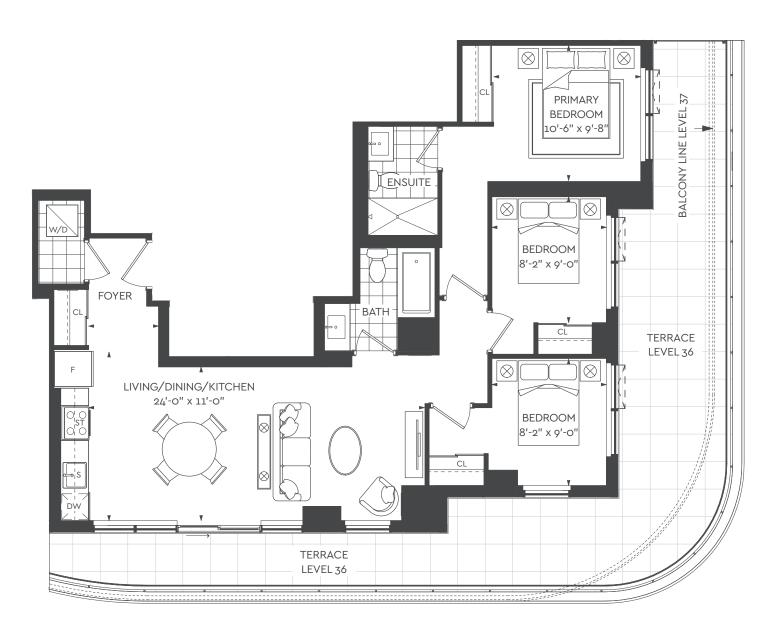


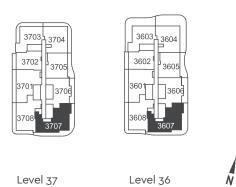
N



3 BEDROOM 1,026 sq.ft. 409-441 sq.ft. 1,435-1,467 sq.ft.





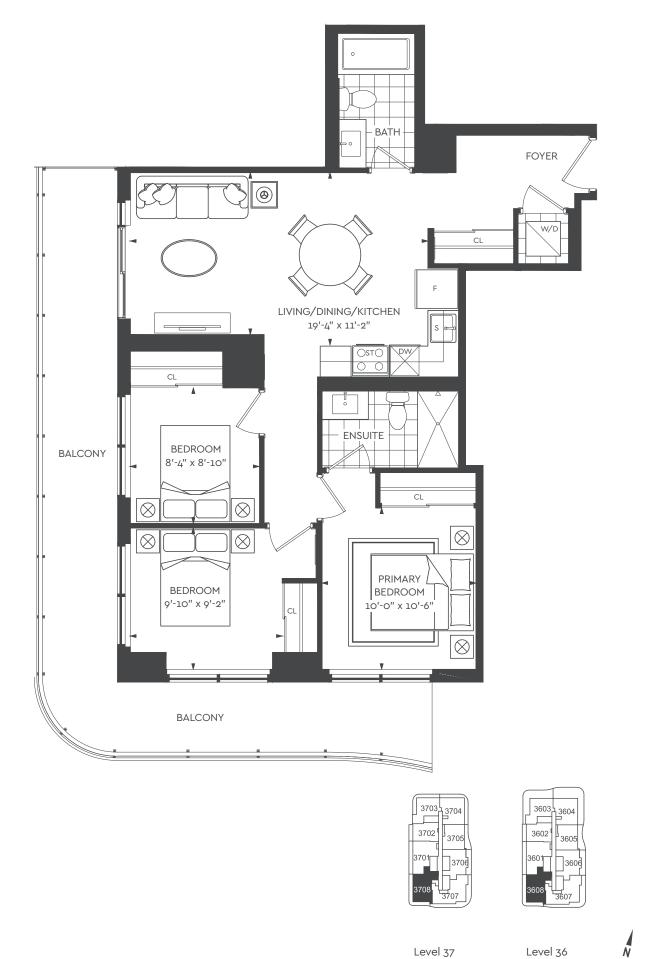




3F

UNIT TYPE: SUITE AREA: OUTDOOR AREA: TOTAL AREA: 3 BEDROOM 948 sq.ft. 276 sq.ft. 1,224 sq.ft.



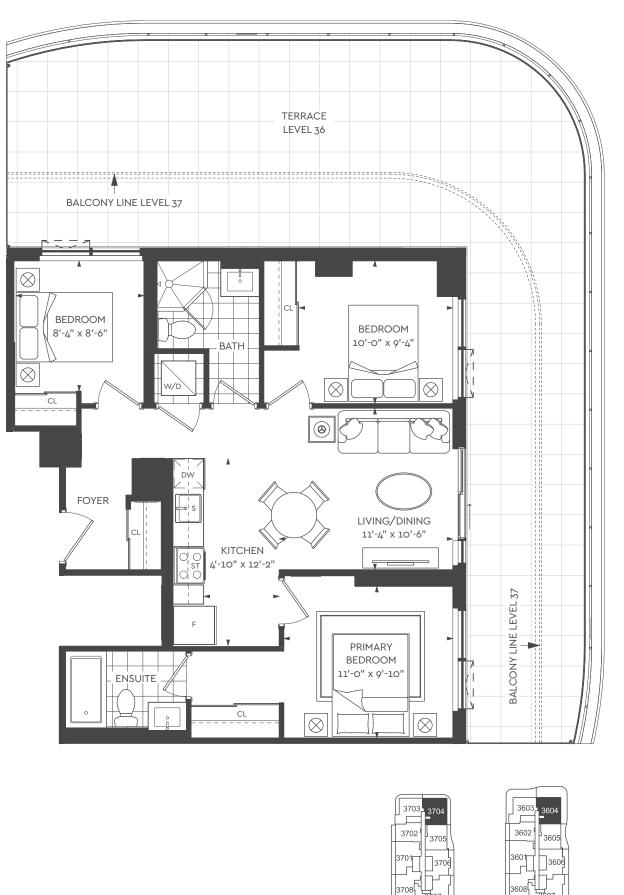


THE GRAND AT UNIVERSAL CITY



3 BEDROOM 887 sq.ft. 284-730 sq.ft. 1,171-1,617 sq.ft.





Level 37

Level 36

N

