

mattamyHOMES





As the largest privately-owned homebuilder in North America, Mattamy Homes is committed to not only building quality homes but also building them in an ideal location. For us, a thriving, familyfriendly city like Pickering is the perfect pairing for our thoughtfully designed communities. With an effortless blend of natural beauty, new adventures, and our signature level of unparalleled comfort, it's easy to see why Mattamy is returning to Seaton.

Having built over 100,000 homes, some of them in this neighbourhood, we're excited to reintroduce ourselves with Seaton Mulberry: a community where families have the chance to grow, explore, and enjoy living nestled in nature.

A Community **That Inspires**



Seaton Mulberry offers one-of-a-kind living in a connected community encased in breathtaking nature. Surrounded by the Natural Heritage System, the view from your front porch may be one of endless greenery but the community's north Pickering location means all your urban conveniences and highly rated schools are only a short drive away.

In this beautiful community of exclusively Detached Homes, featuring 1 or 2 car garages and spacious backyards, you're sure to have all the room your family needs for at-home entertaining, quiet nights in, and everything in between.



Beyond a gorgeous collection of Detached Homes, Seaton Mulberry connects you to nature, community, and thoughtfully planned amenities.

Allow each day to lead you down a new path through the expansive Natural Heritage System trails or enjoy more leisurely family time at the fully accessible community park. Local golf courses, sports courts, and playgrounds offer a wide range of ways for the whole family to stay active. Close to the 401, the 407 and downtown Pickering and Markham, you're never far from shopping, entertainment, and all the advantages of city living.

Perfectly designed, Seaton Mulberry's uniqueness can be seen in the majestic landscape, the diverse range of detached lots, and the wide variety of activities for every member of your growing family.



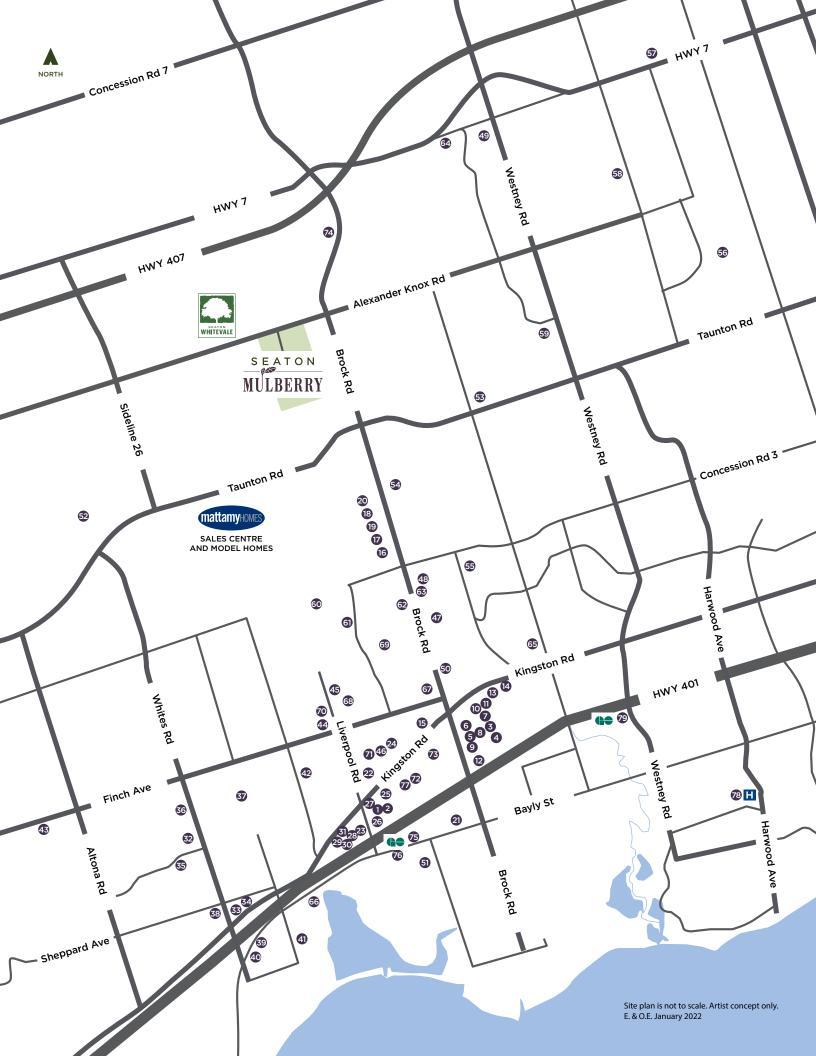
The Chance to **Make It Yours**

Naturally, your home should not only be well built, but it should also be a reflection of and tailored to your family's needs and wants. With a unique selection of floorplans to choose from, you'll be sure to find the one most suited to you.

Explore Mattamy's Architect's Choice Options for each floorplan to find the ones that will best fit and elevate your lifestyle. Add an extra bedroom for guests, a Bath Oasis for ultimate relaxation or increase the 2nd floor ceiling height for more breathing room. Our professional Design Consultants will take you through our Design Studio finishes and fixtures to help bring your dream home to life.







Amenities

BANKS RESTAURANTS SHOPPING

- 1. Pickering Town Centre
- 2. Cineplex Cinemas
- 3. Walmart Supercentre
- 4. Lowes
- 5. McDonalds
- 6. LCBO
- 7. Boston Pizza
- 8. AllStar Wings and Ribs
- 9. Dollarama
- 10. PetSmart
- 11. Toys R Us
- 12. Canadian Tire
- 13. No Frills
- 14. Tim Hortons
- 15. Swiss Chalet
- 16. Scotiabank
- 17. Royal Bank of Canada
- 18. Wild Wing
- 19. Osmows Shawarma
- 20. Mary Browns Chicken
- 21. St. Louis Bar and Grill
- 22. Starbucks
- 23. TD Bank
- 24. Bank of Montreal
- 25. CIBC
- 26. Jack Astors Bar and Grill
- 27. Moxies Grill and Bar

- 28. Loblaws
- 29. The Home Depot
- 30. Food Basics
- 31. Shoppers Drug Mart
- 32. Metro
- 33. Chuck's Roadhouse Bar & Grill
- 34. Lone Star Texas Grill

SCHOOLS

- 35. Highbush Public School
- 36. St. Mary Catholic Secondary School
- 37. Gandatsetiagon Public School
- 38. Dunbarton High School
- 39. Father Fenelon Catholic School
- 40. Fairport Beach **Public School**
- 41. Frenchman's Bay Public School
- 42. Vaughan Willard Public School
- 43. St. Isaac Jogues Catholic School
- 44. Maple Ridge Public School
- 45. Pine Ridge Secondary School
- 46. Glengrove Public School
- 47. Ecole elementaire Ronald-Marion
- 48. Saint Wilfrid Catholic School

- 49. Valley Farm Public School
- 50. Brock Elementary School
- 51. Bayview Heights Public School

PARKS & RECREATION

- 52. Whitevale Golf Club
- 53. Fox Run Golf Centre
- 54. Pickering Golf Club
- 55. Riverside Golf Course
- 56. Deer Creek Golf
- 57. Bunker Hill Golf Club
- 58. Hawthorne Valley Golf Course
- 59. Greenwood Conservation Area
- 60. Grand Valley Park
- 61. Valley Farm Ravine
- 62. Centennial Park
- 63. Southcott Park
- 64. Pickering Museum Village
- 65. Village Arena
- 66. West Shore Community Centre
- 67. Brock Ridge Community Park
- 68. Beverley Morgan Park
- 69. Major Oaks Park
- 70. Maple Ridge Park
- 71. Glengrove Park

- 72. The Esplanade Park
- 73. Diana Princess of Wales Park

CITY SERVICES

- 74. Pickering Go Bus Carpool
- 75. Service Ontario
- 76. Pickering GO Station
- 77. Pickering Public Library
- 78. Lakeridge Health Ajax Pickering Hospital
- 79. Ajax GO Station



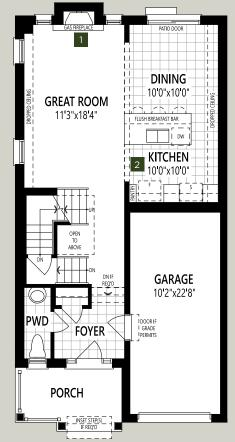
THE BELMONT



ENGLISH MANOR (EM)



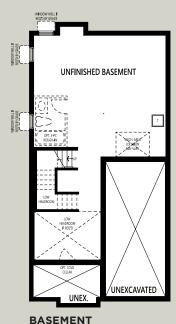
TRADITIONAL (TA) MODERN (MO)



GROUND FLOOR

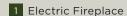


SECOND FLOOR

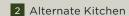


Home Office Package Available in Select Bedrooms & Dens. Please speak to your Design Consultant for more information.

GROUND FLOOR OPTIONS









SECOND FLOOR OPTION

Bedroom 4 In Lieu Of Family Room



ADDITIONAL ARCHITECT'S CHOICE OPTIONS

SECOND FLOOR OPTIONS 9' Second Floor Ceiling Package

- Approx. 12" higher ceilings
- · Taller second floor windows
- Transom over balcony doors (where applicable)
- Stair configuration and/or minor design changes may be required to accommodate
- Approx. 8'0" doors (where applicable)

BASEMENT OPTIONS Rec. Room Ready Package

- Rough-in drains in predetermined location for future 3-pc bathroom
- Deeper basement windows (where applicable)

Raised Basement Ceiling

- Approx. 12" higher ceilings
- Stair configuration and/or minor design changes may be required to accommodate
- · Incl. Rec. Room Ready Package

- Partial area under the front porch specific to the elevation purchased
- Insulated door, overhead light, floor drain, and vent

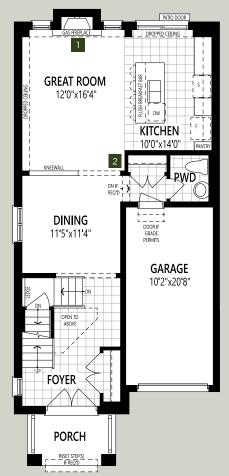
THE ELGIN



MODERN (MO)



ENGLISH MANOR (EM)



GROUND FLOOR

BEDROOM 3
9'0"x10'0"

BEDROOM 2
9'0"x10'0"

FAMILY ROOM
12'8"x11'6"
5

UNFINISHED BASEMENT

VICON STATE OF THE STAT

SECOND FLOOR

Home Office Package Available in Select Bedrooms & Dens. Please speak to your Design Consultant for more information.

GROUND FLOOR OPTIONS

1 Electric Fireplace



2 Alternate Ground Floor



Electric Fireplace (Alternate Ground Floor)



SECOND FLOOR OPTIONS

Super Shower In Main Bath



Bedroom 4 In Lieu Of Family Room



6 Alternate Second Floor w/Bath Oasis



ADDITIONAL ARCHITECT'S CHOICE OPTIONS

SECOND FLOOR OPTIONS 9' Second Floor Ceiling Package

- Approx. 12" higher ceilings
- · Taller second floor windows
- Transom over balcony doors (where applicable)
- Stair configuration and/or minor design changes may be required to accommodate
- Approx. 8'0" doors (where applicable)

BASEMENT OPTIONS Rec. Room Ready Package

- Rough-in drains in predetermined location for future 3-pc bathroom
- Deeper basement windows (where applicable)

Raised Basement Ceiling

- · Approx. 12" higher ceilings
- Stair configuration and/or minor design changes may be required to accommodate
- · Incl. Rec. Room Ready Package

- Partial area under the front porch specific to the elevation purchased
- Insulated door, overhead light, floor drain, and vent

THE SHERWOOD



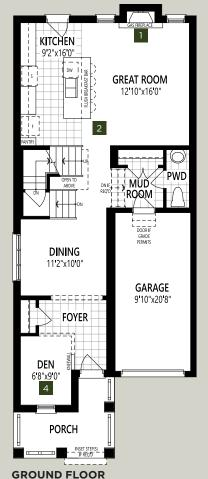
ENGLISH MANOR (EM)



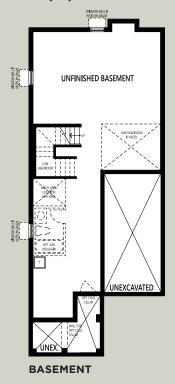
FRENCH CHATEAU (FR)



TRADITIONAL (TA)







Home Office Package Available in Select Bedrooms & Dens. Please speak to your Design Consultant for more information.

GROUND FLOOR OPTIONS

1 Electric Fireplace



Alternate Ground Floor



3 Electric Fireplace (Alternate Ground Floor)



4 Home Office In Lieu of Den



ADDITIONAL ARCHITECT'S CHOICE OPTIONS

SECOND FLOOR OPTIONS 9' Second Floor Ceiling Package

- Approx. 12" higher ceilings
- · Taller second floor windows
- Transom over balcony doors (where applicable)
- Stair configuration and/or minor design changes may be required to accommodate
- Approx. 8'0" doors (where applicable)

BASEMENT OPTIONS Rec. Room Ready Package

- Rough-in drains in predetermined location for future 3-pc bathroom
- Deeper basement windows (where applicable)

Raised Basement Ceiling

- Approx. 12" higher ceilings
- Stair configuration and/or minor design changes may be required to accommodate
- · Incl. Rec. Room Ready Package

Cold Cellar


- Partial area under the front porch specific to the elevation purchased
- Insulated door, overhead light, floor drain, and vent

SECOND FLOOR OPTIONS

Super Shower In Main Bath



6 Bath Oasis



7 Third Bath (Laundry Relocated to Basement)



THE WILLOWDALE



FRENCH CHATEAU (FR)



GROUND FLOOR



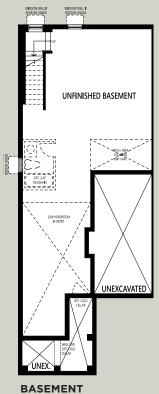
ENGLISH MANOR (EM)



MODERN (MO)



TRADITIONAL (TA)



Home Office Package Available in Select Bedrooms & Dens. Please speak to your Design Consultant for more information.

GROUND FLOOR OPTIONS

1 Electric Fireplace



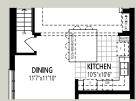
2 Alternate Gas Fireplace



Alternate Electric Fireplace



Alternate Kitchen



Home Office In Lieu Of Den




SECOND FLOOR OPTIONS

Super Shower In Main Bath



7 Bath Oasis



Third Bath



Split Windows In Primary Bedroom



ADDITIONAL ARCHITECT'S CHOICE OPTIONS

SECOND FLOOR OPTIONS 9' Second Floor Ceiling Package

- Approx. 12" higher ceilings
- · Taller second floor windows
- Transom over balcony doors (where applicable)
- Stair configuration and/or minor design changes may be required to accommodate
- Approx. 8'0" doors (where applicable)

BASEMENT OPTIONS Rec. Room Ready Package

- · Rough-in drains in predetermined location for future 3-pc bathroom
- Deeper basement windows (where applicable)

Raised Basement Ceiling

- · Approx. 12" higher ceilings
- · Stair configuration and/or minor design changes may be required to accommodate
- · Incl. Rec. Room Ready Package

- Partial area under the front porch specific to the elevation purchased
- · Insulated door, overhead light, floor drain, and vent

THE WINDERMERE



ENGLISH MANOR (EM)

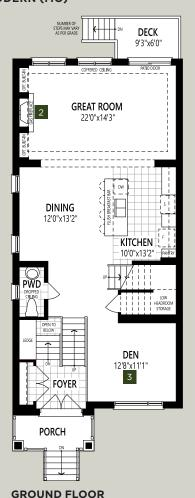


FRENCH CHATEAU (FR)

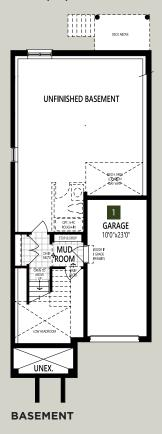


TRADITIONAL (TA)










Home Office Package Available in Select Bedrooms & Dens. Please speak to your Design Consultant for more information.

BASEMENT OPTION

1 Tandem Garage



GROUND FLOOR OPTIONS

2 Electric Fireplace

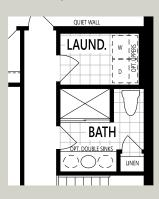


Home Office In Lieu Of Den

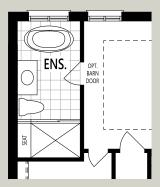


SECOND FLOOR OPTIONS

4 Super Shower In Main Bath (Laundry Tub Relocated To Basement)



5 Bath Oasis



L30E All illustrations are artist's concept. Specifications, terms and conditions are subject to change without notice. All measurements and dimensions are approximate only and not guaranteed to be exact or to scale. These floor plans and room dimensions apply to the 'Modern' elevation of this model type. Actual usable floor space may vary from the stated floor area. Note that plans and room dimensions may vary according to elevation. Plan may be built as the mirror image. "Quiet wall" (where shown) means a wall in which additional insulation has been installed. This will assist in reducing, but not eliminating, ambient sound from adjoining rooms and mechanical systems. The extent of the reduction will vary depending upon various factors including, without limitation, the presence and extent of mechanical systems located in the wall. Please consult your sales representative. E.&O.E. April 2022. Copyright 2022 - Mattamy Homes Limited.

THE VALE CORNER

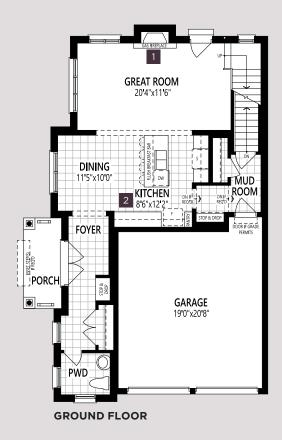




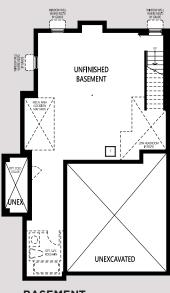
MODERN (MO)



TRADITIONAL (TA)







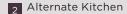
BASEMENT

Home Office Package Available in Select Bedrooms & Dens.
Please speak to your Design Consultant for more information.

GROUND FLOOR OPTIONS

1 Electric Fireplace








SECOND FLOOR OPTIONS

Super Shower In Main Bath



4 Bath Oasis



5 Third Bath



ADDITIONAL ARCHITECT'S CHOICE OPTIONS

SECOND FLOOR OPTIONS 9' Second Floor Ceiling Package

- Approx. 12" higher ceilings
- · Taller second floor windows
- Transom over balcony doors (where applicable)
- Stair configuration and/or minor design changes may be required to accommodate
- Approx. 8'0" doors (where applicable)

BASEMENT OPTIONS Rec. Room Ready Package

- Rough-in drains in predetermined location for future 3-pc bathroom
- Deeper basement windows (where applicable)

Raised Basement Ceiling

- Approx. 12" higher ceilings
- Stair configuration and/or minor design changes may be required to accommodate
- Incl. Rec. Room Ready Package

- Partial area under the front porch specific to the elevation purchased
- Insulated door, overhead light, floor drain, and vent

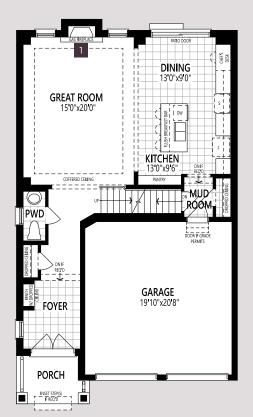
THE FALLINGBROOK



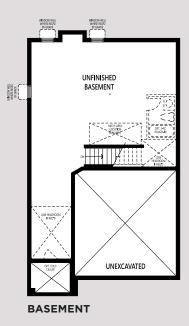
ENGLISH MANOR (EM)



TRADITIONAL (TA)








GROUND FLOOR

Home Office Package Available in Select Bedrooms & Dens. Please speak to your Design Consultant for more information.

GROUND FLOOR OPTION

1 Electric Fireplace



SECOND FLOOR OPTIONS

2 Super Shower In Main Bath



3 Bath Oasis



Third Bath (Laundry Tub Relocated To Basement)



ADDITIONAL ARCHITECT'S CHOICE OPTIONS

SECOND FLOOR OPTIONS 9' Second Floor Ceiling Package

- Approx. 12" higher ceilings
- · Taller second floor windows
- Transom over balcony doors (where applicable)
- Stair configuration and/or minor design changes may be required to accommodate
- Approx. 8'0" doors (where applicable)

BASEMENT OPTIONS Rec. Room Ready Package

- Rough-in drains in predetermined location for future 3-pc bathroom
- Deeper basement windows (where applicable)

Raised Basement Ceiling

- Approx. 12" higher ceilings
- Stair configuration and/or minor design changes may be required to accommodate
- Incl. Rec. Room Ready Package

- Partial area under the front porch specific to the elevation purchased
- Insulated door, overhead light, floor drain, and vent

THE GREENFIELD



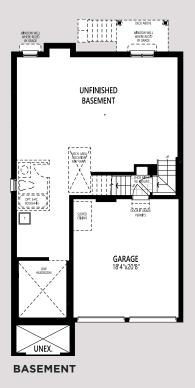
ENGLISH MANOR (EM)



TRADITIONAL (TA) MODERN (MO)





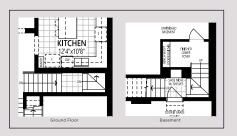


GROUND FLOOR


Home Office Package Available in Select Bedrooms & Dens. Please speak to your Design Consultant for more information.

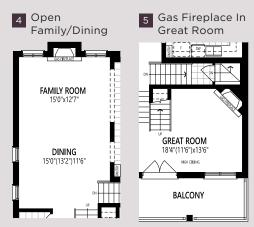
GROUND FLOOR OPTIONS











SECOND FLOOR OPTIONS





7 Bath Oasis

THE KELWOOD



FRENCH CHATEAU (FR)



ENGLISH MANOR (EM)

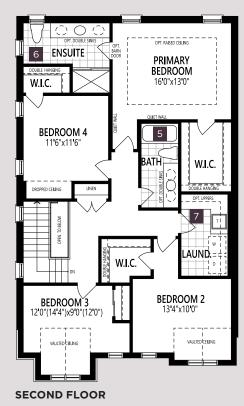


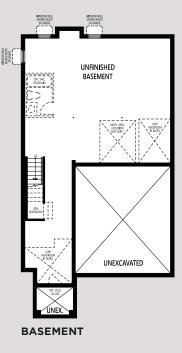
MODERN (MO)



TRADITIONAL (TA)



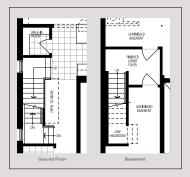




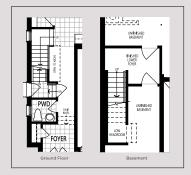
Home Office Package Available in Select Bedrooms & Dens. Please speak to your Design Consultant for more information.

GROUND FLOOR OPTIONS

The Next Step (Additional 73 sq.ft.)



2 Side Door Entry (Additional 73 sq.ft.)



3 Electric Fireplace



Alternate Ground Floor



ADDITIONAL ARCHITECT'S CHOICE OPTIONS

SECOND FLOOR OPTIONS 9' Second Floor Ceiling Package

- Approx. 12" higher ceilings
- · Taller second floor windows
- Transom over balcony doors (where applicable)
- Stair configuration and/or minor design changes may be required to accommodate
- Approx. 8'0" doors (where applicable)

BASEMENT OPTIONS Rec. Room Ready Package

- Rough-in drains in predetermined location for future 3-pc bathroom
- Deeper basement windows (where applicable)

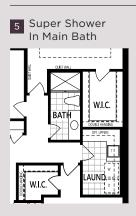
Raised Basement Ceiling

- Approx. 12" higher ceilings
- Stair configuration and/or minor design changes may be required to accommodate
- Incl. Rec. Room Ready Package

Cold Cellar

- Partial area under the front porch specific to the elevation purchased
- Insulated door, overhead light, floor drain, and vent

SECOND FLOOR OPTIONS





7 Third Bath (Laundry Tub Relocated To Basement)



2,570 sq.ft

THE ROBINSON



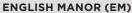
FRENCH CHATEAU (FR)



MODERN (MO)



TRADITIONAL (TA)




GROUND FLOOR



OPT. RAISED CELLING 5 ENSUITE PRIMARY BEDROOM 6 W.I.C. W.I.C. LAUNDRY BEDROOM 3 BATH BEDROOM 2 11'6"x12'4" W.I.C. W.I.C. BEDROOM 4 11'8"(9'3")x13'7"

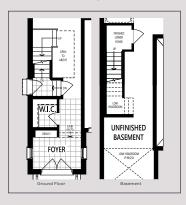
SECOND FLOOR



Home Office Package Available in Select Bedrooms & Dens. Please speak to your Design Consultant for more information.

GROUND FLOOR OPTIONS

Side Door Entry (Additional 50 sq.ft.)



2 Electric Fireplace



3 Alternate Kitchen



SECOND FLOOR OPTIONS

4 Super Shower In Main Bath



5 Bath Oasis



6 Third Bath



Family Room In Lieu of Bedroom 4



Third Bath w/Bath Oasis



ADDITIONAL ARCHITECT'S CHOICE OPTIONS

SECOND FLOOR OPTIONS 9' Second Floor Ceiling Package

- Approx. 12" higher ceilings
- · Taller second floor windows
- Transom over balcony doors (where applicable)
- Stair configuration and/or minor design changes may be required to accommodate
- Approx. 8'0" doors (where applicable)

BASEMENT OPTIONS Rec. Room Ready Package

- Rough-in drains in predetermined location for future 3-pc bathroom
- Deeper basement windows (where applicable)

Raised Basement Ceiling

- Approx. 12" higher ceilings
- Stair configuration and/or minor design changes may be required to accommodate
- Incl. Rec. Room Ready Package

- Partial area under the front porch specific to the elevation purchased
- Insulated door, overhead light, floor drain, and vent

2,691 sq.ft

THE VALLEYVIEW



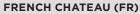
ENGLISH MANOR (EM)

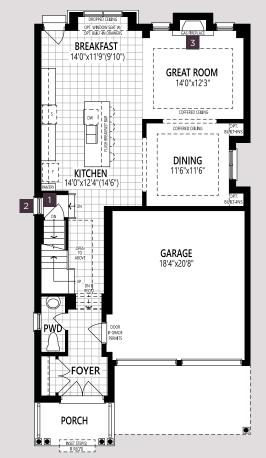


MODERN (MO)

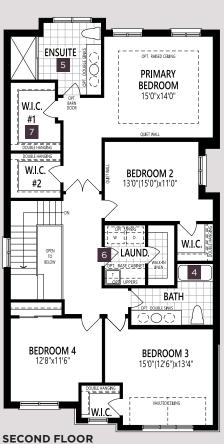


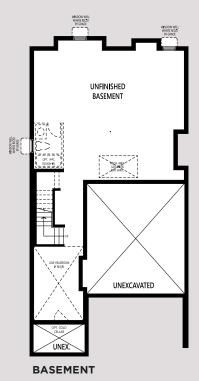
TRADITIONAL (TA)





GROUND FLOOR







Home Office Package Available in Select Bedrooms & Dens. Please speak to your Design Consultant for more information.

GROUND FLOOR OPTIONS

The Next Step
(Additional 83 sq.ft.)



2 Side Door Entry (Additional 83 sq.ft.)



3 Electric Fireplace



SECOND FLOOR OPTIONS

Super Shower In Main Bath



5 Bath Oasis



Third Bath
(Laundry Tub Relocated
To Basement)



7 4 Bedroom & 3 Bath w/Family Room



8 Super Shower in Main Bath (4 Bedroom & 3 Bath w/Family Room)



9 Bath Oasis (4 Bedroom & 3 Bath w/Family Room)



O Bedroom 5 In Lieu Of Family Room (4 Bedroom & 3 Bath w/Family Room)



ADDITIONAL ARCHITECT'S CHOICE OPTIONS

SECOND FLOOR OPTIONS 9' Second Floor Ceiling Package

- Approx. 12" higher ceilings
- · Taller second floor windows
- Transom over balcony doors (where applicable)
- Stair configuration and/or minor design changes may be required to accommodate
- Approx. 8'0" doors (where applicable)

BASEMENT OPTIONS Rec. Room Ready Package

- Rough-in drains in predetermined location for future 3-pc bathroom
- Deeper basement windows (where applicable)

Raised Basement Ceiling

- Approx. 12" higher ceilings
- Stair configuration and/or minor design changes may be required to accommodate
- Incl. Rec. Room Ready Package

- Partial area under the front porch specific to the elevation purchased
- Insulated door, overhead light, floor drain, and vent

THE HAZELWOOD



TRADITIONAL (TA)



ENGLISH MANOR (EM)



FRENCH CHATEAU (FR)



MODERN (MO)



GROUND FLOOR

Home Office Package Available in Select Bedrooms & Dens. Please speak to your Design Consultant for more information.

GROUND FLOOR OPTIONS










3 Electric Fireplace



Bow Window
w/Alternate Gas Fireplace



Bow Window w/Alternate Electric Fireplace









ADDITIONAL ARCHITECT'S CHOICE OPTIONS

GROUND FLOOR OPTIONS 10' Ground Floor Ceiling Package

- Approx. 12" higher ceilings
- Taller ground floor windows
- Transom over garden/patio doors (where applicable)
- Stair configuration and/or minor design changes may be required to accommodate
- Approx. 8'0" doors (where applicable)

BASEMENT OPTIONS Rec. Room Ready Package

- Rough-in drains in predetermined location for future 3-pc bathroom
- Deeper basement windows (where applicable)

Raised Basement Ceiling

- Approx. 12" higher ceilings
- Stair configuration and/or minor design changes may be required to accommodate
- Incl. Rec. Room Ready Package

Cold Cellar

- Partial area under the front porch specific to the elevation purchased
- Insulated door, overhead light, floor drain, and vent

SECOND FLOOR OPTIONS



9 Third Bath



10 4 Bedroom w/Family Room & 3 Bath Plan



5 Bedroom & 3 Bath Plan



THE MAPLE RIDGE





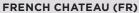
ENGLISH MANOR (EM)

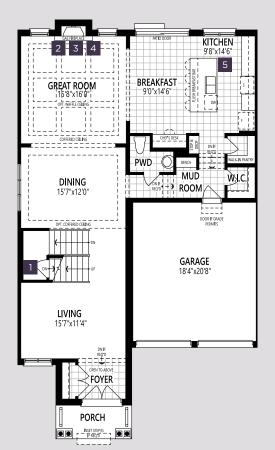


MODERN (MO)



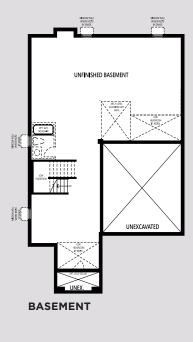
TRADITIONAL (TA)





W.I.C. ENSUITE PRIMARY BEDROOM 14'0"x16'0" W.I.C. BEDROOM 2 BEDROOM 4 12'0"x12'2 W.I.C. BATH BEDROOM 3 AUND. FAMILY ROOM 15'7"x11'4"

SECOND FLOOR

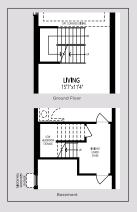


GROUND FLOOR

Home Office Package Available in Select Bedrooms & Dens. Please speak to your Design Consultant for more information.

GROUND FLOOR OPTIONS


The Next Step (Additional 82 sq.ft.)



2 Electric Fireplace



Bow Window w/Alternate Gas Fireplace



Bow Window w/Alternate Electric Fireplace



5 Alternate Kitchen



ADDITIONAL ARCHITECT'S CHOICE OPTIONS

GROUND FLOOR OPTIONS 10' Ground Floor Ceiling Package

- Approx. 12" higher ceilings
- Taller ground floor windows
- Transom over garden/patio doors (where applicable)
- Stair configuration and/or minor design changes may be required to accommodate
- Approx. 8'0" doors (where applicable)

BASEMENT OPTIONS Rec. Room Ready Package

- Rough-in drains in predetermined location for future 3-pc bathroom
- Deeper basement windows (where applicable)

Raised Basement Ceiling

- Approx. 12" higher ceilings
- Stair configuration and/or minor design changes may be required to accommodate
- Incl. Rec. Room Ready Package

Cold Cellar

- Partial area under the front porch specific to the elevation purchased
- Insulated door, overhead light, floor drain, and vent

SECOND FLOOR OPTIONS

6 Super Shower In Main Bath



5 Bedroom & 3 Bath Plan



8 Super Shower In Main Bath (5 Bedroom & 3 Bath Plan)



THE ROSEBANK



FRENCH CHATEAU (FR)

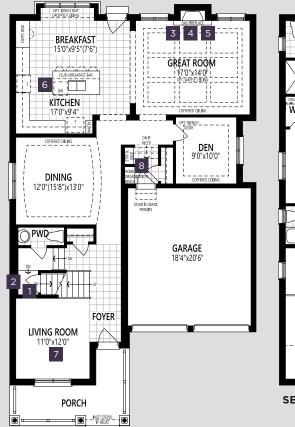


MODERN (MO)

TRADITIONAL (TA)



ENGLISH MANOR (EM)




STACT VI COURT SIGNA LINE SIGNA W.I.C. UNFINISHED BASEMENT PRIMARY BEDROOM ENSUITE WADOWNELL WHEN NOTO BICACO W.I.C. W.I.C. BEDROOM 2 14'0"x11'0' BEDROOM 4 12'1"x11'0" UNEXCAVATED w.i.c. BATH LAUNDRY 10 BEDROOM 3 12'6"x13'8' **BASEMENT** FAMILY ROOM 11'0"(16'0")x12'4" **SECOND FLOOR**

GROUND FLOOR


Home Office Package Available in Select Bedrooms & Dens. Please speak to your Design Consultant for more information.

GROUND FLOOR OPTIONS


The Next Step (Additional 97 sq.ft.)








3 Electric Fireplace



Bow Window w/Alternate Gas Fireplace



5 Bow Window w/Alternate Electric Fireplace







7 Home Office In Lieu Of Living Room



8 Alternate Mudroom



ADDITIONAL ARCHITECT'S CHOICE OPTIONS

GROUND FLOOR OPTIONS 10' Ground Floor Ceiling Package

- Approx. 12" higher ceilings
- · Taller ground floor windows
- Transom over garden/patio doors (where applicable)
- Stair configuration and/or minor design changes may be required to accommodate
- Approx. 8'0" doors (where applicable)

BASEMENT OPTIONS Rec. Room Ready Package

- Rough-in drains in predetermined location for future 3-pc bathroom
- Deeper basement windows (where applicable)

Raised Basement Ceiling

- Approx. 12" higher ceilings
- Stair configuration and/or minor design changes may be required to accommodate
- Incl. Rec. Room Ready Package

Cold Cellar

- Partial area under the front porch specific to the elevation purchased
- Insulated door, overhead light, floor drain, and vent

SECOND FLOOR OPTIONS







5 Bedroom & 3 Bath Plan



THE SPRINGWELL



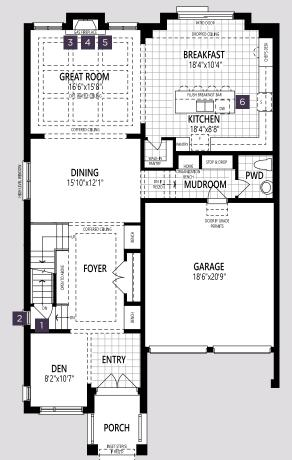
ENGLISH MANOR (EM)



FRENCH CHATEAU (FR)



TRADITIONAL (TA)



GROUND FLOOR




Home Office Package Available in Select Bedrooms & Dens. Please speak to your Design Consultant for more information.

GROUND FLOOR OPTIONS

The Next Step (Additional 86 sq.ft.)




Side Door Entry (Additional 86 sq.ft.)




Electric Fireplace



Bow Window w/Alternate Gas Fireplace



Bow Window w/Alternate Electric Fireplace



6 Alternate Kitchen



ADDITIONAL ARCHITECT'S CHOICE OPTIONS

GROUND FLOOR OPTIONS 10' Ground Floor Ceiling Package

- Approx. 12" higher ceilings
- Taller ground floor windows
- Transom over garden/patio doors (where applicable)
- Stair configuration and/or minor design changes may be required to accommodate
- Approx. 8'0" doors (where applicable)

BASEMENT OPTIONS Rec. Room Ready Package

- Rough-in drains in predetermined location for future 3-pc bathroom
- Deeper basement windows (where applicable)

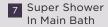
Raised Basement Ceiling

- Approx. 12" higher ceilings
- Stair configuration and/or minor design changes may be required to accommodate
- Incl. Rec. Room Ready Package

Cold Cellar

- Partial area under the front porch specific to the elevation purchased
- Insulated door, overhead light, floor drain, and vent

SECOND FLOOR OPTIONS





8 Third Bath



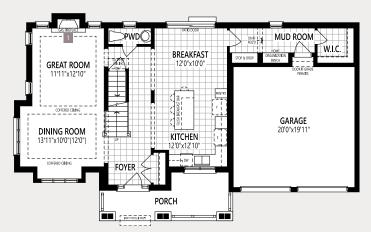
9 Bedroom 5 In Lieu Of Family Room



THE HARWYN



ENGLISH MANOR (EM)



BEDROOM 4

12:2'x10'1"

BEDROOM 3

142'x10'0"

BEDROOM 2

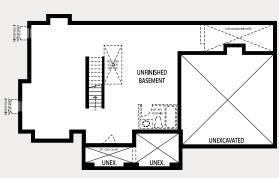
10'7'x9'11"

WALESCAIRG

WALESCAIRG

WALESCAIRG

GROUND FLOOR



BASEMENT

Home Office Package Available in Select Bedrooms & Dens. Please speak to your Design Consultant for more information.

GROUND FLOOR OPTION





ADDITIONAL ARCHITECT'S CHOICE OPTIONS

BASEMENT OPTIONS Rec. Room Ready Package

- Rough-in drains in predetermined location for future 3-pc bathroom
- Deeper basement windows (where applicable)

Raised Basement Ceiling

- Approx. 12" higher ceilings
- Stair configuration and/or minor design changes may be required to accommodate
- Incl. Rec. Room Ready Package

- Partial area under the front porch specific to the elevation purchased
- Insulated door, overhead light, floor drain, and vent

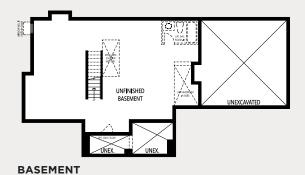
THE WOODROW



MODERN (MO)



GROUND FLOOR



Home Office Package Available in Select Bedrooms & Dens. Please speak to your Design Consultant for more information.

GROUND FLOOR OPTION





ADDITIONAL ARCHITECT'S CHOICE OPTIONS

BASEMENT OPTIONS Rec. Room Ready Package

- Rough-in drains in predetermined location for future 3-pc bathroom
- Deeper basement windows (where applicable)

Raised Basement Ceiling

- Approx. 12" higher ceilings
- Stair configuration and/or minor design changes may be required to accommodate
- Incl. Rec. Room Ready Package

- Partial area under the front porch specific to the elevation purchased
- Insulated door, overhead light, floor drain, and vent





- mattamyhomes.com -