1A



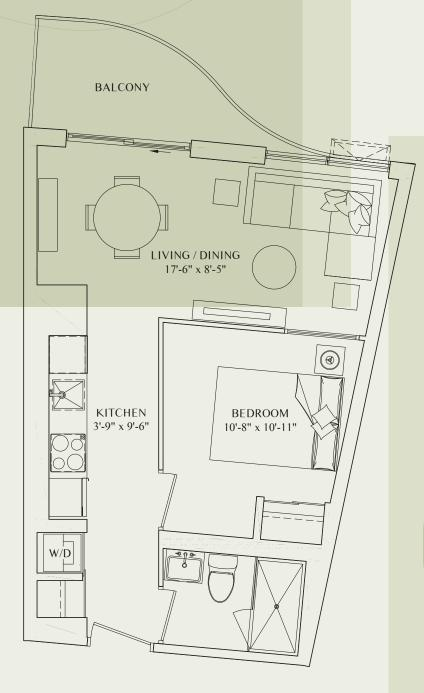
SUITE: 459 SQ.FT. | BALCONY: 86-107 SQ.FT. 1 BEDROOM, 1 BATHROOM NORTHWEST FACING

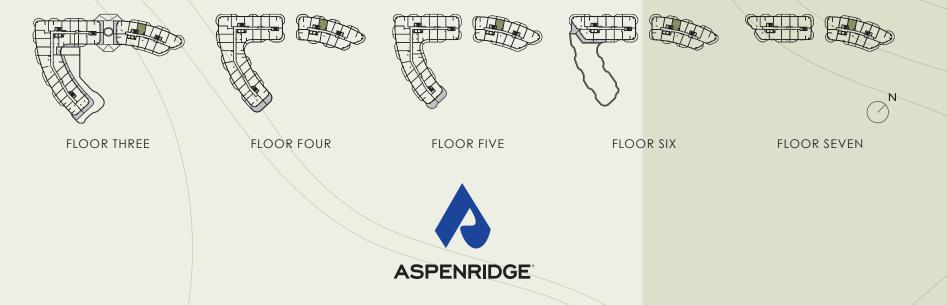




SUITE: 461 SQ.FT. | BALCONY: 57-83 SQ.FT. 1 BEDROOM, 1 BATHROOM NORTHWEST FACING

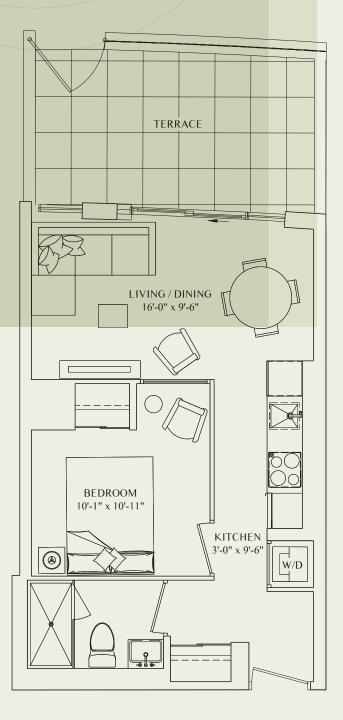






10

SUITE: 466 SQ.FT. | TERRACE: 154 SQ.FT. 1 BEDROOM, 1 BATHROOM NORTHWEST FACING



FLOOR ONE

ASPENRIDGE

Illustrations are not to scale. materials, specifications and floorplans are subject to change without notice. All renderings are artist's concept only. All areas and stated room dimensions are approximate. Actual usable floor space may vary from the stated floor area. Floor area measured in accodance with Tarion warranty corporation. E. & O.E. Balcony sizes and configuration vary depending on floor level locations. October 2023.

LIK

1D



SUITE: 467 SQ.FT. | TERRACE: 189 SQ.FT. 1 BEDROOM, 1 BATHROOM NORTHWEST FACING

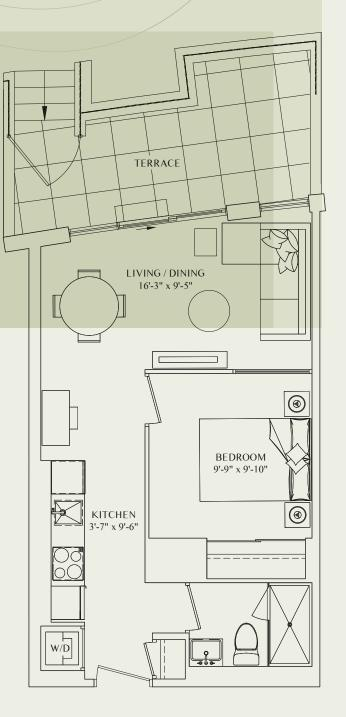




1E

SUITE: 481 SQ.FT. | TERRACE: 140 SQ.FT. 1 BEDROOM, 1 BATHROOM NORTHWEST FACING





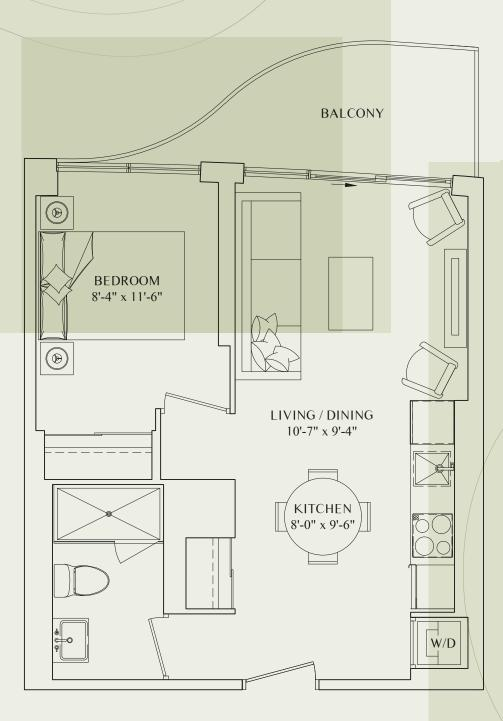


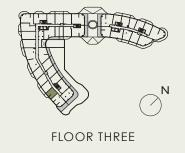
ASPENRIDGE

LIK

SUITE: 483 SQ.FT. | BALCONY: 67 SQ.FT. 1 BEDROOM, 1 BATHROOM SOUTH FACING

1**F**







1G



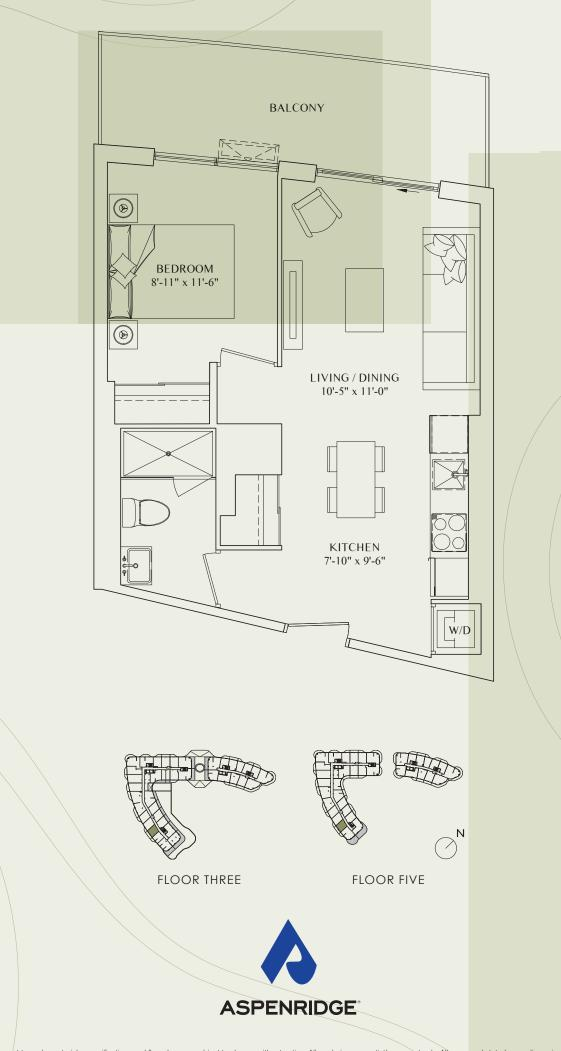
SUITE: 498 SQ.FT. | BALCONY: 58-87 SQ.FT. 1 BEDROOM, 1 BATHROOM NORTHWEST FACING



1H



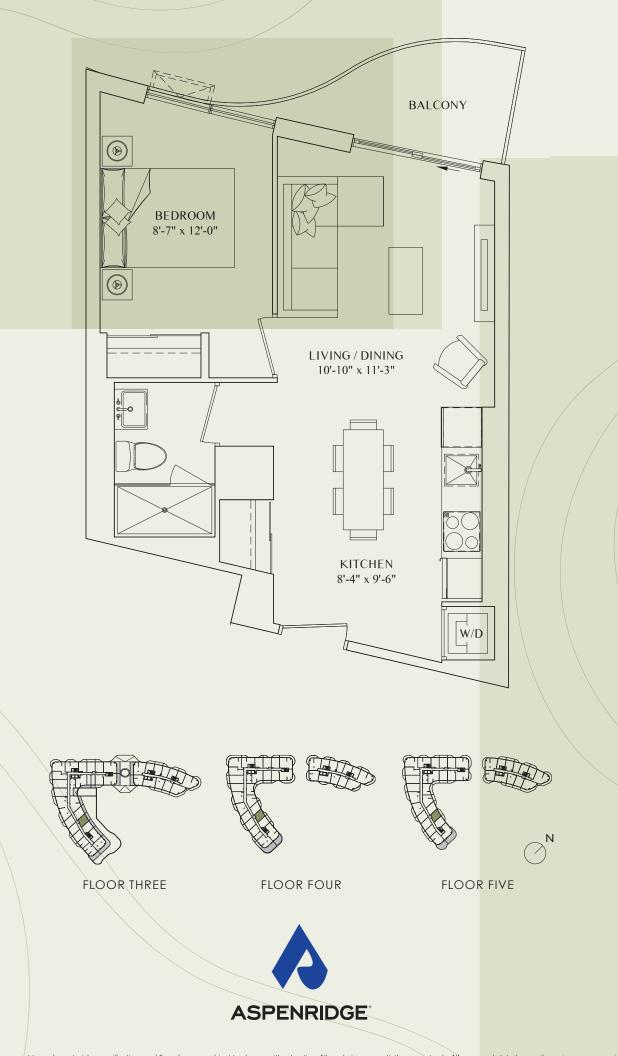
SUITE: 499 SQ.FT. | BALCONY: 119 SQ.FT. 1 BEDROOM, 1 BATHROOM SOUTH FACING



1J



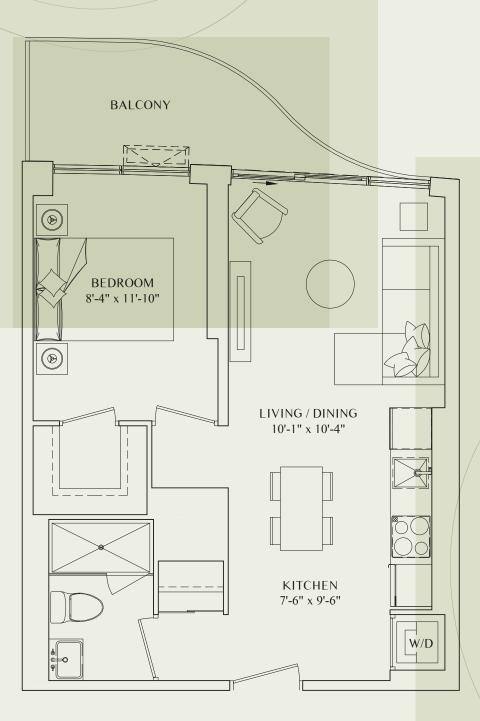
SUITE: 502 SQ.FT. | BALCONY: 51-135 SQ.FT. 1 BEDROOM, 1 BATHROOM NORTH FACING

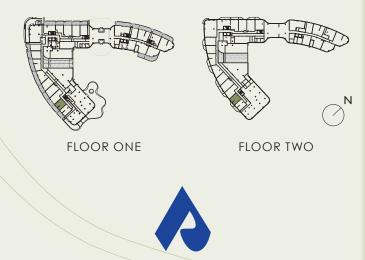


1K



SUITE: 506 SQ.FT. | BALCONY: 71 SQ.FT. | TERRACE: 191 SQ.FT. 1 BEDROOM, 1 BATHROOM SOUTH FACING



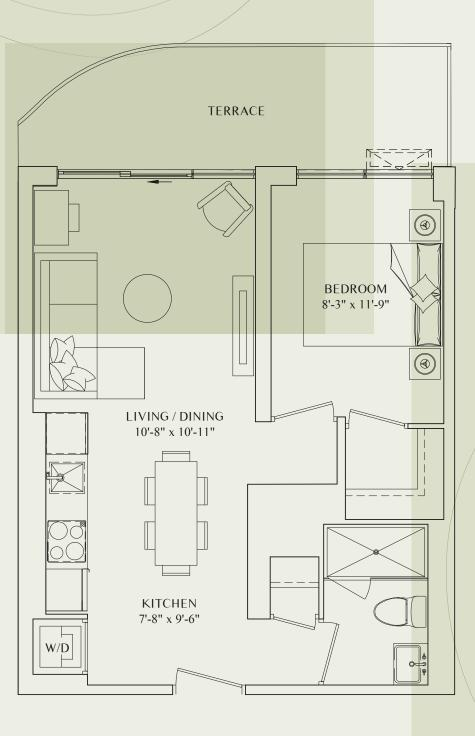


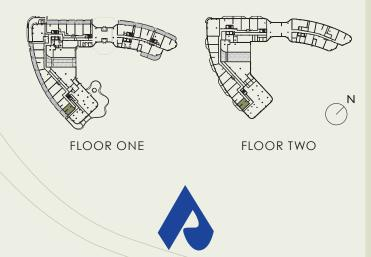
ASPENRIDGE



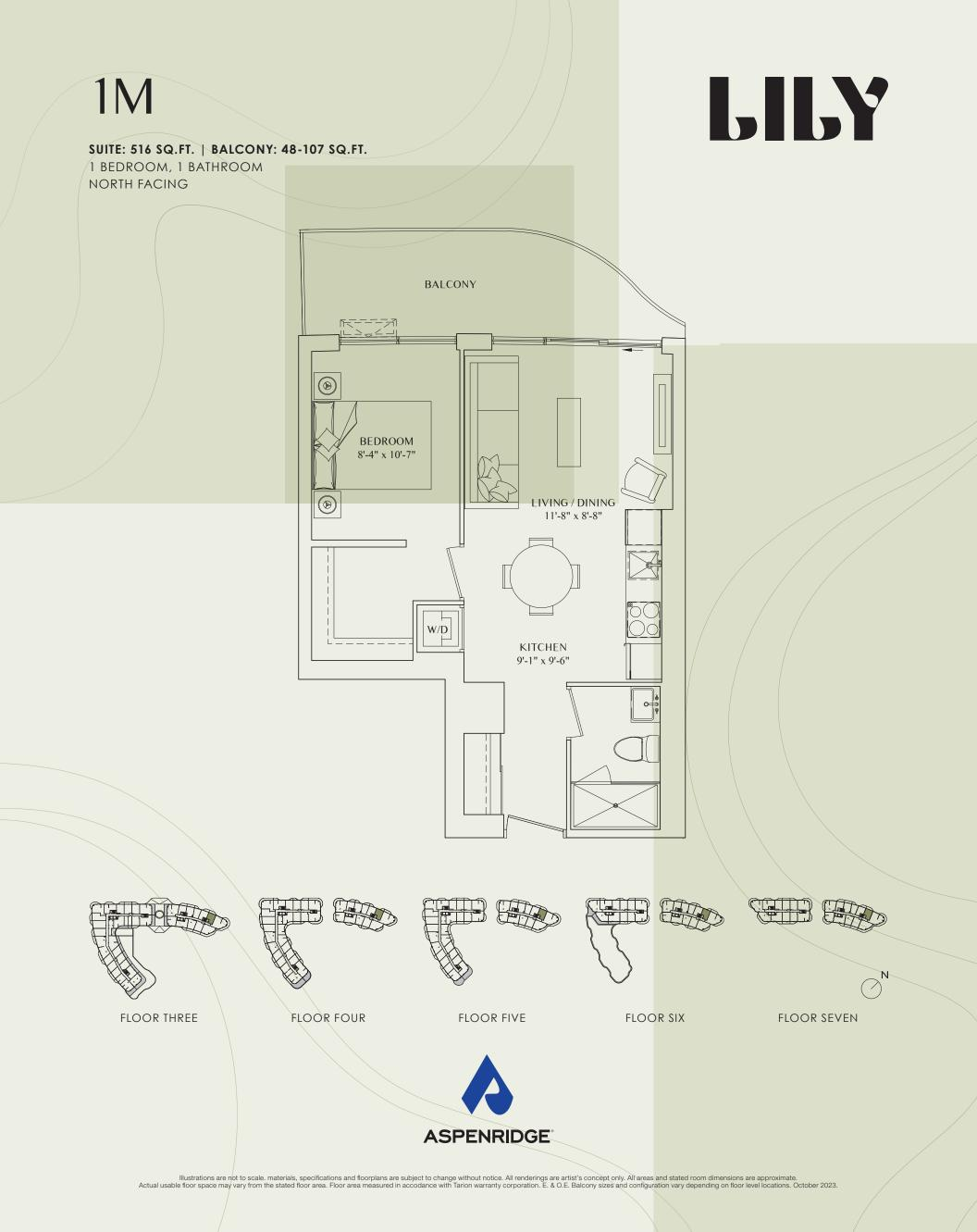
SUITE: 511 SQ.FT. | BALCONY: 115 SQ.FT. | TERRACE: 191 SQ.FT. 1 BEDROOM, 1 BATHROOM SOUTH FACING

1L





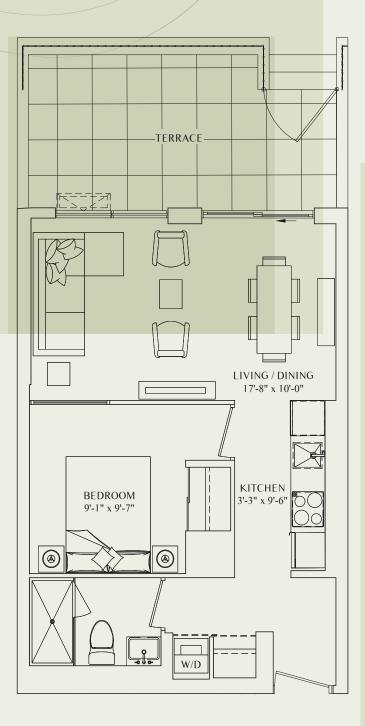
ASPENRIDGE



1N



SUITE: 520 SQ.FT. | TERRACE: 163 SQ.FT. 1 BEDROOM, 1 BATHROOM NORTHWEST FACING

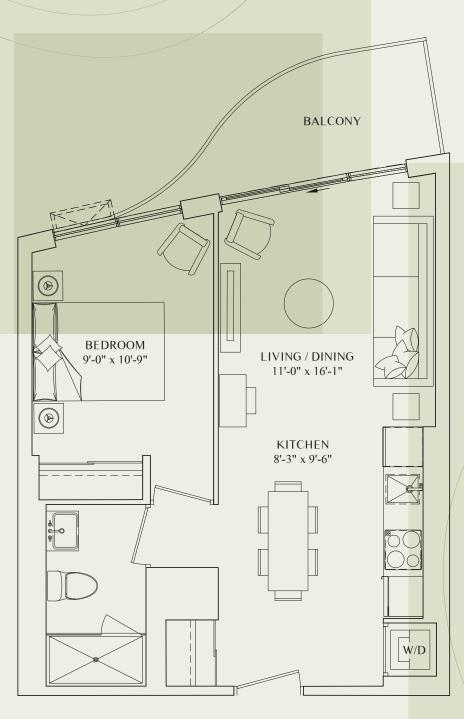


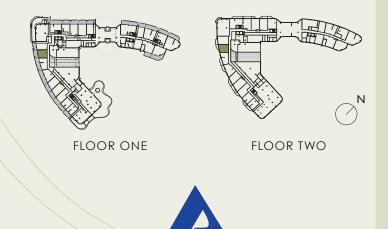




LIK

SUITE: 526 SQ.FT. | BALCONY: 66 SQ.FT. | TERRACE: 173 SQ.FT. 1 BEDROOM, 1 BATHROOM SOUTHWEST FACING





Illustrations are not to scale. materials, specifications and floorplans are subject to change without notice. All renderings are artist's concept only. All areas and stated room dimensions are approximate. Actual usable floor space may vary from the stated floor area. Floor area measured in accodance with Tarion warranty corporation. E. & O.E. Balcony sizes and configuration vary depending on floor level locations. October 2023.

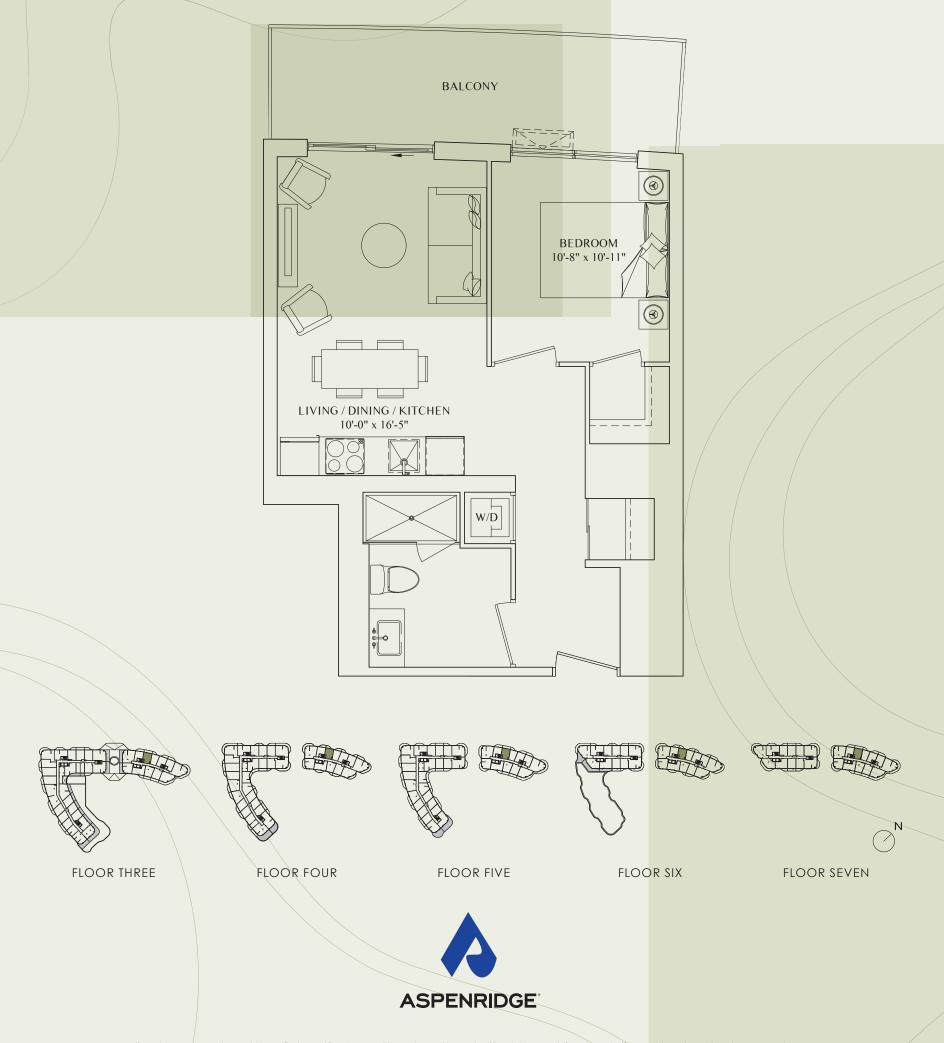
ASPENRIDGE

1P

1Q(BF)

LIK

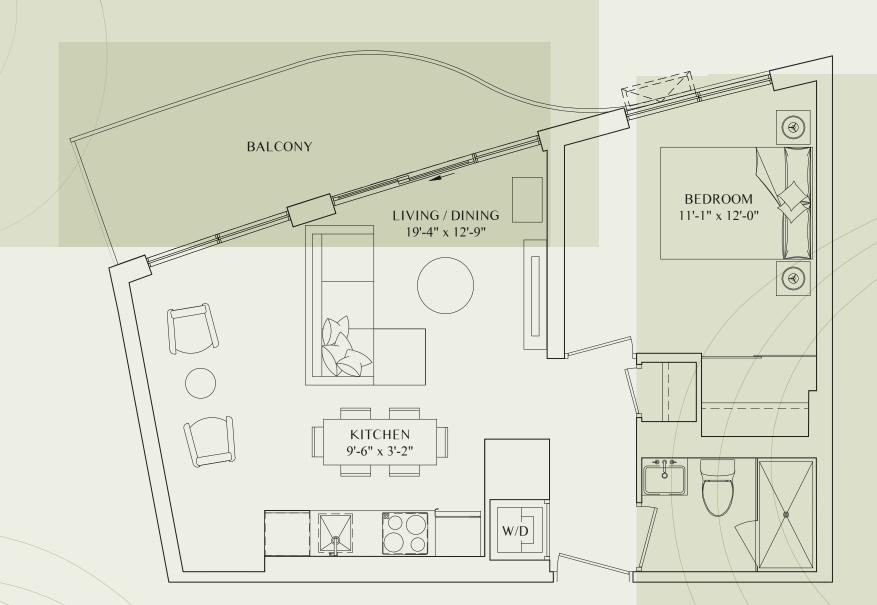
SUITE: 530 SQ.FT. | BALCONY: 65-124 SQ.FT. 1 BEDROOM, 1 BATHROOM NORTHWEST FACING

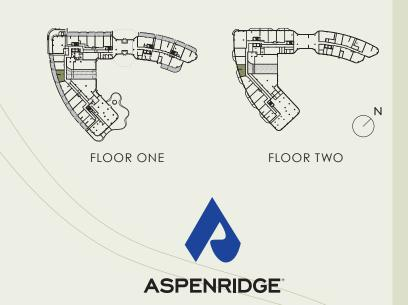


1R



SUITE: 565 SQ.FT. | BALCONY: 103 SQ.FT. | TERRACE: 299 SQ.FT. 1 BEDROOM, 1 BATHROOM SOUTHWEST FACING

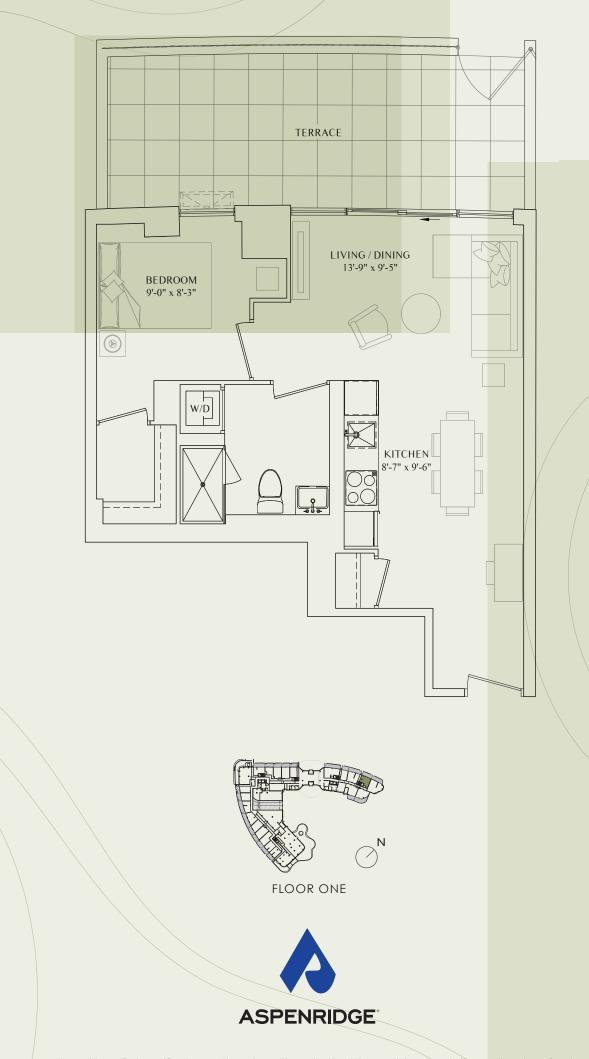




1S(BF)



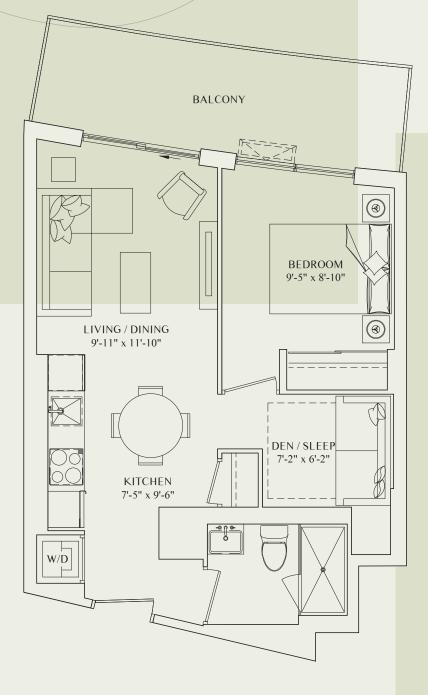
SUITE: 584 SQ.FT. | TERRACE: 236 SQ.FT. 1 BEDROOM, 1 BATHROOM NORTHWEST FACING

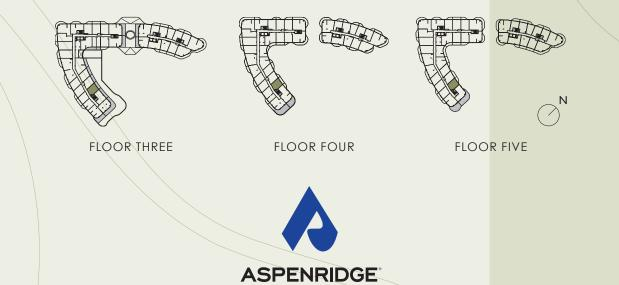


SUITE: 529 SQ.FT. | BALCONY/TERRACE: 73-132 SQ.FT. 1 BEDROOM, 1 BATHROOM NORTHWEST FACING

1A-D



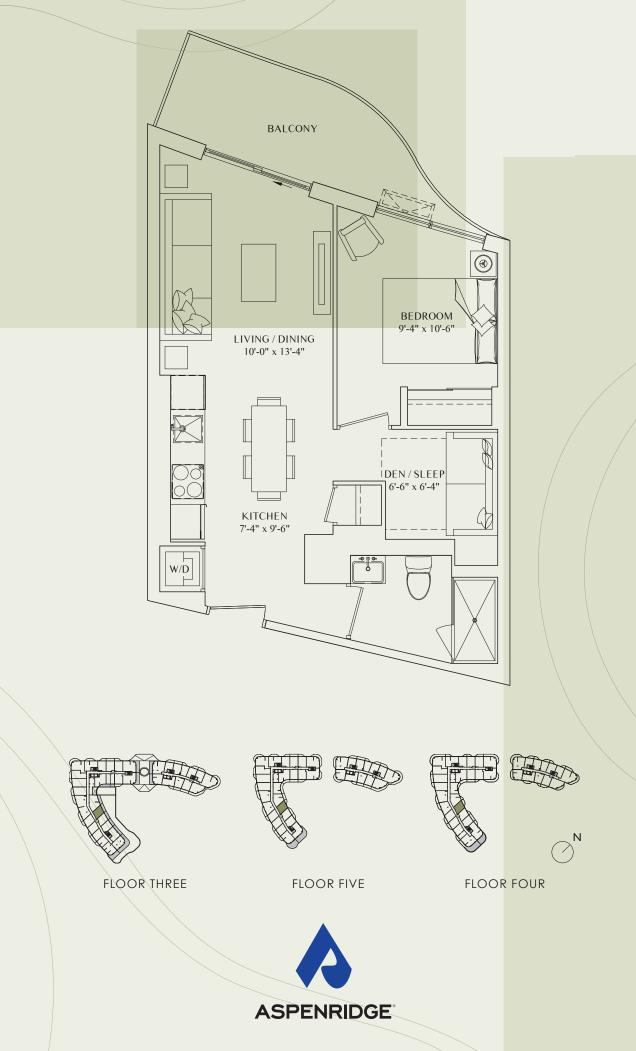




SUITE: 536 SQ.FT. | BALCONY/TERRACE: 51-138 SQ.FT. 1 BEDROOM, 1 BATHROOM NORTHWEST FACING

1**B-D**

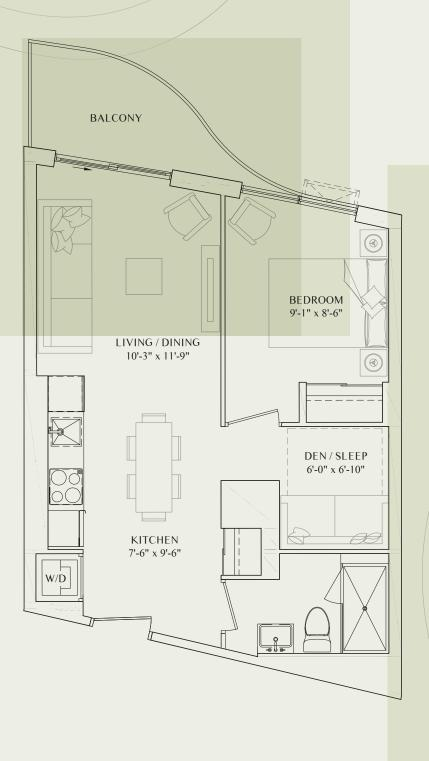
LIK



SUITE: 536 SQ.FT. | BALCONY: 57-102 SQ.FT. 1 BEDROOM, 1 BATHROOM NORTHWEST FACING

1C-D







1D-D

LIK

SUITE: 543 SQ.FT. | BALCONY: 72-95 SQ.FT. 1 BEDROOM, 1 BATHROOM NORTHWEST FACING







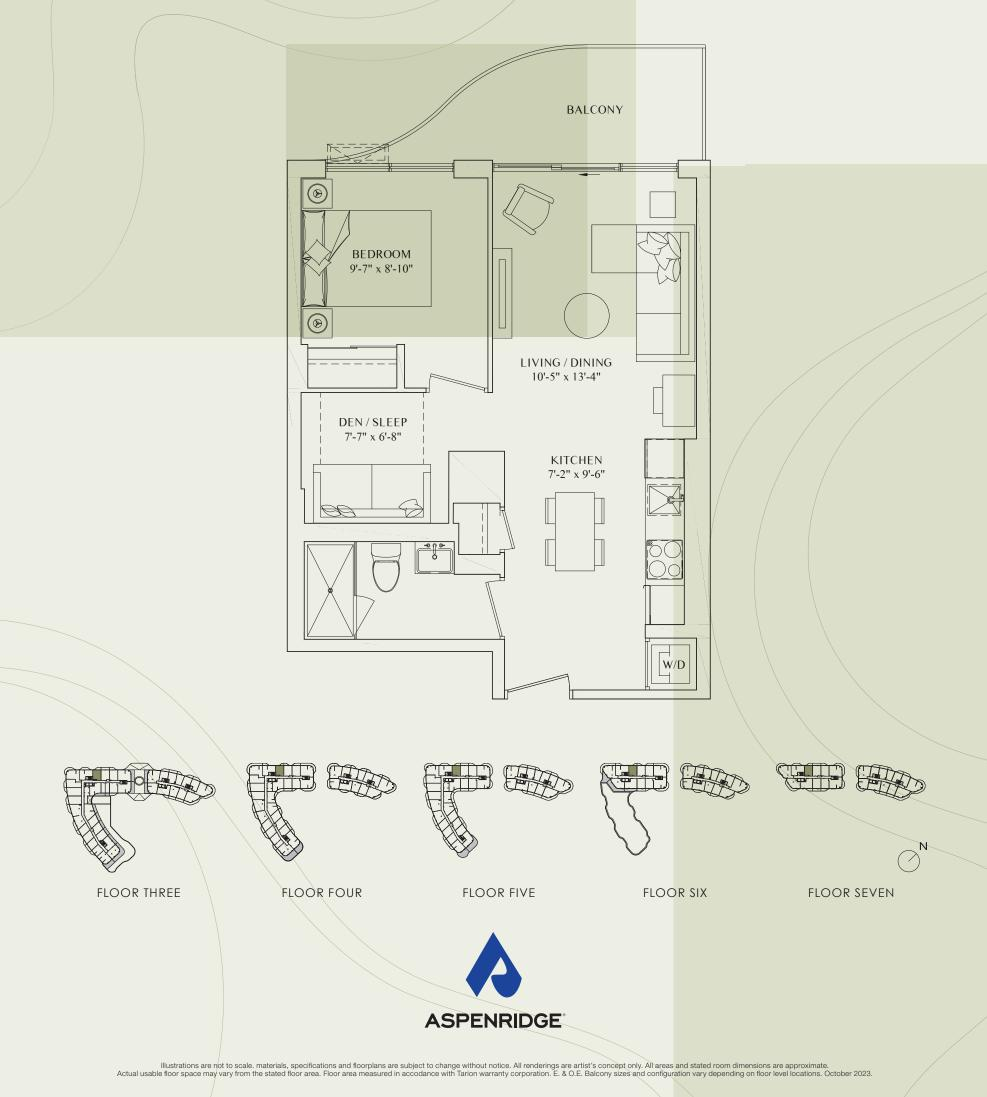
SUITE: 545 SQ.FT. | BALCONY: 101-122 SQ.FT. 1 BEDROOM + DEN, 1 BATHROOM SOUTHEAST FACING



1F-D

LIK

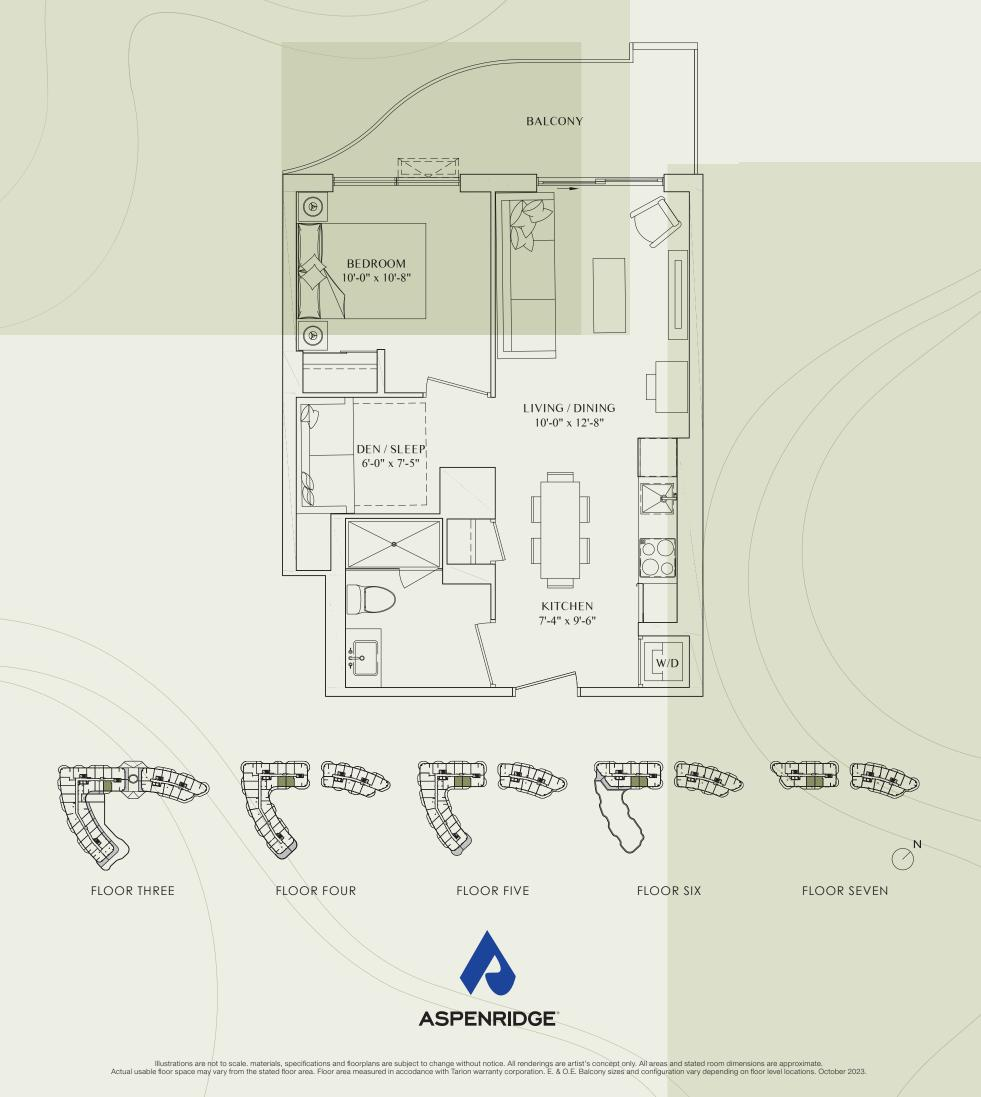
SUITE: 553 SQ.FT. | BALCONY: 45-78 SQ.FT. 1 BEDROOM + DEN, 1 BATHROOM NORTHWEST FACING



1G-D(BF)

LIK

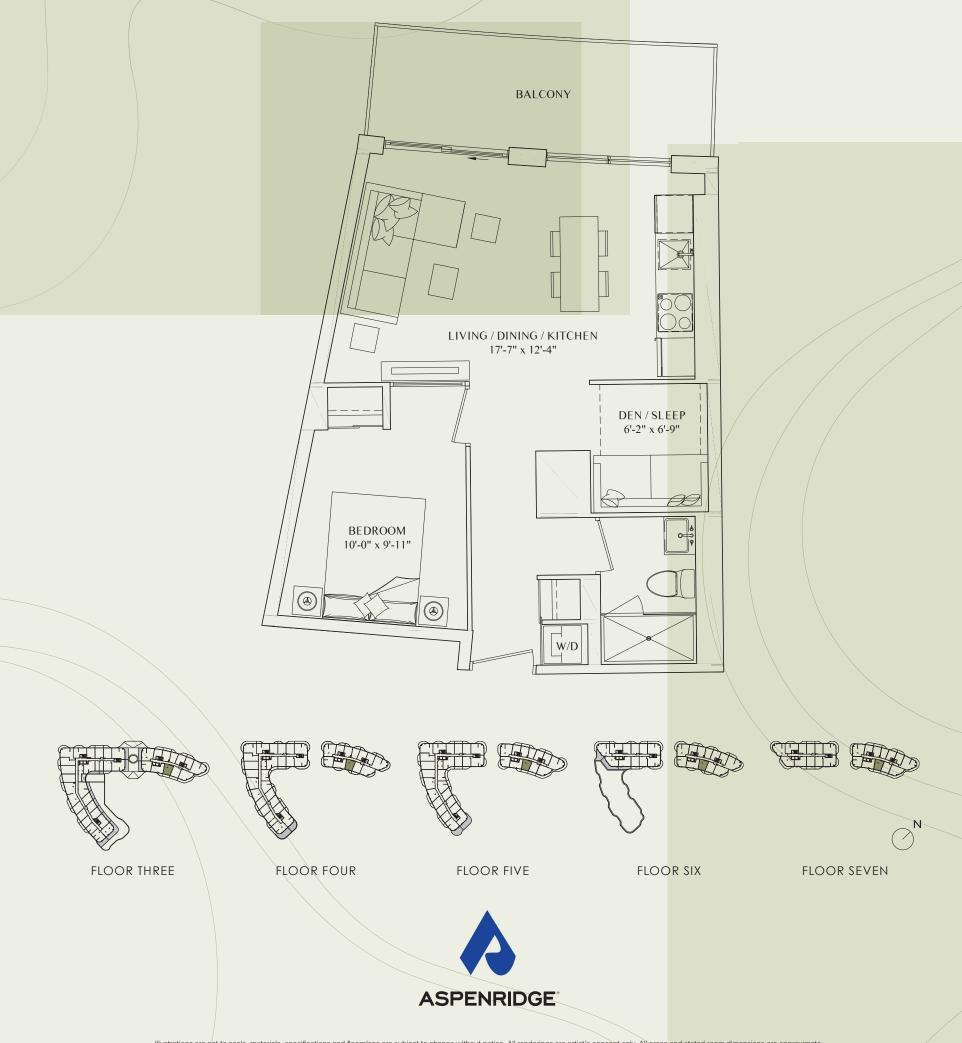
SUITE: 549-561 SQ.FT. | BALCONY: 45-123 SQ.FT. 1 BEDROOM + DEN, 1 BATHROOM SOUTHEAST FACING





LIX

SUITE: 558 SQ.FT. | BALCONY: 43-105 SQ.FT. 1 BEDROOM + DEN, 1 BATHROOM SOUTHEAST FACING



1K-D

LIK

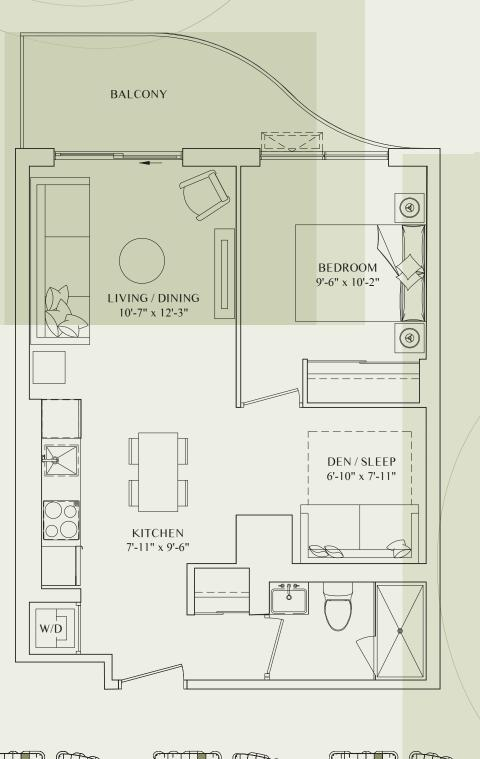
SUITE: 559 SQ.FT. | BALCONY: 58-123 SQ.FT. 1 BEDROOM + DEN, 1 BATHROOM NORTHWEST FACING



1L-D

LIK

SUITE: 569 SQ.FT. | BALCONY: 80-103 SQ.FT. 1 BEDROOM + DEN, 1 BATHROOM NORTHWEST FACING

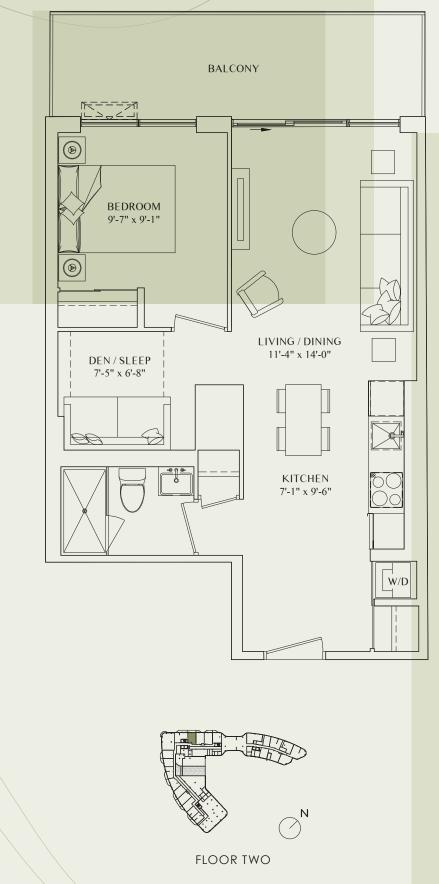




1M-D

LIK

SUITE: 587 SQ.FT. | BALCONY: 124 SQ.FT. 1 BEDROOM + DEN, 1 BATHROOM NORTHWEST FACING

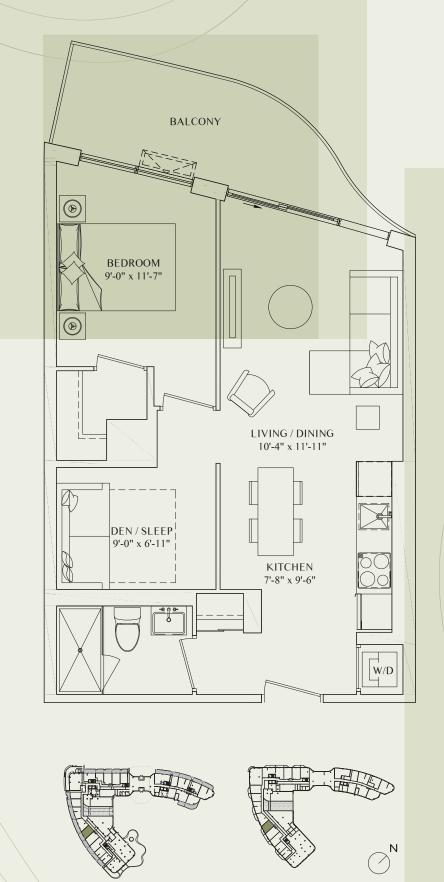




SUITE: 589 SQ.FT. | BALCONY: 95 SQ.FT. | TERRACE: 188 SQ.FT. 1 BEDROOM + DEN, 1 BATHROOM SOUTH FACING

1N-D

LIK





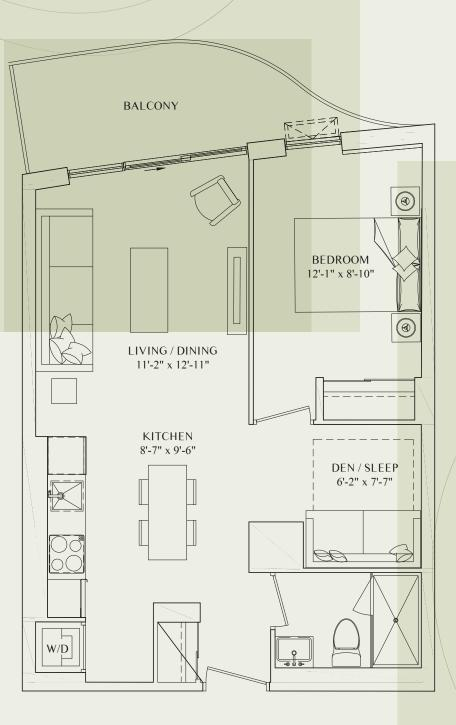
FLOOR TWO

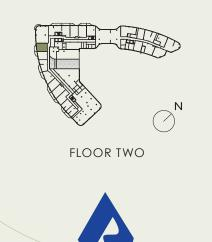




LIK

SUITE: 607 SQ.FT. | BALCONY: 85 SQ.FT. 1 BEDROOM + DEN, 1 BATHROOM SOUTHWEST FACING





Illustrations are not to scale. materials, specifications and floorplans are subject to change without notice. All renderings are artist's concept only. All areas and stated room dimensions are approximate. Actual usable floor space may vary from the stated floor area. Floor area measured in accodance with Tarion warranty corporation. E. & O.E. Balcony sizes and configuration vary depending on floor level locations. October 2023.

ASPENRIDGE



SUITE: 624 SQ.FT. | BALCONY: 70-111 SQ.FT. 1 BEDROOM + DEN, 2 BATHROOMS SOUTHEAST FACING



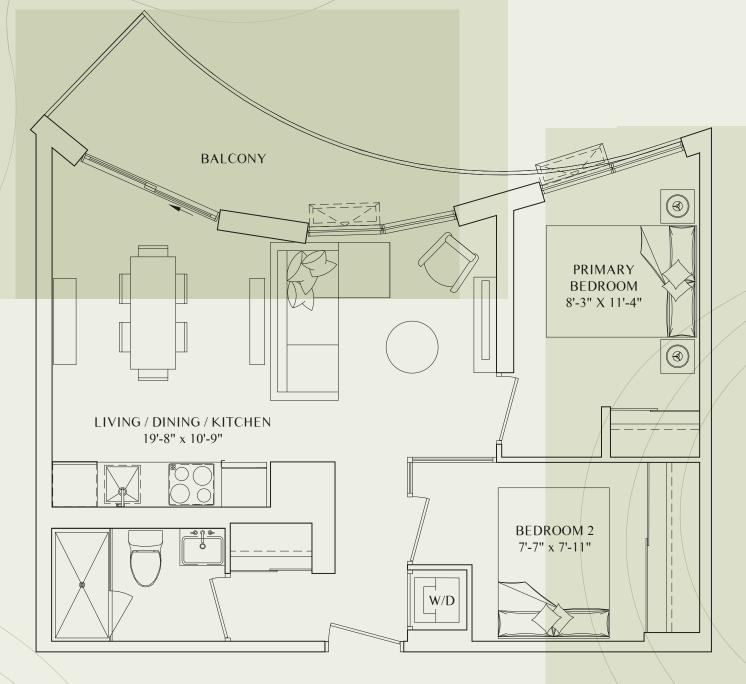


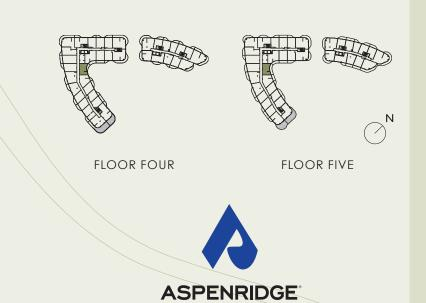


2A



SUITE: 601 SQ.FT. | BALCONY: 83-164 SQ.FT. 2 BEDROOMS, 1 BATHROOM NORTHEAST FACING

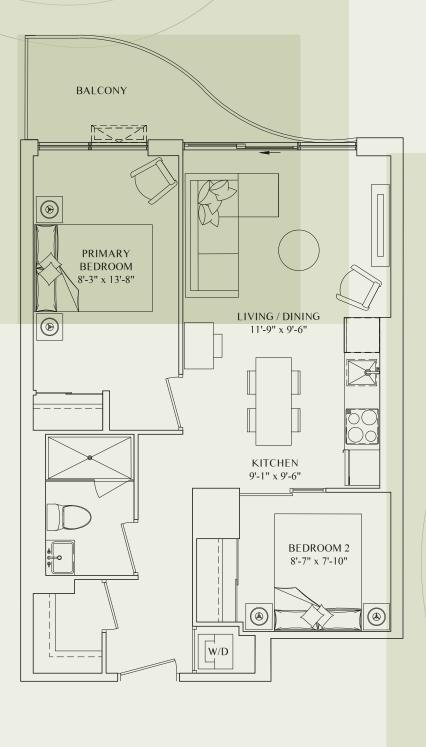


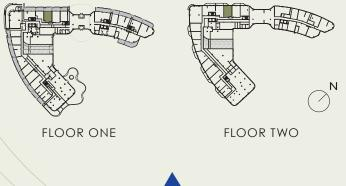


2B



SUITE: 604-622 SQ.FT. | BALCONY: 58 SQ.FT. | TERRACE: 185 SQ.FT. 2 BEDROOMS, 1 BATHROOM NORTHWEST FACING





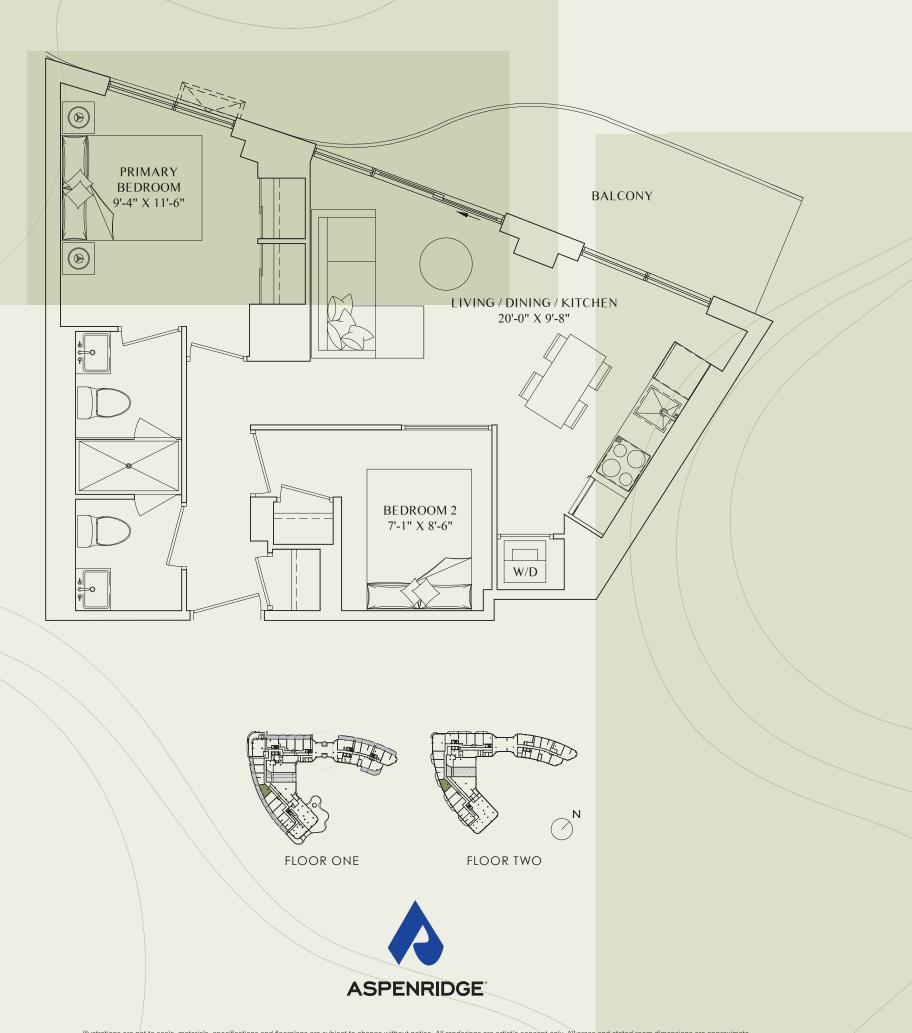
Illustrations are not to scale. materials, specifications and floorplans are subject to change without notice. All renderings are artist's concept only. All areas and stated room dimensions are approximate. Actual usable floor space may vary from the stated floor area. Floor area measured in accodance with Tarion warranty corporation. E. & O.E. Balcony sizes and configuration vary depending on floor level locations. October 2023.

ASPENRIDGE

2C



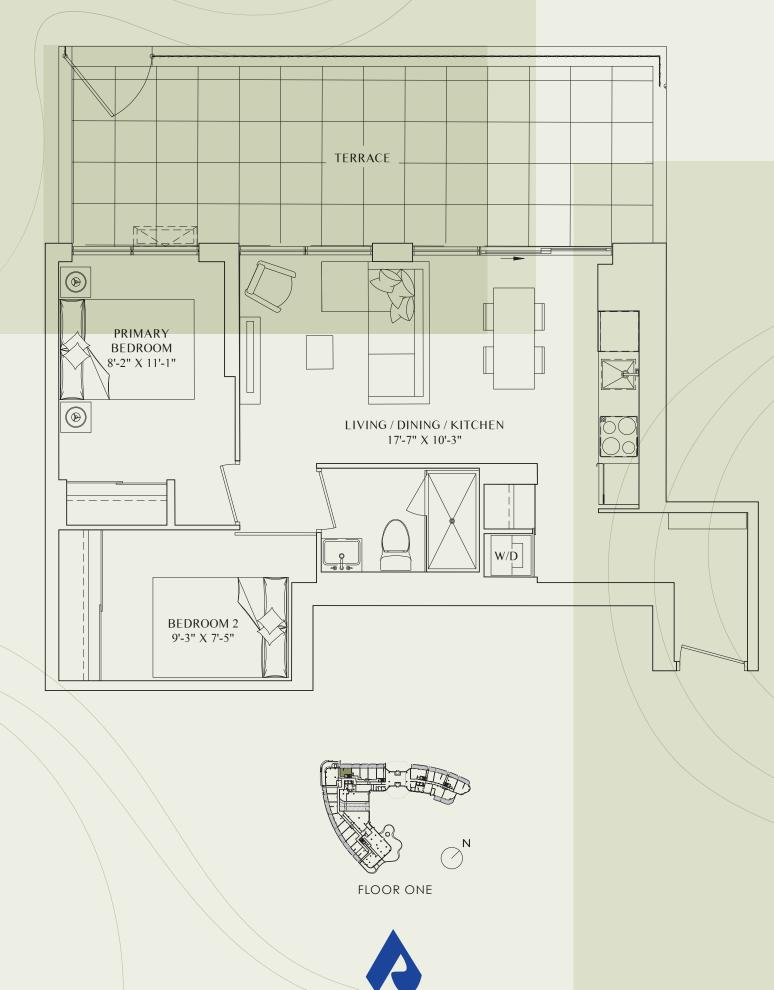
SUITE: 621-625 SQ.FT. | BALCONY: 102 SQ.FT. | TERRACE: 350 SQ.FT. 2 BEDROOMS, 2 BATHROOMS SOUTH FACING



2D



SUITE: 624 SQ.FT. | TERRACE: 273 SQ.FT. 2 BEDROOMS, 1 BATHROOM WEST FACING

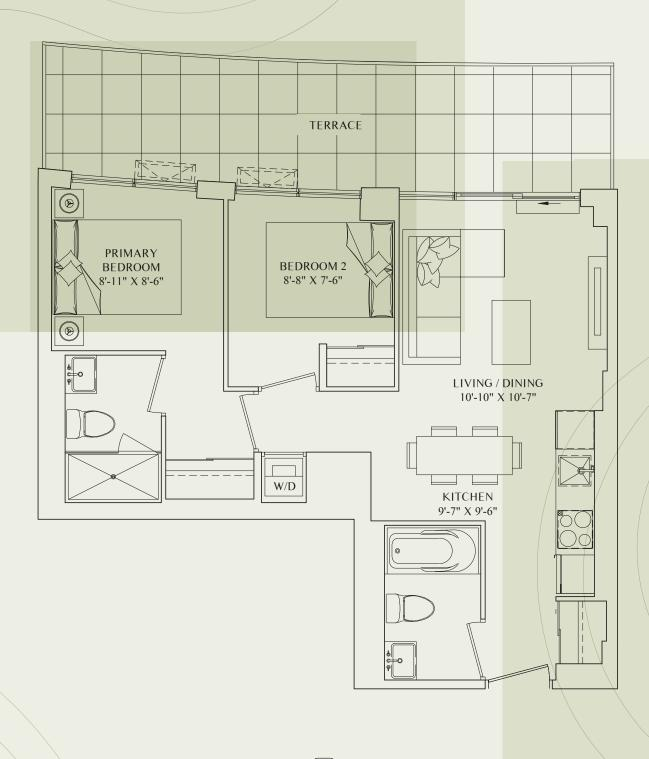


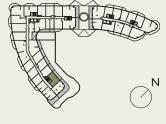
ASPENRIDGE

2E



SUITE: 628 SQ.FT. | BALCONY: 192 SQ.FT. 2 BEDROOMS, 2 BATHROOMS NORTH FACING





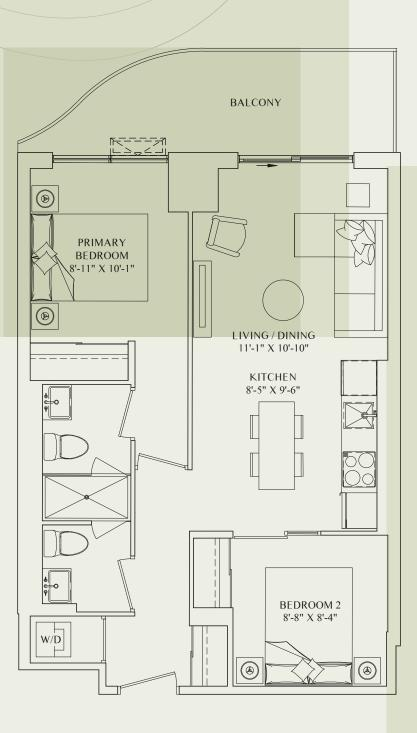
FLOOR THREE



2F



SUITE: 634 SQ.FT. | BALCONY: 104 SQ.FT. | TERRACE: 189 SQ.FT. 2 BEDROOMS, 2 BATHROOMS WEST FACING





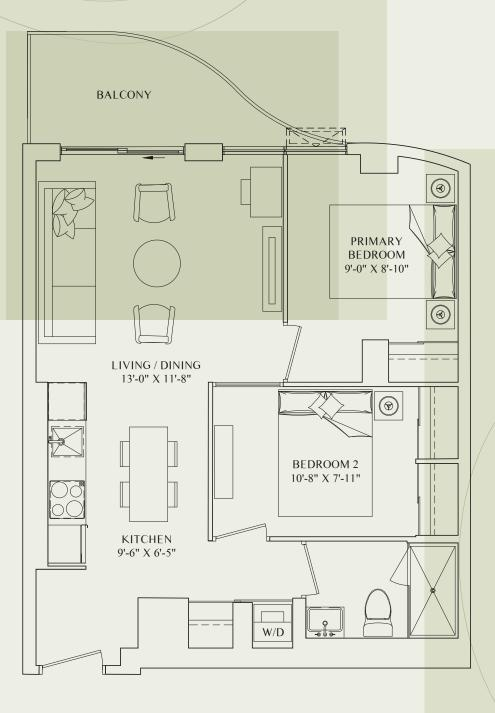
Illustrations are not to scale. materials, specifications and floorplans are subject to change without notice. All renderings are artist's concept only. All areas and stated room dimensions are approximate. Actual usable floor space may vary from the stated floor area. Floor area measured in accodance with Tarion warranty corporation. E. & O.E. Balcony sizes and configuration vary depending on floor level locations. October 2023.

ASPENRIDGE

2J

LIK

SUITE: 636 SQ.FT. | BALCONY: 64 SQ.FT. 2 BEDROOMS, 1 BATHROOM NORTHWEST FACING

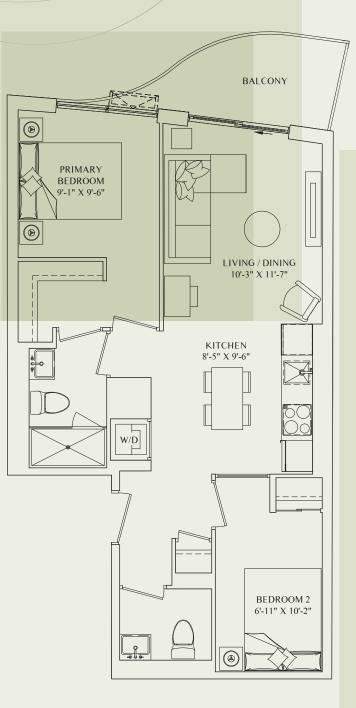


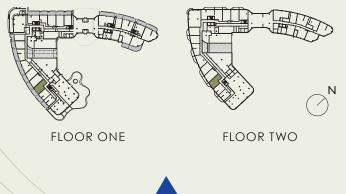






SUITE: 657 SQ.FT. | BALCONY: 61 SQ.FT. | TERRACE: 184 SQ.FT. 2 BEDROOMS, 2 BATHROOMS SOUTH FACING







2L

LIK

SUITE: 657 SQ.FT. | BALCONY/TERRACE: 136-234 SQ.FT. 2 BEDROOMS, 1 BATHROOM SOUTH FACING



FLOOR THREE

FLOOR FOUR

FLOOR FIVE

FLOOR SIX

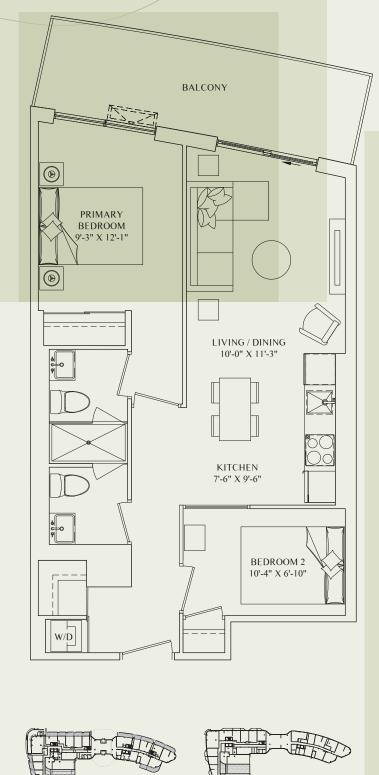
FLOOR SEVEN



2M



SUITE: 661 SQ.FT. | BALCONY: 122 SQ.FT. | TERRACE: 186 SQ.FT. 2 BEDROOMS, 2 BATHROOMS SOUTH FACING



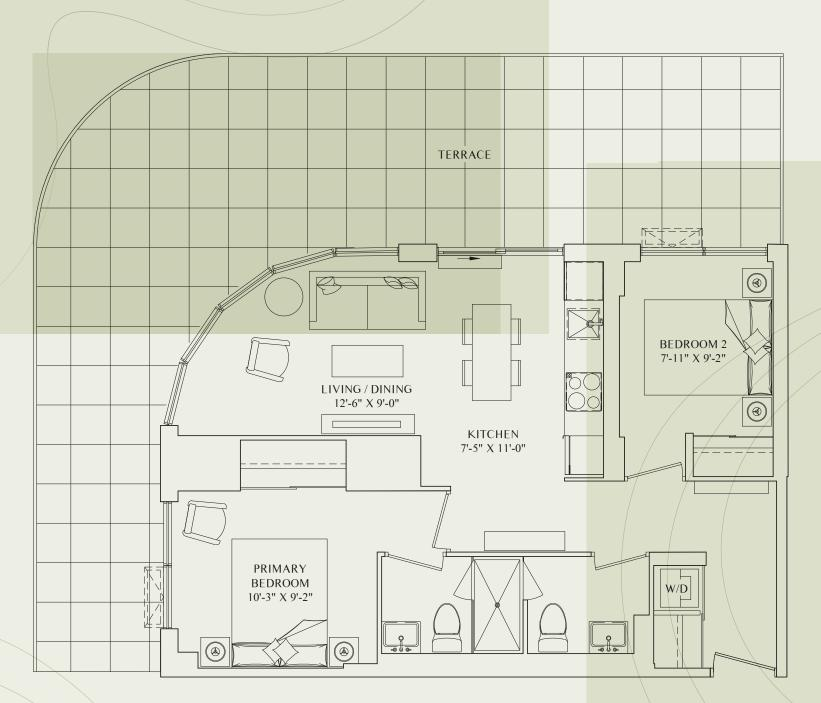


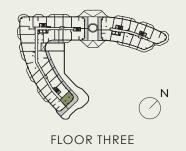


2N



SUITE: 681 SQ.FT. | BALCONY: 521 SQ.FT. 2 BEDROOMS, 2 BATHROOMS NORTH FACING



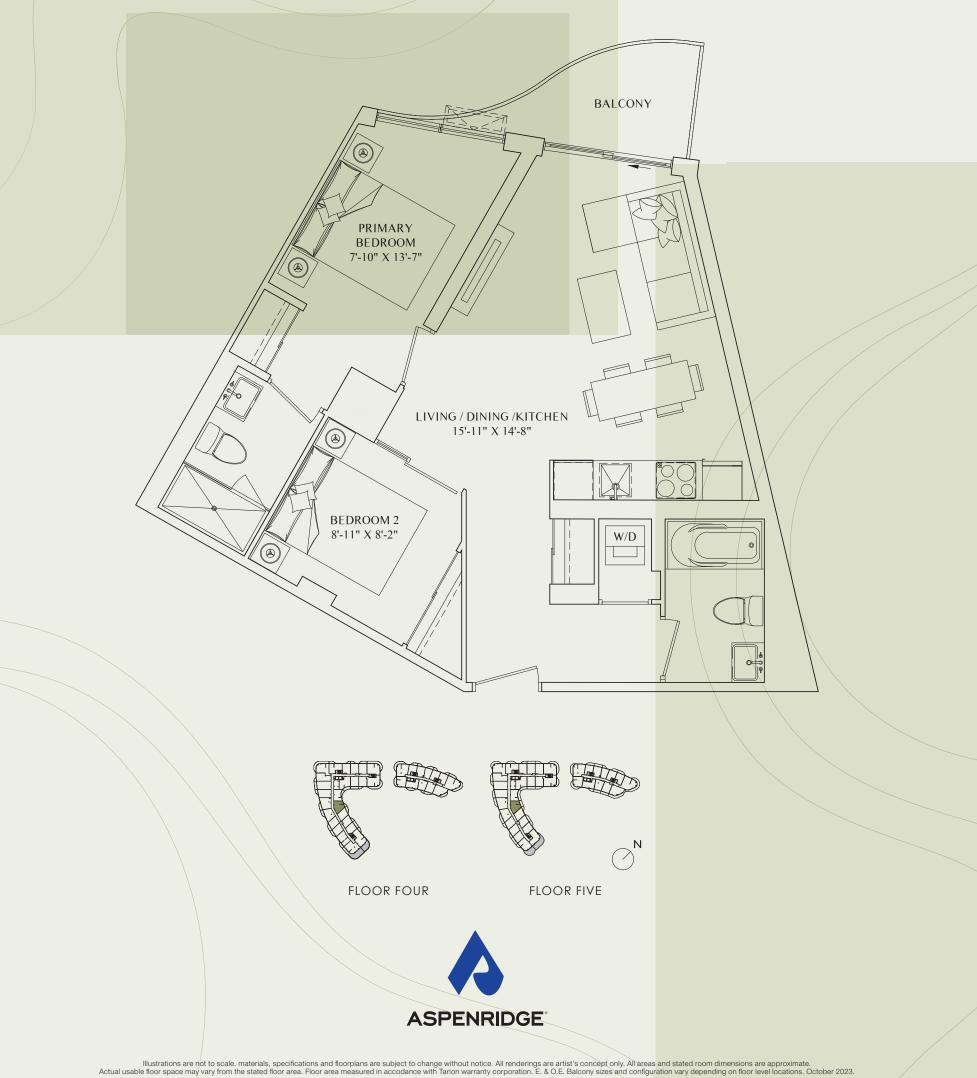




2P

LIK

SUITE: 685 SQ.FT. | BALCONY: 45-97 SQ.FT. 2 BEDROOMS, 2 BATHROOMS NORTH FACING

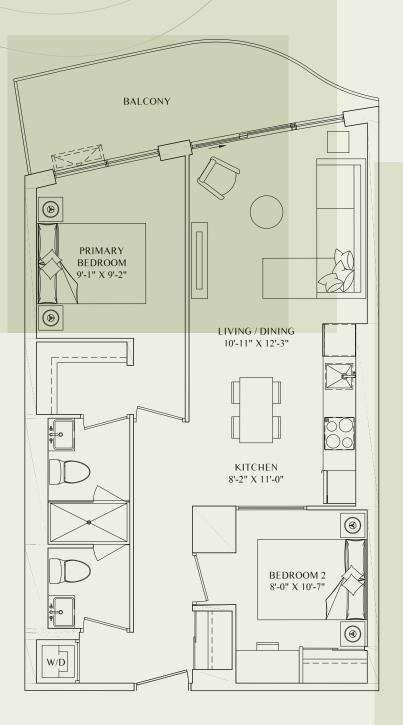


LIK 2Q SUITE: 689 SQ.FT. | BALCONY: 102-139 SQ.FT. 2 BEDROOMS, 2 BATHROOMS SOUTHWEST FACING BALCONY N-----Ø PRIMARY BEDROOM 9'-10" X 9'-10" (\mathfrak{D}) LIVING / DINING / KITCHEN 20'-5" X 10'-6" Ø BEDROOM 2 9'-9" X 8'-4" W/D Ν FLOOR THREE FLOOR FOUR FLOOR FIVE ASPENRIDGE

2**T**

LIK

SUITE: 706 SQ.FT. | BALCONY: 66-104 SQ.FT. 2 BEDROOMS, 2 BATHROOMS SOUTHWEST FACING





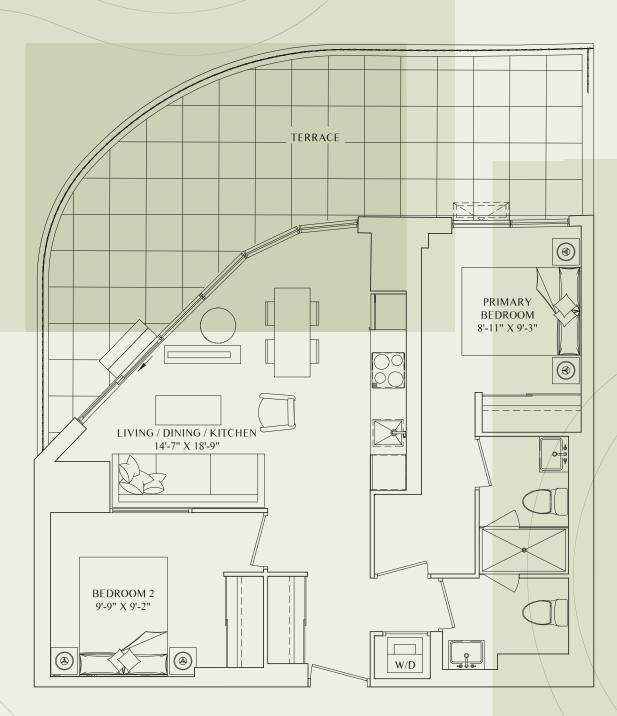
Illustrations are not to scale. materials, specifications and floorplans are subject to change without notice. All renderings are artist's concept only. All areas and stated room dimensions are approximate. Actual usable floor space may vary from the stated floor area. Floor area measured in accodance with Tarion warranty corporation. E. & O.E. Balcony sizes and configuration vary depending on floor level locations. October 2023.

ASPENRIDGE

2U



SUITE: 709 SQ.FT. | BALCONY: 327 SQ.FT. 2 BEDROOMS, 2 BATHROOMS SOUTHEAST FACING



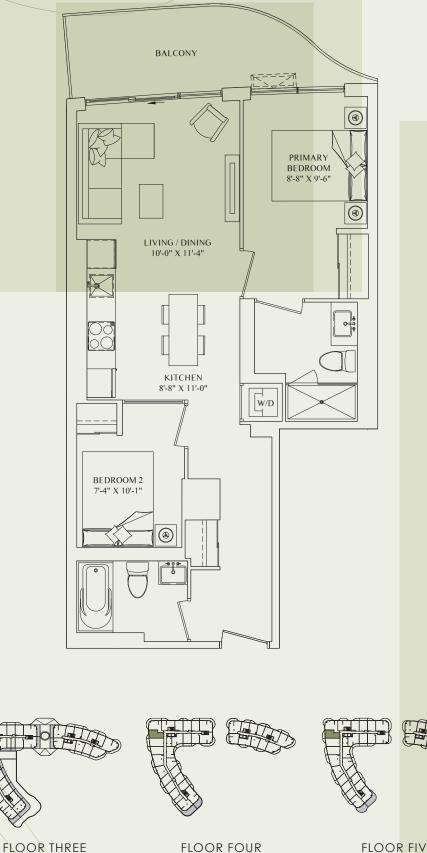




2V(BF)

SUITE: 709 SQ.FT. | BALCONY: 42-99 SQ.FT. 2 BEDROOMS, 2 BATHROOMS SOUTHWEST FACING

LIK



FLOOR FIVE

Ν $\left(\right)$





LIK

SUITE: 710 SQ.FT. | BALCONY: 228 SQ.FT. | TERRACE: 475 SQ.FT. 2 BEDROOMS, 2 BATHROOMS NORTHWEST FACING





2X

LIK

SUITE: 711 SQ.FT. | BALCONY: 167 SQ.FT. 2 BEDROOMS, 2 BATHROOMS SOUTHWEST FACING



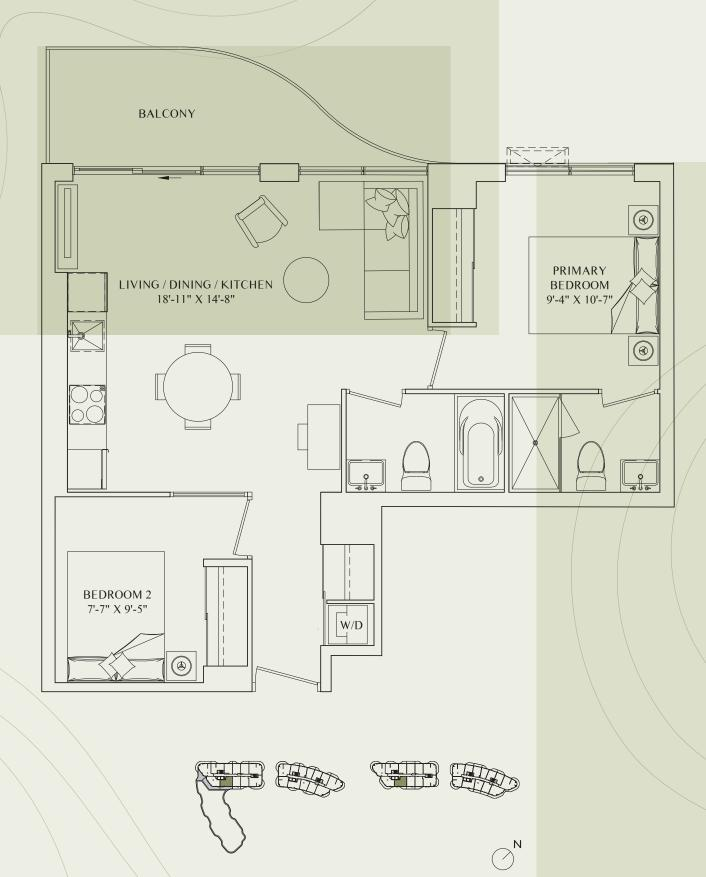




2Y



SUITE: 711 SQ.FT. | BALCONY: 81 SQ.FT. | TERRACE: 213 SQ.FT. 2 BEDROOMS, 2 BATHROOMS SOUTHEAST FACING



Illustrations are not to scale. materials, specifications and floorplans are subject to change without notice. All renderings are artist's concept only. All areas and stated room dimensions are approximate. Actual usable floor space may vary from the stated floor area. Floor area measured in accodance with Tarion warranty corporation. E. & O.E. Balcony sizes and configuration vary depending on floor level locations. October 2023.

ASPENRIDGE

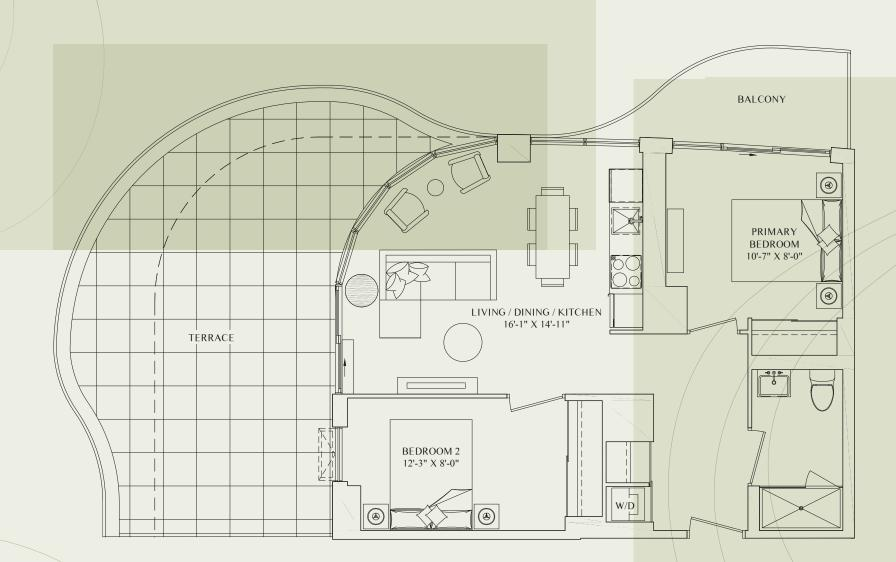
FLOOR SEVEN

FLOOR SIX



LIK

SUITE: 713 SQ.FT. | BALCONY: 67 SQ.FT. | TERRACE: 409 SQ.FT. 2 BEDROOMS, 1 BATHROOM SOUTHWEST FACING



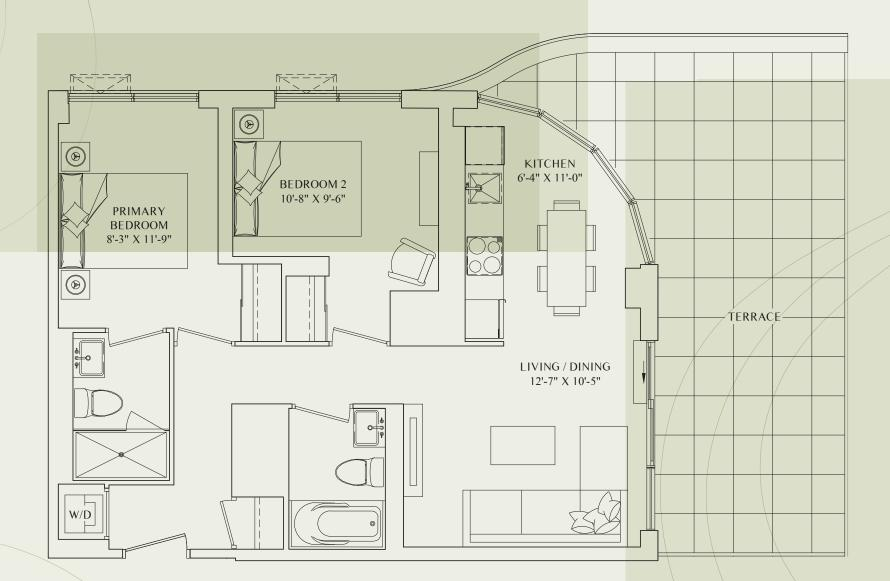


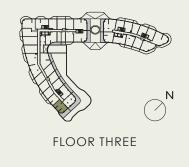


2AB



SUITE: 725 SQ.FT. | TERRACE: 308 SQ.FT. 2 BEDROOMS, 2 BATHROOMS SOUTHWEST FACING



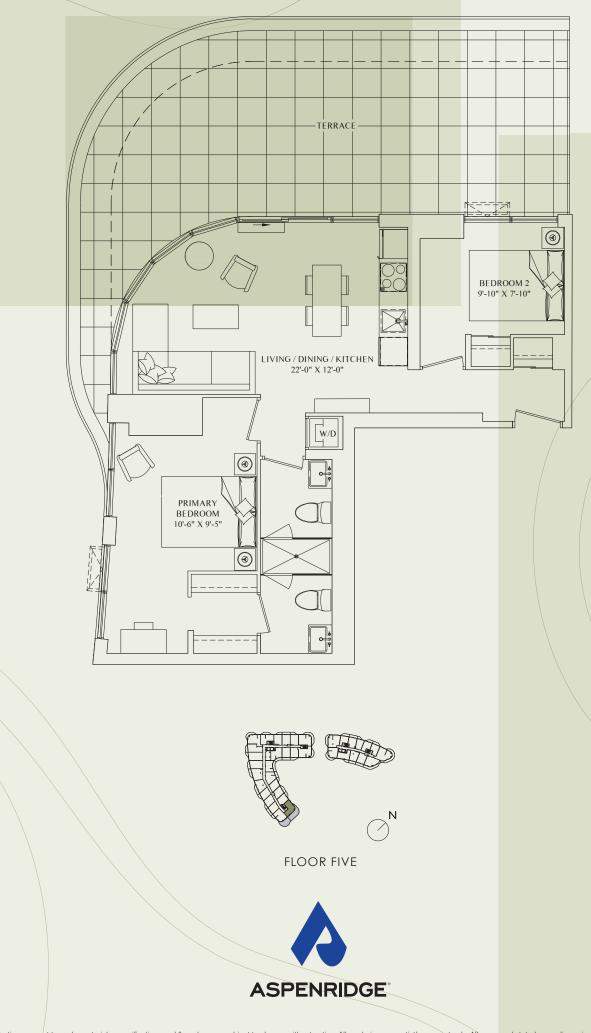




2AC



SUITE: 731 SQ.FT. | TERRACE: 508 SQ.FT. 2 BEDROOMS, 2 BATHROOMS NORTH FACING

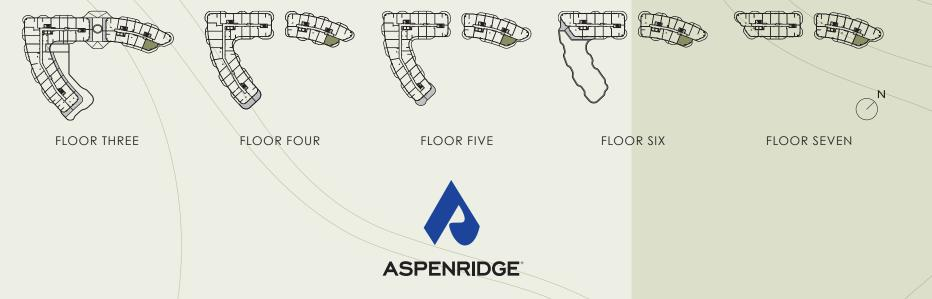


2AE(BF)

LIK

SUITE: 737 SQ.FT. | BALCONY: 123 SQ.FT. | TERRACE: 273 SQ.FT. 2 BEDROOMS, 2 BATHROOMS SOUTHEAST FACING

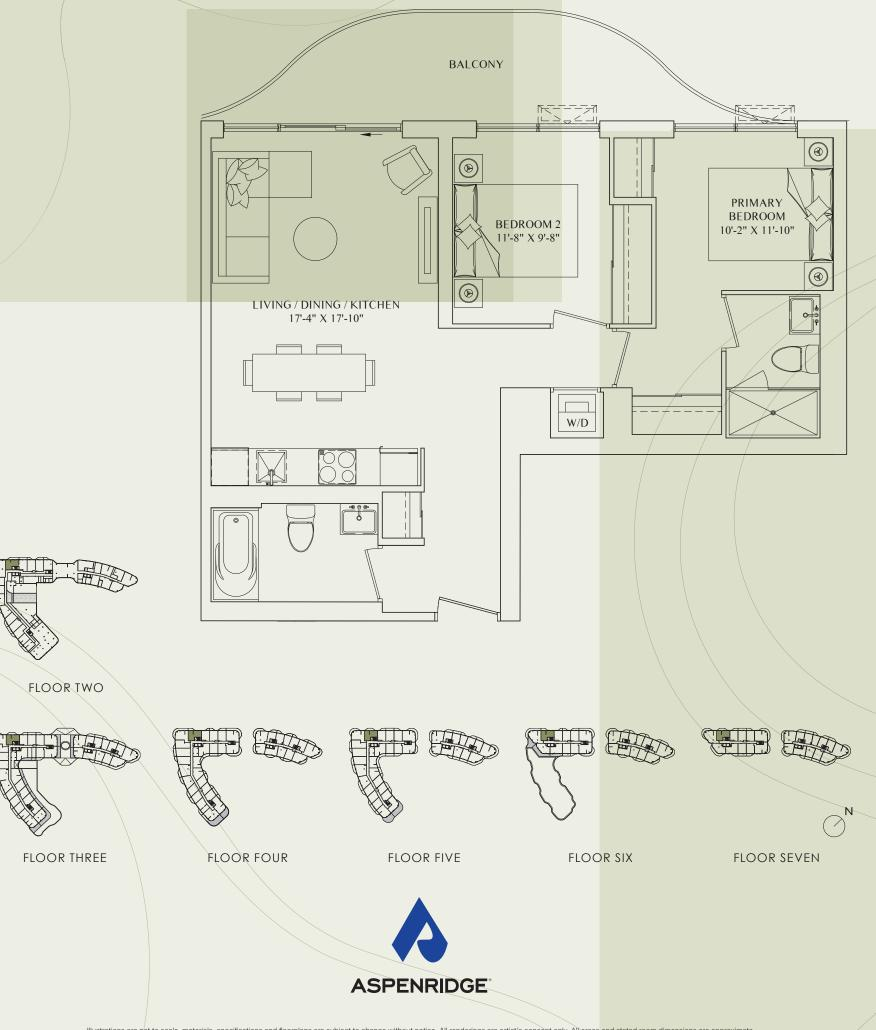




SUITE: 739-759 SQ.FT. | BALCONY: 80-157 SQ.FT. 2 BEDROOMS, 2 BATHROOMS NORTHWEST FACING

2AF

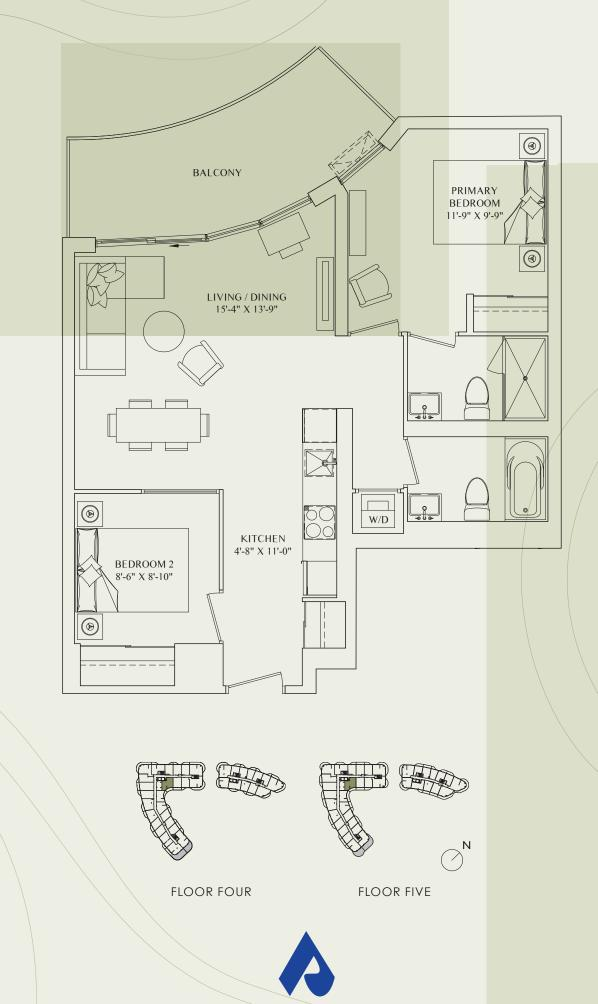




2AH

LIX

SUITE: 757 SQ.FT. | BALCONY: 111-122 SQ.FT. 2 BEDROOMS, 2 BATHROOMS EAST FACING



Illustrations are not to scale. materials, specifications and floorplans are subject to change without notice. All renderings are artist's concept only. All areas and stated room dimensions are approximate. Actual usable floor space may vary from the stated floor area. Floor area measured in accodance with Tarion warranty corporation. E. & O.E. Balcony sizes and configuration vary depending on floor level locations. October 2023.

ASPENRIDGE



LIX

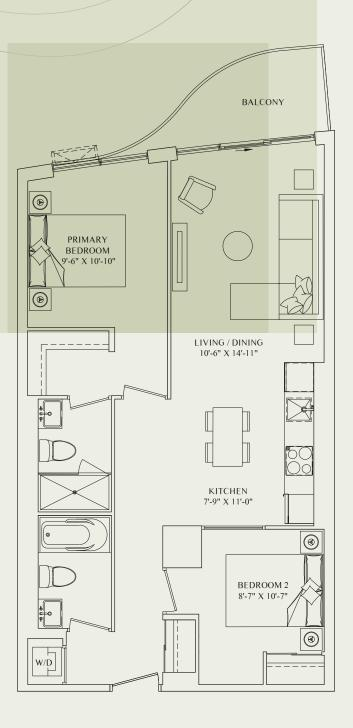
SUITE: 771 SQ.FT. | BALCONY: 82 SQ.FT. 2 BEDROOMS, 2 BATHROOMS SOUTH FACING



2AK

LIY

SUITE: 776 SQ.FT. | BALCONY: 57-126 SQ.FT. 2 BEDROOMS, 2 BATHROOMS SOUTHWEST FACING





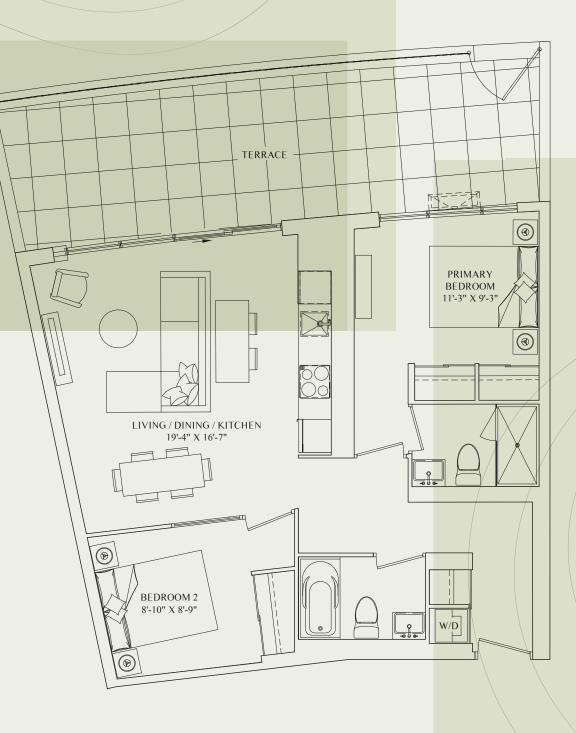
Illustrations are not to scale. materials, specifications and floorplans are subject to change without notice. All renderings are artist's concept only. All areas and stated room dimensions are approximate. Actual usable floor space may vary from the stated floor area. Floor area measured in accodance with Tarion warranty corporation. E. & O.E. Balcony sizes and configuration vary depending on floor level locations. October 2023.

ASPENRIDGE

2AL



SUITE: 793 SQ.FT. | TERRACE: 308 SQ.FT. 2 BEDROOMS, 2 BATHROOMS NORTH FACING





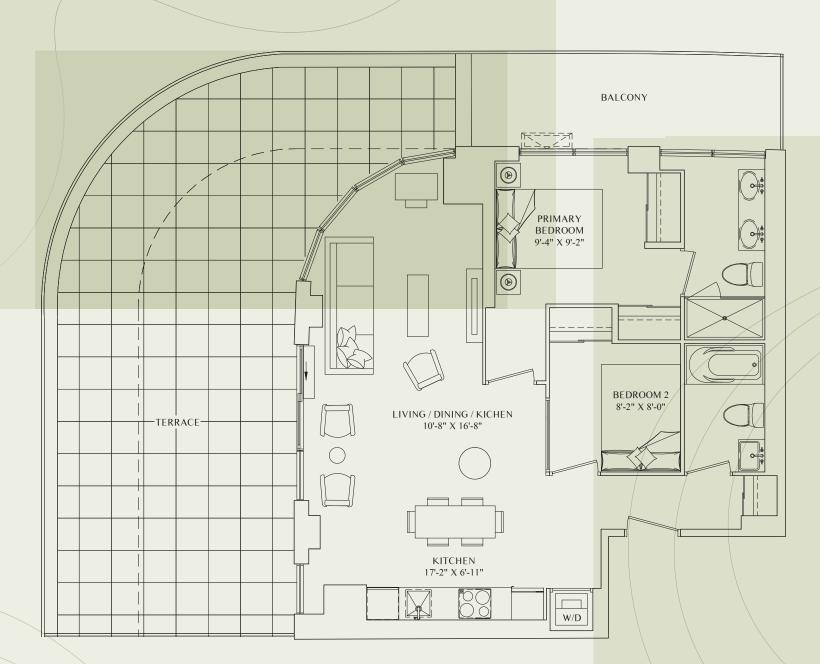
FLOOR ONE

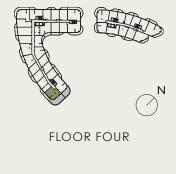


2AN



SUITE: 822 SQ.FT. | BALCONY: 113 SQ.FT. | TERRACE: 590 SQ.FT. 2 BEDROOMS, 2 BATHROOMS SOUTH FACING



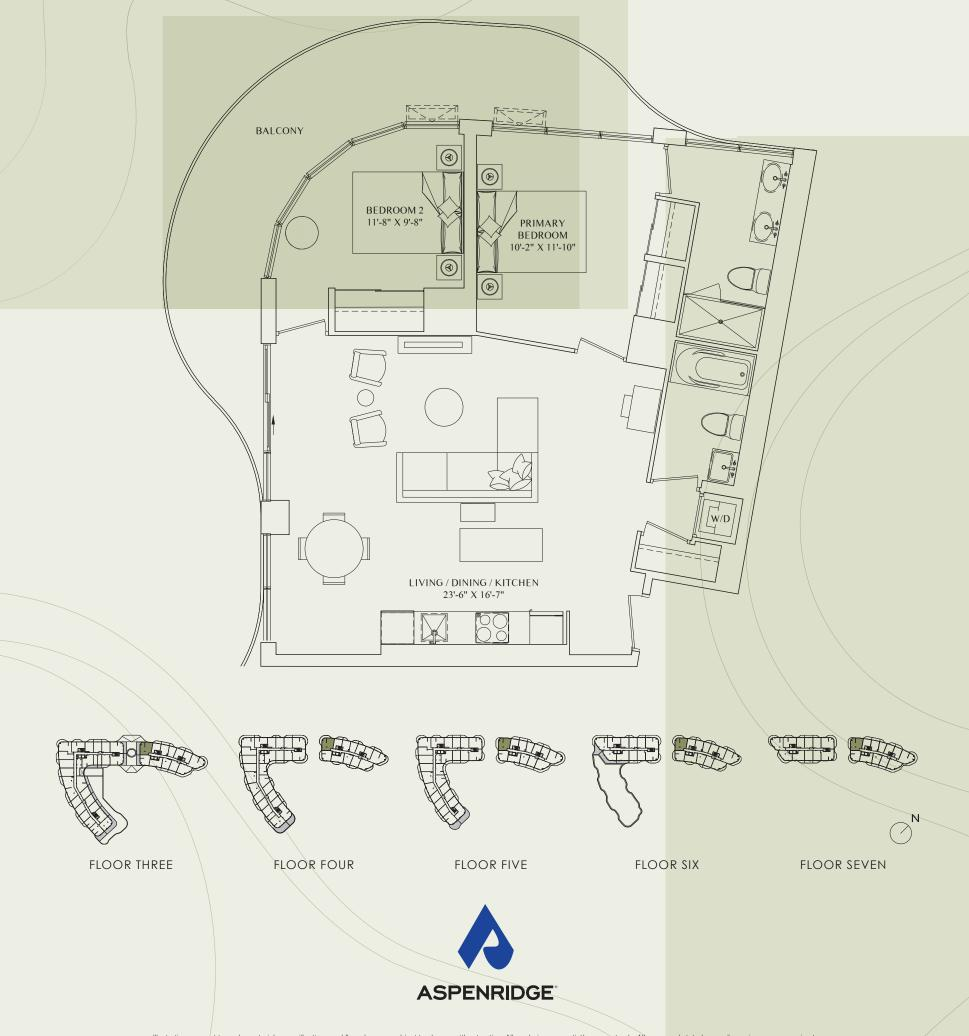




2AR

LIY

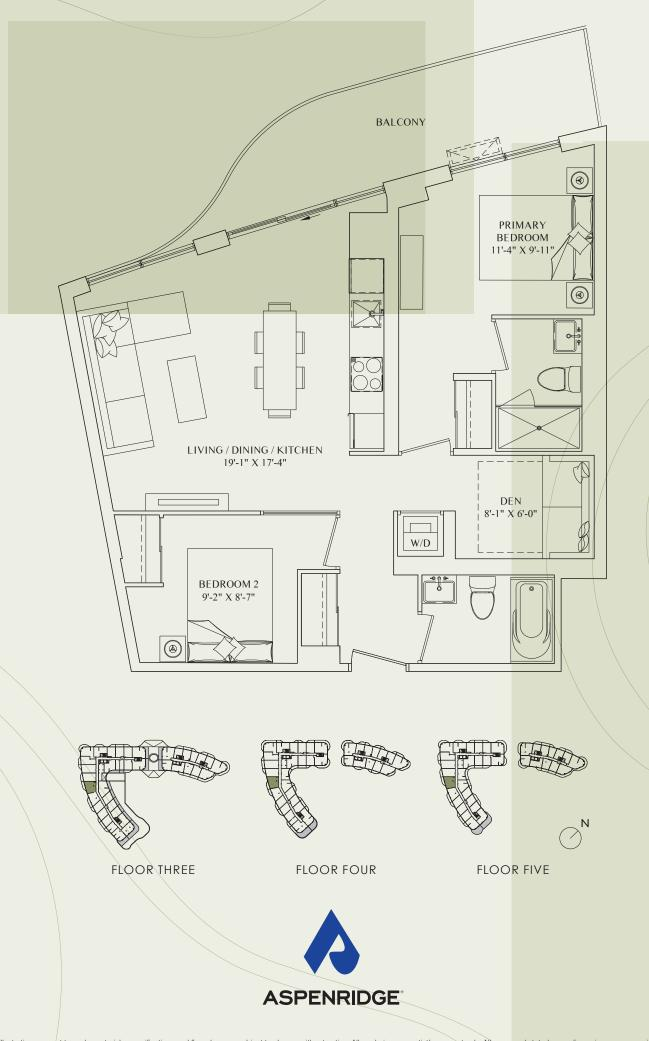
SUITE: 932 SQ.FT. | BALCONY/TERRACE: 165-281 SQ.FT. 2 BEDROOMS, 2 BATHROOMS NORTHWEST FACING



2A-D

LIK

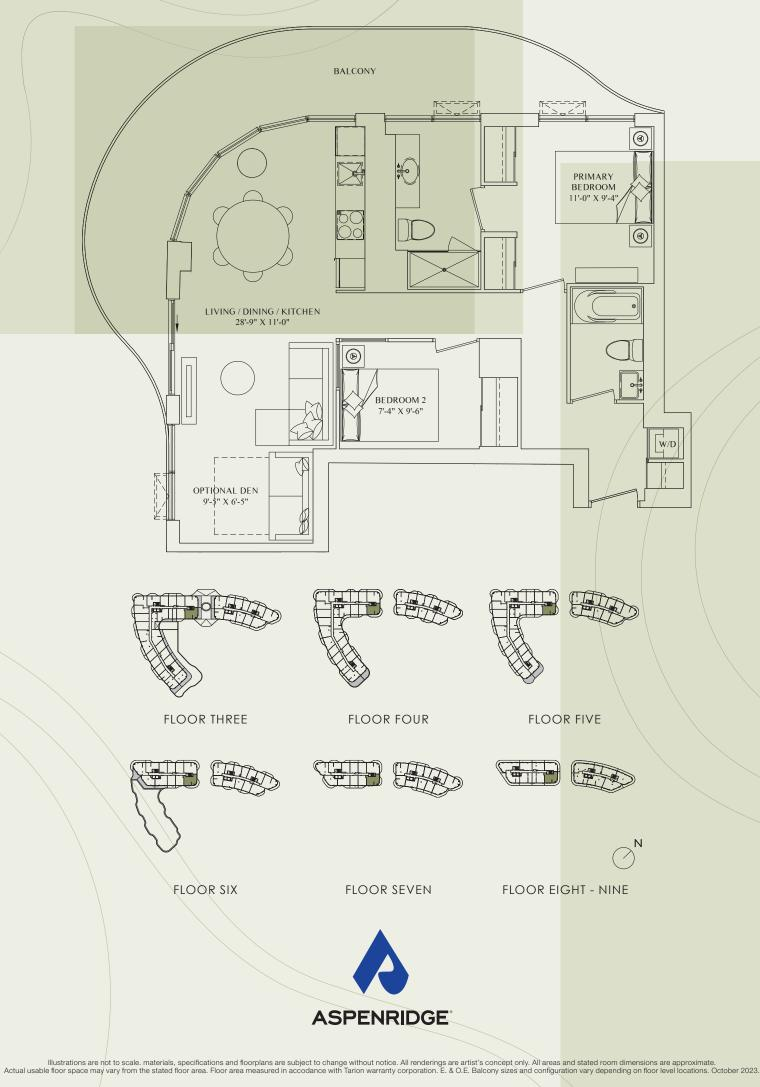
SUITE: 785 SQ.FT. | BALCONY: 103-128 SQ.FT. 2 BEDROOMS + DEN, 2 BATHROOMS SOUTHWEST FACING



2B-D

LIK

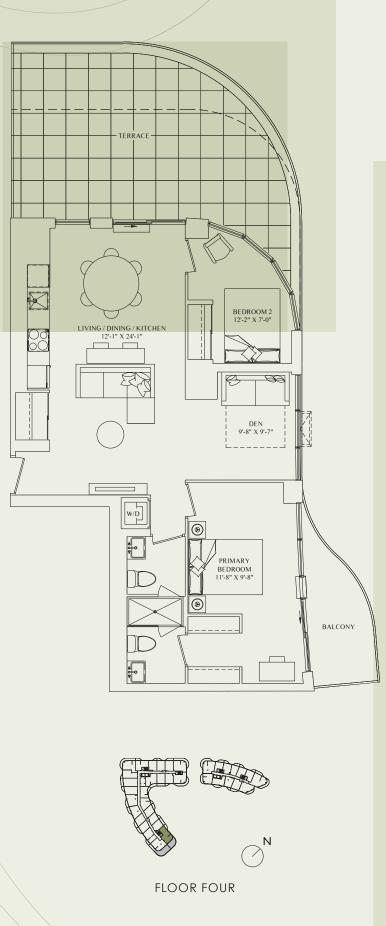
SUITE: 866 SQ.FT. | BALCONY/TERRACE: 121-376 SQ.FT. 2 BEDROOMS + DEN, 2 BATHROOMS SOUTHEAST FACING



2C-D

SUITE: 916 SQ.FT. | BALCONY: 68 SQ.FT. | TERRACE: 368 SQ.FT. 2 BEDROOMS + DEN, 2 BATHROOMS NORTH FACING

LIK



Illustrations are not to scale. materials, specifications and floorplans are subject to change without notice. All renderings are artist's concept only. All areas and stated room dimensions are approximate. Actual usable floor space may vary from the stated floor area. Floor area measured in accodance with Tarion warranty corporation. E. & O.E. Balcony sizes and configuration vary depending on floor level locations. October 2023.

ASPENRIDGE

2D-D

LIK

SUITE: 944 SQ.FT. | TERRACE: 371 SQ.FT. 2 BEDROOMS + DEN, 2 BATHROOMS NORTHWEST FACING





FLOOR ONE



3A

LIY

SUITE: 870 SQ.FT. | BALCONY: 169-311 SQ.FT. 3 BEDROOMS, 2 BATHROOMS WEST FACING



3C

LIK

SUITE: 890 SQ.FT. | TERRACE: 152 SQ.FT. 3 BEDROOMS, 2 BATHROOMS NORTHWEST FACING



ASPENRIDGE

3E(BF)

LIK

SUITE: 920 SQ.FT. | BALCONY/TERRACE: 253-300 SQ.FT. 3 BEDROOMS, 2 BATHROOMS NORTHWEST FACING



3H



SUITE: 952 SQ.FT. | BALCONY/TERRACE: 213-344 SQ.FT. 3 BEDROOMS, 2 BATHROOMS WEST FACING







SUITE: 1070 SQ.FT. | BALCONY/TERRACE: 327-351 SQ.FT. 3 BEDROOMS, 2 BATHROOMS NORTH FACING

